

Division of Medical Services



P.O. Box 1437, Slot S-401 · Little Rock, AR 72203-1437 501-682-8292 · Fax: 501-682-1197 · TDD: 501-682-6789

August 27, 2012

The Honorable Mary Anne Salmon, Co-Chairman The Honorable Tommy Lee Baker, Co-Chairman Arkansas Legislative Council State Capitol Building, Room 315 Little Rock, AR 72201

Dear Senator Salmon and Representative Baker:

Submitted herewith is the Medicaid Report for the 4th quarter of SFY 2012 as required by A.C.A. Section 20-77-111. This report presents Medicaid data for the quarter April 1, 2012, through June 30, 2012.

If you have any questions regarding utilization and expenditure data, please contact Sharon Jordan, Chief Program Administrator, at 682-8489.

Sincerely,

Andrew Allison, PhD

Director

AA/TC

Attachment

CC:

Keith Gober, Bureau of Legislative Research Phil Price, Bureau of Legislative Research Nell Smith, Bureau of Legislative Research Michael Feehan, Bureau of Legislative Research

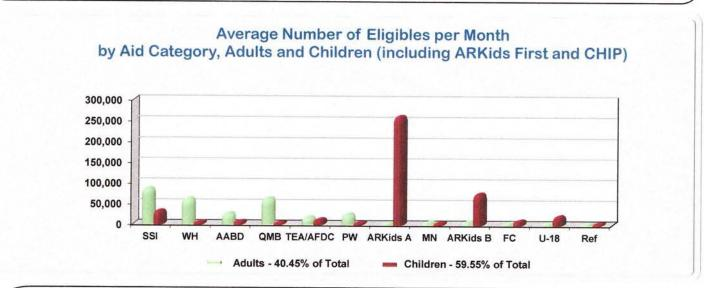
Joyce Dees, Office of the Governor

MEDICAID QUARTERLY REPORT MEDICAID ELIGIBLES AND RECIPIENTS FOURTH QUARTER - SFY 2012

Eligibles and Recipients by Month

SFY12			Recipients as	
	Eligibles	Recipients	% of Eligibles	
Apr	676,650	376,550	55.65%	
May	676,712	409,368	60.49%	
Jun	675,335	361,312	53.50%	

SFY11			Recipients as	
	Eligibles	Recipients	% of Eligibles	
Apr	668,943	368,447	55.08%	Ī
May	668,388	366,141	54.78%	
Jun	669,597	387,010	57.80%	
Jun	669,597	387,010	57.80%	_



Eligibles (Adults and Children) by Aid Category

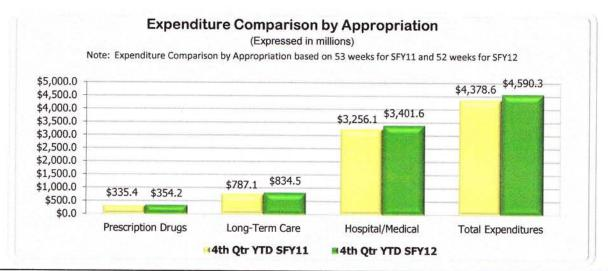
(Averag	e for	Anril	May	luna	20121
MVEIAY	e ioi	ADIII,	IVIAY,	Julie	20121

	(Average for April, May, Julie 2012)		
	Adults	Children	All
Supplemental Security Income	84,093	30,110	114,203
Women's Health Waiver	59,190	1,134	60,324
Aid to the Aged, Blind and Disabled	24,489	3,782	28,271
Qualified Medicare Beneficiary	60,842	21	60,863
C Transitional Employment Assistance	14,908	9,772	24,680
Pregnant Women	22,874	0	22,874
Low-Income Children	0	259,246	259,246
Medically Needy	2,611	208	2,820
ARKids First Waiver	4,291	72,569	76,860
Foster Care	259	6,993	7,252
Under Age 18	7	18,828	18,835
Refugee	3	1	4
Total Average Eligibles - 4th Qtr SFY 2012:	273,568	402,664	676,232
Total Average Eligibles - 4th Qtr SFY 2011:	271,695	398,243	669,938
Percentage of Increase from SFY 2011 to SFY 2012:	0.69%	1.11%	0.94%
	Women's Health Waiver Aid to the Aged, Blind and Disabled Qualified Medicare Beneficiary Transitional Employment Assistance Pregnant Women Low-Income Children Medically Needy ARKids First Waiver Foster Care Under Age 18 Refugee Total Average Eligibles - 4th Qtr SFY 2012: Total Average Eligibles - 4th Qtr SFY 2011:	Supplemental Security Income 84,093 Women's Health Waiver 59,190 Aid to the Aged, Blind and Disabled 24,489 Qualified Medicare Beneficiary 60,842 Transitional Employment Assistance 14,908 Pregnant Women 22,874 Low-Income Children 0 Medically Needy 2,611 ARKids First Waiver 4,291 Foster Care 259 Under Age 18 7 Refugee 3 Total Average Eligibles - 4th Qtr SFY 2012: 273,568 Total Average Eligibles - 4th Qtr SFY 2011: 271,695	Supplemental Security Income Adults Children Women's Health Waiver 59,190 1,134 Aid to the Aged, Blind and Disabled 24,489 3,782 Qualified Medicare Beneficiary 60,842 21 Transitional Employment Assistance 14,908 9,772 Pregnant Women 22,874 0 Low-Income Children 0 259,246 Medically Needy 2,611 208 ARKids First Waiver 4,291 72,569 Foster Care 259 6,993 Under Age 18 7 18,828 Refugee 3 1 Total Average Eligibles - 4th Qtr SFY 2012: 273,568 402,664 Total Average Eligibles - 4th Qtr SFY 2011: 271,695 398,243

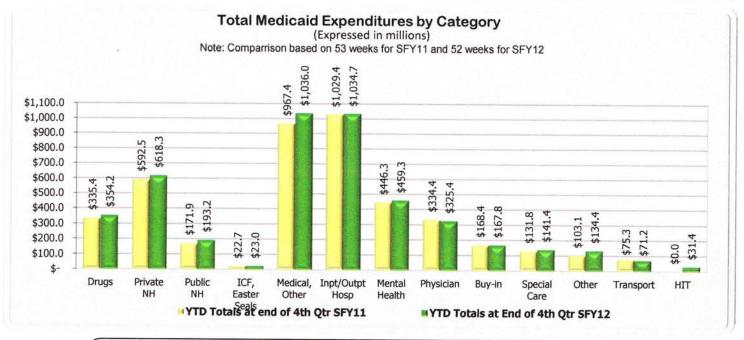
Explanation of Monthly Recipient Counts: Recipient counts include individuals who actually received services. Individuals for whom there was a managed care fee claim as part of the Primary Care Provider Program (Connect Care), but for whom there was no actual medical service, are not counted.

Sources: ACES Report IM-2414, OnDemand HMGR325J

MEDICAID QUARTERLY REPORT MEDICAID PROGRAM EXPENDITURE DATA - VENDOR PAYMENTS FOURTH QUARTER - SFY 2012



YTD Amounts	Hospital/ Medical	Drugs	Long Term Care	ARKids First	Medical Expansion	TOTAL
% of Budget Spent	99.50%	98.70%	99.90%	98.00%	91.00%	99.40%
Growth Over SFY11	4.10%	5.30%	6.00%	8.00%	24.10%	4.80%



Actual Trust Fund Usage SFY11: \$0

Actual Trust Fund Usage this Quarter: \$127,124,974

Actual Trust Fund Usage Year-to-Date SFY12: \$127,124,974

SFY12 Projected Trust Fund Usage per 7/1 Operating Budget: \$237,287,163

SFY12 Revised Projected Trust Fund Usage 12/30/11 Operating Budget: \$155,060,319

Source: DHS, DAS, Quarterly Payout Reports

MEDICAID POLICY CHANGES APRIL - JUNE 2012

Effective Date	Description of Policy Change
4-1-12	Advanced Practice Nurses are allowed to perform a psychiatric diagnostic assessment in the Rehabilitative Services for Persons with Mental Illness Program.
5-1-12	The Rehabilitative Services for Persons with Mental Illness (RSPMI) manual was updated to include new procedure codes and modifiers for telemedicine. It also included services that may be provided via telemedicine for beneficiaries under the age of 21 and to include the minimum acceptable standards that providers must meet in order to be reimbursed by Arkansas Medicaid for providing services via telemedicine in the RSPMI program.
5-11-12	The Division of Medical Services has implemented use of the 2012 national Healthcare Common Procedure Coding System (HCPCS) and Current Procedure Terminology (CPT) procedure codes. All procedure codes deleted from the 2011 HCPCS and CPT procedure books are non-payable.

MEDICAID ELIGIBILITY CHANGES APRIL - JUNE 2012

Effective Date	Description of Eligibility Change
04-01-12	MS 12-07, Appendix F and Appendix R. Updated the federal poverty levels and the transfer of asset divisor.
04-13-12	MS 12-08, Administrative Hearing Procedures. Updated administrative hearing procedures found at MS 9300-9370.
05-03-12	MS 12-09, Appendix P-TEFRA Premium Schedule. Updated the 150% federal poverty level for TEFRA premiums.
06-08-12	MS 12-10, Assisted Living Facilities Waiting List Guidelines. Procedures for adding applicants to the waiting list for assisted living facilities.