COVID-19 Campus Safety and Fall 2020 Planning

Wear it so we don't share it.





Face Coverings Required and Provided

Cloth face coverings provided to all students and employees



Or you may bring your own








Face Coverings Required and Provided

Surgical masks for visitors



Or you may wear your superhero one







KEEP 6 FET DISTANCE

Distancing of 6 feet required at all times possible.





Furniture used to make a 6-foot barrier







Blue tape marks a no-go zone






Safety protocol reminders taped to desk


Assigned Seating






Use of Larger Rooms





Taping off seats to restrict # of students per classroom





This room now holds 10 students




Distancing Removing Seats



1 chair per 6 foot table

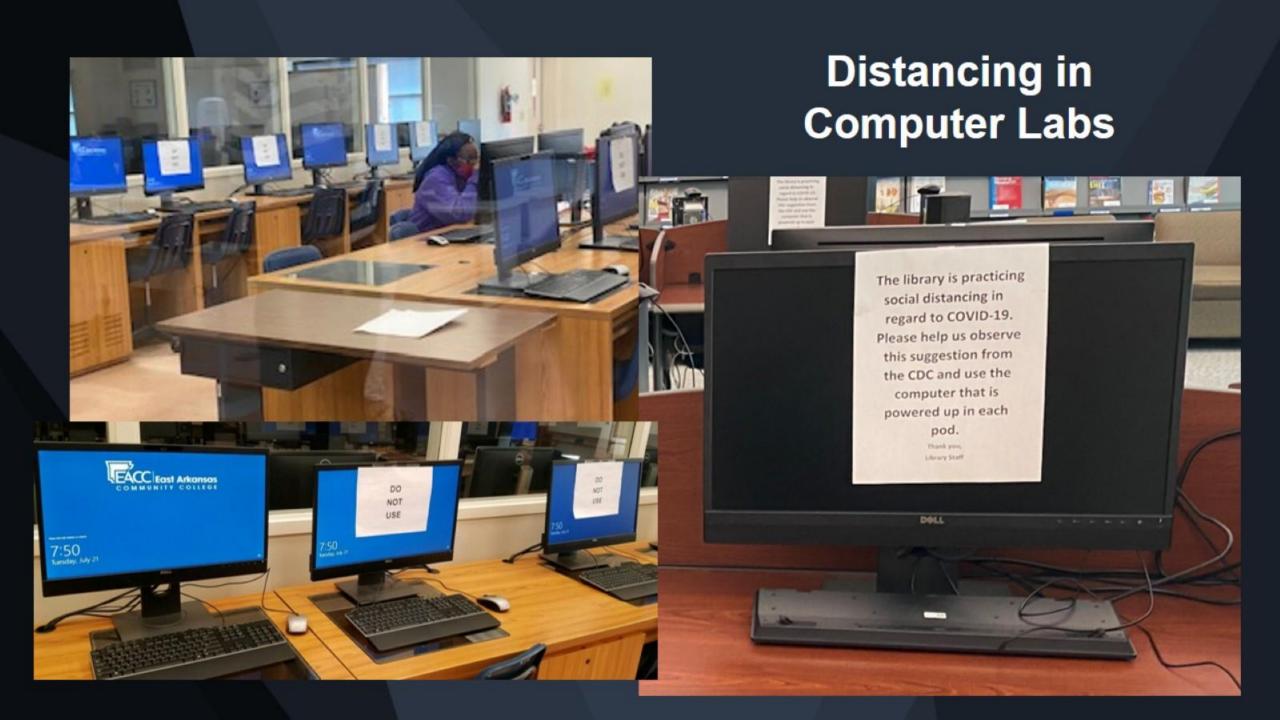




Separating students into two classrooms and Zooming between rooms

Also allows for flexible attendance







Outside may be safest



Cleaning and sanitizing products available to all.

Hand sanitizer stations in all buildings









Cleaning and Sanitizing



Wipes stations in all common areas



Cleaning and Sanitizing



A+ for the library

Organized and Attractive





Enhanced and frequent sanitizing and cleaning at an institutional level.


The Clorox 360 Sanitizing Fogger



Use of protective barriers where risk of exposure is higher or additional protection needed.



Shower curtains and conduit in bookstore



Protective Barriers where Needed

Bookstore barrier secured with wire, duct tape, and magnets







Shower curtain and PVC Pipe in nursing lab





Plexiglass barriers for student services staff



Reminder Signage



EVERYONE MUST WEAR A FACE COVERING

Covering your face is now mandatory and helps prevent the spread of COVID-19.







Masks, scarves, and cloth can be used.

STAY 6 FEET APART!

Required in Arkansas by Governor's Executive Order 20-43

Even on the ground



Reminder Signage





Reminder Signage





Screening Procedures

Please stop here. Complete the screening form and someone will take your temperature.

Please knock on the door for service.







Eliminating or Reducing Use of Shared Items



Retrofitting or replacing with no-touch if possible

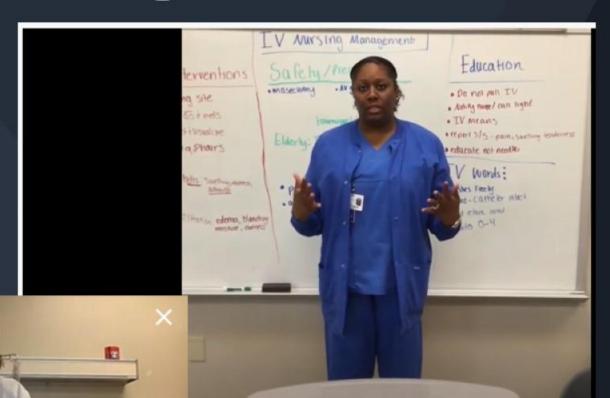


Proper Hand washing Techniques by RN Instructor Liz Ramsey:



0:03 / 2:27

Training



Importance of Changing Gloves



0:05 / 1:12



Arkansas Community Colleges

The Catalyst for State Economic Recovery

