

Nathaniel Smith, MD, MPH, Director and State Health Officer

Outbreak Response/Epidemiology Influenza Weekly Report Arkansas 2017-2018

Week Ending Saturday 01/27/2018

Dirk Haselow, MD, PhDState Epidemiologist, Medical Director, Outbreak Response

Shirley Louie, MS, CIH
Deputy State Epidemiologist, Director, Center for Public Health Practice

Prepared by:

Haytham Safi, MD, MPH

Influenza Surveillance Coordinator

<u>Haytham.Safi@Arkansas.gov</u>

501-661-2920

Quinyatta Mumford, MPH, CHES Mike Cima, PhD

Public Health Preparedness Epidemiologists

During the flu season the Arkansas Department of Health (ADH) produces a Weekly Influenza Report for clinicians. The report provides information on flu activity in the state. The report also compares influenza like illness (ILI) in Arkansas to activity in the U.S. ADH receives reports of only a fraction of flu cases. Therefore, it is important to understand that the information in the weekly update is representative of the timing and location of activity, but it does not reflect the overall burden of disease. It is presumed that there are many more people actually affected than the report shows. Clinicians and policy makers may find the report helpful in terms of communicating to colleagues and patients about the current status of the flu season.

Report Key Points:

- For Week 4, Arkansas reported "Widespread" activity to the Centers for Disease Control and Prevention (CDC) for geographic spread of influenza, and "High" or 10/10 for ILI intensity.
- Since October 1, 2017, over 32,000 positive influenza tests have been reported to the ADH online database by health care providers. In Week 4, 71 counties reported influenza cases. The majority of reports came from Benton, Pulaski, Faulkner, Washington, Sebastian, Craighead, Garland, Independence, White, Randolph, and Saline.
- Among flu antigen tests that can distinguish between influenza A and B virus types, 71 percent were influenza A, and 29 percent were influenza B.
- There were 320 positive PCR flu tests last week from private labs: 156 influenza A, and 163 influenza B; 1 positive influenza A subtype H3N2. At the ADH lab, there were 5 positive influenza A subtype H3N2, 1 positive influenza A subtype H1N1, 1 positive influenza B subtype Yamagata; 4 samples tested negative this week.
- About 7.9 percent of patients visiting emergency rooms last week were there for ILI. About 8.2 percent of outpatient visits were for ILI.
- The average school absenteeism rate last week was 7.7 percent among public schools.
- To date, 94 influenza-related deaths have been reported in Arkansas this flu season, 92 among adult persons and 2 pediatric deaths.
- Since October 1, 2017, 44 facilities including 34 nursing homes have reported influenza outbreaks.
- The proportion of deaths reported to the National Center for Health Statistics attributed to pneumonia and influenza (P&I) was above the system-specific epidemic threshold.
- For Week 3, the geographic spread of influenza was reported as widespread in Puerto Rico and 49 states, Guam reported regional activity, the District of Columbia and 1 state reported local activity, the U.S. Virgin Islands reported sporadic activities.
- You can report flu year-round and view the weekly influenza report during the influenza season at: http://www.healthy.arkansas.gov/programs-services/topics/influenza.
 You can also access the reporting website directly at: https://FluReport.ADH.Arkansas.gov

2017-2018 Influenza CD/Epi Weekly Report (Week 4: 01/21/18 - 01/27/18)

Death Report for Week 4

• Deaths from all causes: 870

• Deaths due to Pneumonia: 112

• PCR confirmed Flu Deaths: 0

• Death Certificate or Flu Antigen only: 24

Cumulative Flu Deaths since 10/01/2017

• PCR confirmed Flu deaths: 11

• Death Certificate or Flu Antigen only: 83

• Cumulative Flu deaths: 94

ER Visits

• Week Ending: 01/27/2018

Weighted Average: 7.9%

- Total Visits: 23,701

- Visits with ILI: 1.890

Previous Week

Weighted Average: 7.8%

– Total Visits: 21,711

– Visits with ILI: 1,696

Total Flu-Related Hospital Admissions

• PCR Confirmed:

- Cumulative: 505

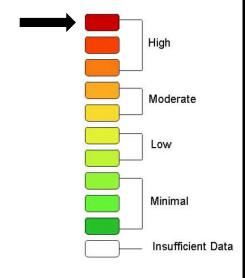
- Week ending 01/27/2018: 42

• Antigen Positive:

- Cumulative: 1,159

- Week ending 01/27/2018: 72

Weekly Arkansas ILI Intensity Level Reported by Sentinel Providers



PCR Lab Confirmed Influenza

• Total Cases since 10/01/2017: 3,165

• Week Ending 01/27/2018: 327

PCR Tests	ADH Lab Week 4	Other Labs Week 4	Cumulative Cases Since 10/01/2017
A+	0	156	2,135
B+	0	163	845
B/Victoria	0	0	0
B/ Yamagata	1	0	20
H1N1+	1	0	18
H3+	5	1	138
Unsubtypeable	0	0	9
Total	7	320	3,165
Negative	4		

PCR Confirmed Influenza Cases since 10/01/2017

Age Groups	PCR+	Hospitalized	Deaths
0-4 yr.	335	21	0
5-18 yr.	861	20	1
19-24 yr.	166	10	0
25-44 yr.	408	22	0
45-64 yr.	599	125	1
>= 65 yr.	786	307	9
Unknown	10	0	0
Total	3,165	505	11

School Absenteeism*

Week Ending: 01/27/2018
- Percent Absent: 7.7

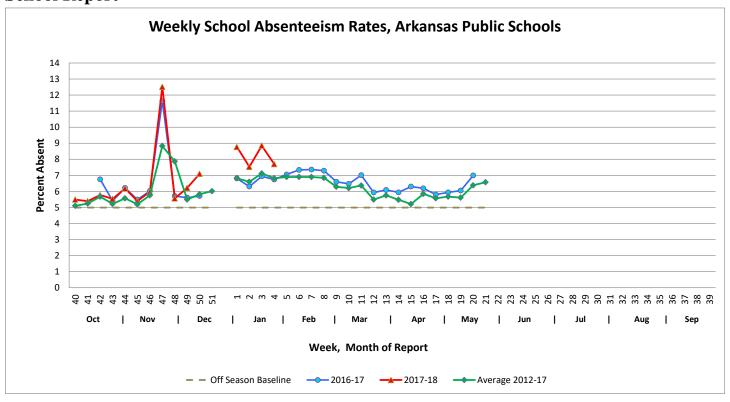
- Previous Week: 8.85

Average daily absenteeism for all public schools during this reporting week.

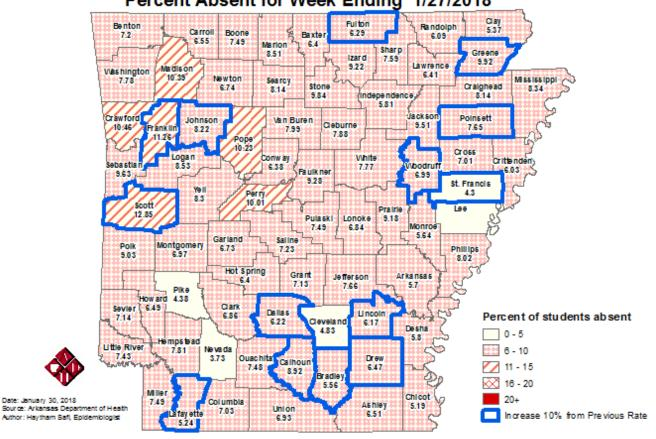
Geographic ILI Activity Level Reported for Week 3:



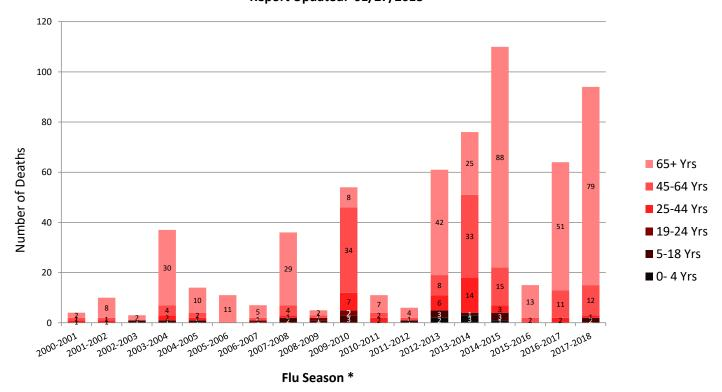
School Report





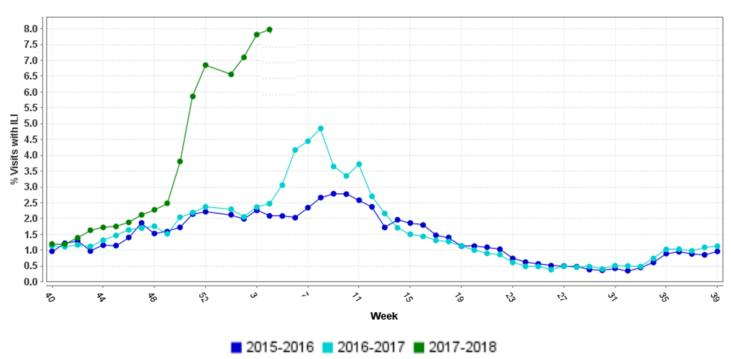


Influenza Mortality by Age Group, Arkansas 2000-2017 (Provisional) Report Updated: 01/27/2018

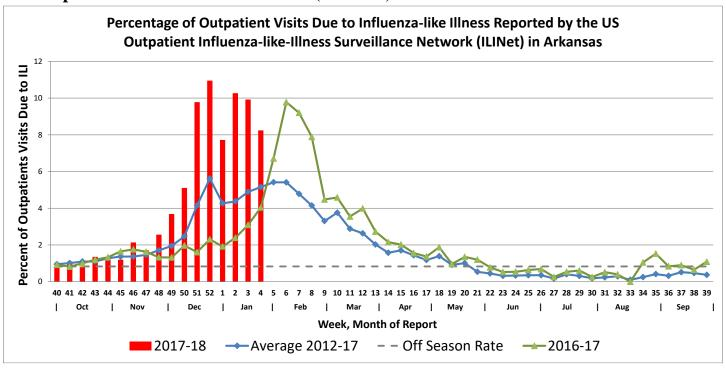


^{*} All seasons range from week 40 to week 39 except 2009-2010 started week 36 Source: ADH Immunization Section, Center for Health Statistics

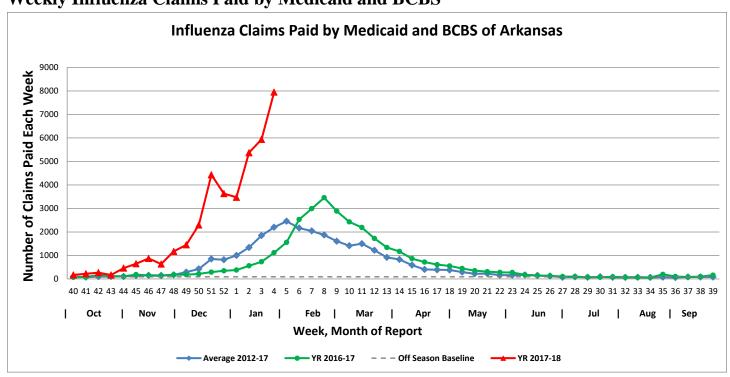
Hospital Report – Downloaded from ESSENCE (Syndromic Surveillance) Percent ER Visits with ILI



US Outpatients Influenza Surveillance (ILINET)

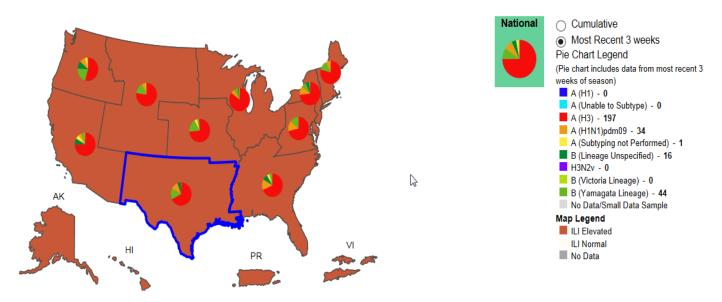


Weekly Influenza Claims Paid by Medicaid and BCBS

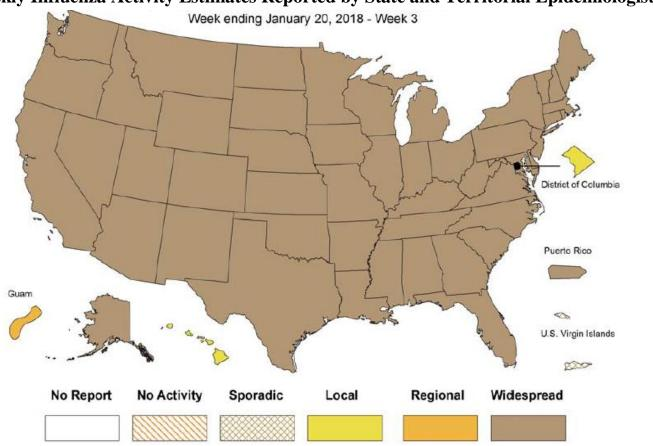


Influenza Positive Tests Reported to CDC and ILI Activity, by HHS Region, 2017-2018 Season, Week Ending January 20, 2018

Values in legend is for the highlighted HHS region (Region 6)

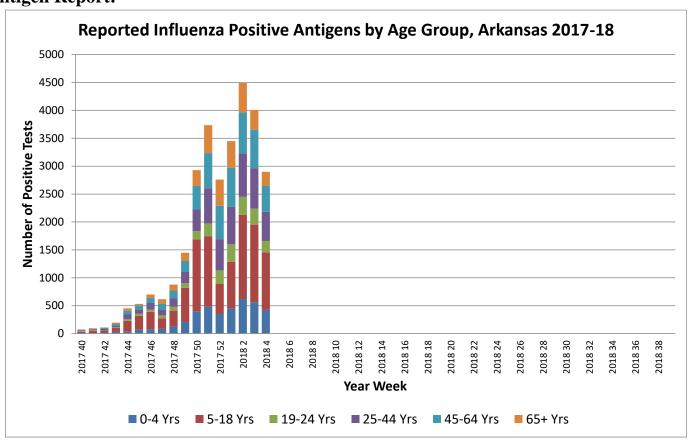


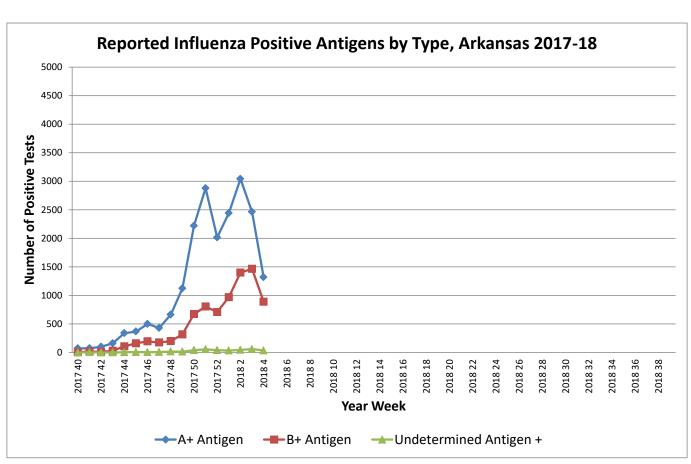
Weekly Influenza Activity Estimates Reported by State and Territorial Epidemiologists



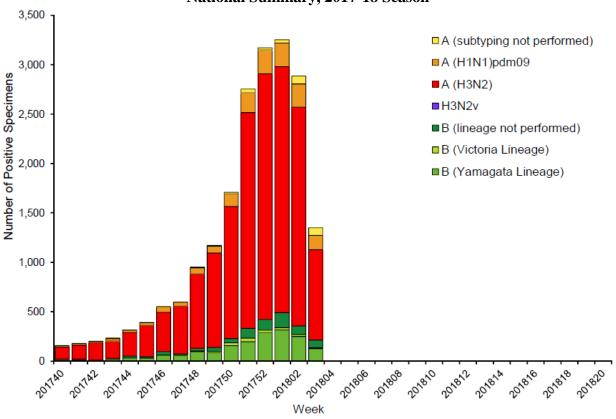
Arkansas Flu Activity Level Reported for Week 4: Widespread

Antigen Report:





Influenza Positive Tests Reported to CDC by U.S. Public Health Laboratories, National Summary, 2017-18 Season



Pneumonia and Influenza Mortality from the National Center for Health Statistics Mortality Surveillance System Data through the week ending January 6, 2017, as of January 25, 2018

