

Arkansas State Police

Crimes Against Children Division

January – March 2018

Quarterly Report



Oversight Report Crimes Against Children Division

(January - March 2018)

Introduction

This report shows the performance of the Arkansas State Police's Crimes Against Children Division (CACD) in the *third quarter* of the Fiscal year 2018.

The CACD is evaluated on six (6) performance indicators of compliance, which were developed during the Angela R. lawsuit in Federal Court in the 1990's. Also, the indicators are a part of the oversight of the agreement with the Arkansas Department of Human Services – Division of Children and Family Services (DCFS).

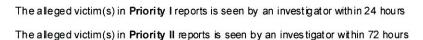
- ✓ Indicator 01b The alleged victim(s) in Priority I reports is seen by an investigator within 24 hours.
- ✓ Indicator 02b The alleged victim(s) in Priority II reports is seen by an investigator within 72 hours.
- ✓ Indicator o3b All children in the home are seen during the investigation.
- ✓ Indicator 04b The victim is interviewed/observed outside the presence of the offender.
- ✓ Indicator o5b Parents/Caretakers are interviewed in all investigations.
- ✓ Indicator o6b Investigations are concluded within 45 days of receipt of the allegation.

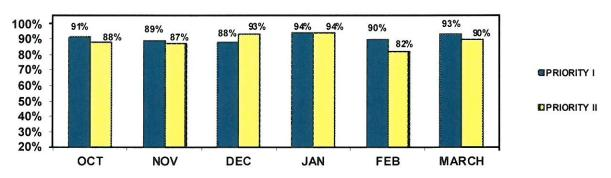
This report presents the Crimes Against Children Division's compliance rate with each of the performance indicators, followed by the individual sections' activity. The self-monitored areas are included in the appropriate section; if not previously presented in the performance indicator information.

Compliance Rates

By agreement with the Department of Human Services, the Crimes Against Children Division is required to meet a minimum of 85% compliance in each Performance Indicator. The compliance rates reported here are from the monthly Compliance Outcome Report (COR) published by the Division of Children and Family Services.

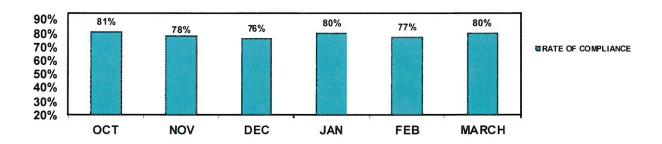
Performance Indicators 1b and 2b require that victim children are seen within 24 hours in a Priority I and 72 hours in a Priority II allegation, respectively.





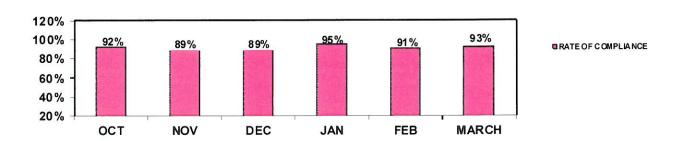
Performance indicators 3b – All children in the home are seen during the investigation.

All children in the home are seen during the investigation



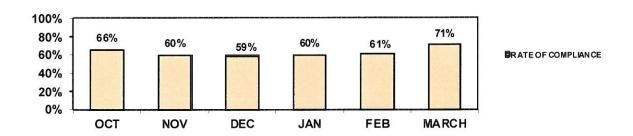
Performance indicator 4b – The child is interviewed (non-verbal children observed) outside the presence of the alleged offender.

The victim is interviewed/oberserved outside the presence of the offender

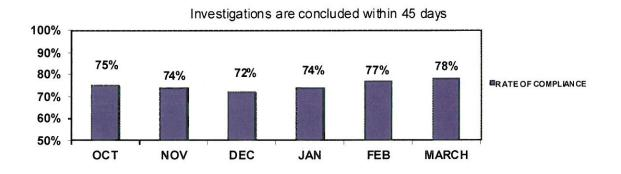


Performance indicators 5b - Parents/Caretakers are interviewed in all cases.

Parents/Caretakers are interviewed in all investigations



Performance indicator 6b – Investigations completed within 45 days of receipt.



Child Abuse Hotline

Hotline activity during the three (3) months:

	<u>Calls</u>	Reports
	Received	Accepted
January	5,572	2,549
February	5,704	2,625
March	<u>6,140</u>	2,856
<u>Total</u>	<u>17,416</u>	8,030

The Hotline dispatched **1,412** *Priority I* cases for investigation by the **CACD** during the three-month period, while **DCFS** was assigned **4,364** *Priority II* cases and **2,254** for *Differential Responses*.

Investigation Section

As demonstrated in the chart, the 'true' rate averaged 36% for the months of January, February and March.

Month	Opened	Closed	<u>True</u>	Sub Rate	Total Active	Active >45
January	457	520	199	38%	845	47
February	429	433	163	38%	857	39
March	<u>526</u>	<u>541</u>	<u>178</u>	<u>33%</u>	826	<u>75</u>
Total	1,412	1,419	540	36%	2,528	161

When a Priority I allegation is received, local law enforcement is notified. The local agency has the option of conducting the investigation independently or jointly with CACD, or declining involvement at that point. If local authorities decline to investigate and if the CACD investigator finds sufficient information to suspect that a serious crime has occurred, the investigator shall contact the State Police Criminal Investigation Division (CID) and request that a criminal investigation be conducted.

ASP-CACD JANUARY - MARCH 2018

COUNTY	CASES ASSIGNED	ESTIMATED POPULATION (US Census Bureau 2015)
Arkansas	5	18,214
Ashley	7	20,492
Baxter	10	41,062
Benton	104	258,291
Boone	22	37,304
Bradley	4	10,996
Calhoun	1	5,144
Carroll	18	27,646
Chicot	6	10,945
Clark	11	22,657
Clay	5	14,920
Cleburne	14	25,264
Cleveland	5	8,241
Columbia	8	23,901
Conway	8	20,937
Craighead	57	105,835
Crawford	34	62,267
Crittenden	24	49,235
Cross	15	17,037
Dallas	5	7,469
Desha	6	11,876
Drew	11	18,651
Faulkner	35	122,227
Franklin	11	17,626
Fulton	3	12,123
Garland	52	97,477
Grant	7	18,082
Greene	33	44,598
Hempstead	5	21,974
Hot Spring	19	33,364
Howard	6	13,377
Independence	17	37,168
Izard	9	13,433
Jackson	6	17,221
Jefferson	34	70,016
Johnson	9	26,176
Lafayette	3	6,847
Lawrence	7	16,735
Lee	2	9,310
Lincoln	5	13,705
Little River	6	12,451

ASP-CACD JANUARY - MARCH 2018

COUNTY	CASES ASSIGNED	ESTIMATED POPULATION (US Census Bureau 2015)
Logan	9	21,792
Lonoke	44	72,228
Madison	2	16,072
Marion	9	16,325
Miller	14	43,787
Mississippi	18	42,835
Monroe	3	7,169
Montgomery	8	8,879
Nevada	4	8,398
Newton	5	7,936
Ouachita	8	24,098
Perry	4	10,132
Phillips	11	18,975
Pike	3	10,832
Poinsett	29	24,023
Polk	8	20,173
Pope	27	63,779
Prairie	0	8,251
Pulaski	158	393,250
Randolph	12	17,448
St. Francis	11	26,196
Saline	58	118,703
Scott	17	10,277
Searcy	8	7,967
Sebastian	73	127,793
Sevier	10	16,910
Sharp	6	17,157
Stone	5	12,539
Union	25	39,887
Van Buren	8	16,628
Washington	124	228,049
White	34	79,263
Woodruff	2	6,641
Yell	6	21,552
TOTAL	1,412	

JANUARY - MARCH 2018

SECTION II

CRIMES AGAINST CHILDREN DIVISION

REPORTING BY MANDATED REPORTERS

SEVERE PHYSICAL & SEXUAL ABUSE ALLEGATIONS REPORTED BY TYPE

ALLEGATIONS BY TYPE INVESTIGATED BY CACD

JANUARY - MARCH 2018

Attorney Ad Litem	29
CACD Employee	76
CASA/Volunteer	22
Child Advocacy/Child Saftey Center Employee	71
Child Care Worker or Foster Care Worker	25
Clergy	30
Contracted DHS Employee	3
Coroner / Medical Examiner	4
Counselor/Therapist	1185
Court Personnel	13
Day Care Provider	180
Dental Hygienst	0
Dentist	1
DHS Employee	485
Domestic Abuse Advocate	11
Domestic Violence Shelter Employee/Volunteer	18
Employee of Non-Profit	1
FINS Officer	15
Foster Parent	43
Hospital Personnel	223
Judge	3
Juvenille Probation Officer	103
Law Enforcement	1901
Mental Health Professional	505
Nurse/Other Medical Professional	788
Physician	67
Prosecuting Attorney	9
Rape Crisis Advocate	1
Resident Intern	2
School	1539
School Counselor	1668
School Official	355
Sexual Abuse Advocate	1
Social Worker	687
Surgeon	0
Teacher	1243
Victim Assistance Professional	10
Victim/Witness Coordinator	10
MANDATED REPORTERS	11,327

Severe Physical and Sexual Abuse Allegations Reported by Type/Age JANUARY - MARCH 2018

Kicking a Child	Educational Neglect	Brain Damage/Skull Fracture	Inadequate Food	Abuse with a Deadly Weapon	Throwing a Child	Bone Fracture	Substance Misuse	Medical Neglect	Sexual Exploitation	Extreme or Repeated Cruelty	Stricking Child (0-6 yrs) on Face/Head	Environmental Neglect	Striking Child with Closed Fist	Pornography / Exposure	Inadequate Supervision	Burns/Scalding	Threat of Harm	Indecent Exposure	Striking Child (7-18 yrs) on Face/Head	Failure to Protect	Suffocation	Cuts,Bruises, Welts	Sexually Aggressive Behaviors	Oral Sex	Sexual Penetration	Sexual Contact	ALLEGATION TYPE
12	14	14	17	20	25	25	29	29	30	33	34	35	38	42	59	59	63	63	66	73	77	113	133	140	395	888	Number of Referrals in which Allegation was Cited
0.9	1.1	1.1	1.3	1.5	1.9	1.9	2.2	2.2	2.3	2.5	2.6	2.6	2.9	3.2	4.5	4.5	4.8	4.8	5	5.5	5.8	8.5	10	10.6	29.8	67.1	Percentage (%) of All Referrals in which Allegation was Cited
2	2	5	0	4	5	10	6	8	9	4	5	7	5	16	20	4	17	29	ω	17	14	25	36	54	115	205	Number of Referrals in which at Least One Instance of the Cited Allegation was Found to be
2	3	5	5	6	7	5	12	4	9	9	11	7	11	11	15	17	20	17	20	19	21	35	35	32	102	305	Number of Referrals in which as Least One Instance of the Cited Allegation was Still Pending
13	15	14	26	23	28	25	35	29	31	35	37	77	42	54	92	60	97	69	69	93	83	122	145	147	403	947	Total Alleged Victim Children Involved in Allegation
1	0	13	2	1	2	15	2	7	1	3	3	11	0	1	22	10	10	0	0	6	з	26	0	1	1	4	0 to 1 Years
2	0	0	5	4	6	6	0	4	3	2	28	21	4	3	28	26	12	5	1	19	5	37	29	21	39	122	2 to 5 Years
1	1	1	3	3	4	3	ω	9	ω	9	4	17	6	13	17	15	22	15	15	11	20	20	51	26	30	127	6 to 9 Years
2	2	0	ω	1	9	1	11	ω	11	12	1	15	11	25	15	2	21	27	22	26	25	15	49	35	109	250	10 to 13 Years
7	11	0	13	13	6	0	18	6	13	∞	0	13	21	11	7	4	30	18	28	28	28	22	14	56	215	400	14 Years and Older
0	1	0	0	Ъ	1	0	1	0	0	1	1	0	0	1	ω	3	2	4	ω	3	2	2	2	8	6	44	Age Uknown

Severe Physical and Sexual Abuse Allegations Reported by Type/Age JANUARY - MARCH 2018

* 1,394 Referrals included 2,620 total allegations *	Total	Mental Injury (Age 0-1)	Shaking Child Age Four or Older	Sex Trafficking	Munchausen Syndrome or Factitious III.	Mental Injury (Age 10-13)	Failure to Thrive	Abandonment	Skaing Child Age Three or Younger	Pinching/Stricking Child in Gential Area	Malnutrition	Watch Pornography/Live Sex Acts- Permitting	Internal Injuries	Inadequate Shelter	Inadequate Clothing	Watch Pornography/Live Sex Acts- Encouraging	Human Bites	Poison/Noxious	Lock Out	Immersion	Subdural Hematoma	Watch Pornography/Live Sex Acts-Force	Tying/Close Confinement	Solicitation	Voyeurism	ALLEGATION TYPE
	1,394	1	1	1	1	1	1	Ъ	2	2	2	з	ω	ω	ω	4	4	6	6	6	7	8	9	9	10	Number of Referrals in which Allegation was Cited
		0.1	0.1	0.1	0.1	0.1	0.1	0.1	0.2	0.2	0.2	0.2	0.2	0.2	0.2	0.3	0.3	0.5	0.5	0.5	0.5	0.6	0.7	0.7	0.8	Percentage (%) of All Referrals in which Allegation was Cited
		0	0	1	0	0	Д	0	1	1	1	0	3	1	0	1	1	0	0	0	4	ω	0	2	4	Number of Referrals in which at Least One Instance of the Cited Allegation was Found to be
		0	0	0	0	1	0	0	0	1	0	1	0	0	0	0	0	5	0	1	3	2	2	4	4	Number of Referrals in which as Least One Instance of the Cited Allegation was Still Pending
		0	H	1	1	1	1	1	2	2	2	3	3	4	5	5	4	11	6	6	7	8	10	9	11	Total Alleged Victim Children Involved in Allegation
		1	0	0	0	0	1	0	0	0	1	0	1	0	0	0	1	1	0	0	7	0	0	0	0	0 to 1 Years
		0	0	0	0	0	0	0	2	2	1	1	1	0	1	0	1	2	0	0	0	0	0	0	0	2 to 5 Years
		0	0	0	1	0	0	0	0	0	0	1	1	0	3	1	0	З	0	2	0	2	0	0	1	6 to 9 Years
		0	0	0	0	Д	0	0	0	0	0	1	0	ω	0	4	1	4	ω	1	0	4	8	2	3	10 to 13 Years
		0	1	1	0	0	0	1	0	0	0	0	0	1	0	0	1	1	ω	3	0	2	2	7	7	14 Years and Older
		0	0	0	0	0	0	0	0	0	0	0	0	0	1	0	0	0	0	0	0	0	0	0	0	Age Uknown

ALLEGATIONS BY TYPE INVESTIGATED BY CACD JANUARY – MARCH 2018

JANUARY 2018		FEBRUARY 2018		MARCH 2018	
Allegation Title	# Reported	Allegation Title	# Reported	Allegation Title	# Reported
Abandonment	0	Abandonment	0	Abandonment	0
Abuse with a Deadly Weapon	9	Abuse with a Deadly Weapon	4	Abuse with a Deadly Weapon	6
Bone Fractures	6	Bone Fractures	10	Bone Fractures	10
Brain Damage/Skull Fracture	2	Brain Damage/Skull Fracture	5	Brain Damage/Skull Fracture	7
Burns/Scalding	13	Burns/Scalding	19	Burns/Scalding	23
Cuts, Bruises, Welts	18	Cuts, Bruises, Welts	21	Cuts, Bruises, Welts	15
Death	2	Death	2	Death	0
Immersion	0	Immersion	3	Immersion	2
Failure to Protect	15	Failure to Protect	11	Failure to Protect	11
Failure to Thrive	0	Failure to Thrive	0	Failure to Thrive	0
Indecent Exposure	3	Indecent Exposure	11	Indecent Exposure	22
Internal Injuries	1	Internal Injuries	1	Internal Injuries	0
Juvenile Aggressor	41	Juvenile Aggressor	30	Juvenile Aggressor	47
Malnutrition	1	Malnutrition	0	Malnutrition	0
Medical Neglect of Dis. Infant	0	Medical Neglect of Dis. Infant	0	Medical Neglect of Dis. Infant	0
Mental Injury	0	Mental Injury	0	Mental Injury	1
Oral Sex	20	Oral Sex	24	Oral Sex	29
Poison/Noxious	2	Poison/Noxious	0	Poison/Noxious	3
Pornography	16	Pornography	10	Pornography	14
Sexual Contact	240	Sexual Contact	229	Sexual Contact	276
Sexual Exploitation	15	Sexual Exploitation	5	Sexual Exploitation	11
Sexual Penetration	82	Sexual Penetration	85	Sexual Penetration	86
Sexual Solicitation	8	Sexual Solicitation	4	Sexual Solicitation	3
Voyeurism	1	Voyeurism	2	Voyeurism	1
Subdural Hematoma	0	Subdural Hematoma	4	Subdural Hematoma	4
Suffocation	14	Suffocation	21	Suffocation	31
Threat of Harm	13	Threat of Harm	19	Threat of Harm	24
Human Trafficking	0	Human Trafficking	1	Human Trafficking	1
Total for Month	522	Total for Month	521	Total for Month	627

Breakdown or the Identified Kelationships that Alleged Offenders have with Alleged Victim Children, by Allegation וype JANUARY - MARCH 2018

				Brain																	Abuse		A
				Brain Damage/Skull Fracture									Bone Fracture								Abuse with a Deadly Weapon	Abandonment	ALLEGATION TYPE
				15									33								22	1	Total Number of Relationship Types Cited for Allegation
Friend	Father	No Relation	Mother	Unknown	Stepfather	Staff Person (Institution/Facility	Live-In/Significant Other	Friend	Aunt/Uncle	No Relation	Mother	Father	Unknown	No Selection	Grandparent	Foster Mother	No Relation	Live-In/Significant Other	Father	Stepfather	Mother	Mother	Type of Relationship that Offender Has with Alleged Victim(s)
1	Ь	2	4	7	1	1	ъ	1	1	2	6	6	14	ы	ъ	Þ	2	2	4	5	6	1	Number of Referrals in which Relationship Type was Identified
0	0	0	0	0	0	0	0	0	0	0	0	0	0	0	0	0	0	0	0	0	0	0	0 to 9 Years
0	0	0	1	0	0	0	0	0	0	0	2	1	0	0	0	0	0	0	0	0	0	0	10 to 19 Years
0	0	1	2	0	0	0	1	0	0	0	4	5	0	0	0	0	1	1	1	1	ъ	0	20 to 29 Years
1	0	0	1	0	1	1	0	1	0	0	0	0	0	0	0	0	0	1	0	0	5	0	30 to 39 Years
0	0	0	0	0	0	0	0	0	0	0	0	0	0	0	0	0	0	0	2	1	0	1	40 to 49 Years
0	0	0	0	0	0	0	0	0	0	1	0	0	0	0	0	1	0	0	0	0	0	0	50 to 59 Years
0	0	0	0	0	0	0	0	0	0	0	0	0	0	0	1	0	0	0	0	0	0	0	60 to 69 Years
0	0	0	0	0	0	0	0	0	0	0	0	0	0	0	0	0	0	0	0	0	0	0	70 and Older
0	ב	1	0	7	0	0	0	0	ъ	1	0	0	14	1	0	0	1	0	1	з	0	0	Unknown

breakdown of the Identified Kelationships that Alleged Offenders have with Alleged Victim Children, by Allegation Type JANUARY - MARCH 2018

														Cuts,Bruises, Welts											Burns/Scalding	ALLEGATION TYPE
														127											64	Total Number of Relationship Types Cited for Allegation
Stepmother	Guardian	Friend	Foster Father	No Selection	Stepfather	Grandparent	Foster Mother	Day Care	Staff Person (Institution/Facility)	No Relation	Live-In/Significant Other	Father	Mother	Unknown	Stepfather	No Selection	Brother	Aunt/Uncle	Live-In/Significant Other	Day Care	Grandparent	No Relation	Father	Mother	Unknown	Type of Relationship that Offender Has with Alleged Victim(s)
1	ы	ъ	Д	2	4	4	4	4	5	6	8	24	28	34	1	1	ъ	1	2	2	4	5	6	11	30	Number of Referrals in which Relationship Type was Identified
0	0	0	0	0	0	0	0	0	0	0	0	0	0	0	0	0	0	0	0	0	0	0	0	0	0	0 to 9 Years
0	0	0	0	ъ	0	0	0	0	0	0	0	0	1	0	0	0	1	0	0	0	0	0	0	0	0	10 to 19 Years
0	0	1	0	0	1	0	0	0	2	2	4	9	15	0	0	0	0	1	0	0	0	2	3	5	0	20 to 29 Years
1	1	0	0	0	1	1	1	1	0	1	0	6	8	0	1	0	0	0	1	0	1	0	1	4	0	30 to 39 Years
0	0	0	0	0	2	1	2	0	1	0	0	5	2	0	0	0	0	0	0	0	2	1	0	1	0	40 to 49 Years
0	0	0	1	0	0	2	0	0	0	0	0	1	1	0	0	0	0	0	0	0	0	0	1	0	0	50 to 59 Years
0	0	0	0	0	0	0	1	0	1	0	0	0	0	0	0	0	0	0	0	0	1	0	0	0	0	60 to 69 Years
0	0	0	0	0	0	0	0	0	0	0	0	0	0	0	0	0	0	0	0	0	0	0	0	0	0	70 and Older
0	0	0	0	1	0	0	0	З	1	3	4	ω	1	34	0	1	0	0	1	2	0	2	1	1	30	Unknown

breakdown of the Identified Kelationships that Alleged Offenders have with Alleged Victim Children, by Allegation Type JANUARY - MARCH 2018

		Inadequate Clothing				Immersion		Human Bites													Environmental Neglect					Educational Neglect	ALLEGATION TYPE
		ng 3				6		4													lect 62					et 19	Total Number of Relationship Types Cited for Allegation
Mother	Foster Father	Aunt/Uncle	Stepmother	Father	Stepfather	Mother	Unknown	Mother	Stepmother	No Relation	Grandparent	Day Care	Aunt/Uncle	Unknown	No Selection	Stepfather	Live-In/Significant Other	Foster Mother	Foster Father	Father	Mother	Stepmother	Stepfather	Foster Mother	Father	Mother	f Type of Relationship that Offender Has with Alleged Victim(s)
1	ъ	1	ы	ר	2	2	2	2	1	ь	ъ	ъ	ы	2	2	4	4	4	4	14	23	1	1	1	6	10	Number of Referrals in which Relationship Type was Identified
0	0	0	0	0	0	0	0	0	0	0	0	0	0	0	0	0	0	0	0	0	0	0	0	0	0	0	0 to 9 Years
0	0	0	0	0	0	0	0	0	0	0	0	0	0	0	0	0	0	0	0	1	1	0	0	0	0	0	10 to 19 Years
1	0	0	0	0	0	0	0	2	0	0	0	0	1	0	1	1	2	1	0	3	8	0	0	0	0	0	20 to 29 Years
0	1	0	1	0	0	0	0	0	1	0	0	1	0	0	1	1	0	1	1	4	10	0	1	1	1	6	30 to 39 Years
0	0	1	0	1	2	0	0	0	0	1	0	0	0	0	0	1	1	0	1	6	2	1	0	0	4	2	40 to 49 Years
0	0	0	0	0	0	0	0	0	0	0	0	0	0	0	0	0	0	1	2	0	0	0	0	0	0	1	50 to 59 Years
0	0	0	0	0	0	1	0	0	0	0	1	0	0	1	0	0	0	Н	0	0	ь	0	0	0	ь	0	60 to 69 Years
0	0	0	0	0	0	0	0	0	0	0	0	0	0	0	0	0	0	0	0	0	0	0	0	0	0	0	70 and Older
0	0	0	0	0	0	1	2	0	0	0	0	0	0	1	0	1	1	0	0	0	1	0	0	0	0	1	Unknown

Breakdown of the Identified Relationships that Alleged Offenders have with Alleged Victim Children, by Allegation Type JANUARY - MARCH 2018

	Total Number of	Type of Relationship that	Number of						3		,	
ALLEGATION TYPE	Relationship Types Cited for Allegation	Offender Has with Alleged Victim(s)	Referrals in which Relationship Type was Identified	0 to 9 Years	10 to 19 Years	20 to 29 Years	Years	40 to 49 Years	50 to 59 Years	Years	70 and Older	Unknown
Extreme or Repeated Cruelty	40	Father	10	0	0	1	4	3	ь	0	0	1
		Mother	10	0	0	1	5	2	н	щ	0	0
		Foster Mother	З	0	0	0	0	2	ь	0	0	0
		No Selection	3	0	0	1	0	0	0	0	0	2
		Stepfather	ω	0	0	0	1	1	ъ	0	0	0
		Aunt/Uncle	2	0	0	1	0	0	0	0	0	בו
		Grandparent	2	0	0	0	1	0	0	0	0	1
		Live-In/Significant Other	2	0	0	1	0	0	0	0	0	1
		No Relation	2	0	0	0	0	0	0	0	ц	1
		Foster Father	1	0	0	0	0	1	0	0	0	0
		Principal	1	0	0	0	0	0	0	0	0	ı
		Unknown	1	0	0	0	1	0	0	0	0	0
Failure to Protect	86	Mother	55	0	0	13	21	10	4	0	0	7
		Father	8	0	0	1	1	2	2	1	0	1
		Aunt/Uncle	4	0	1	0	2	0	ь	0	0	0
		Foster Mother	ω	0	0	0	0	0	2	1	0	0
		No Selection	ω	0	0	0	2	0	1	0	0	0
		Live-In/Significant Other	2	0	0	1	1	0	0	0	0	0
	(3)	No Relation	2	0	0	0	0	1	1	0	0	0
		(Institution/Facility	2	0	0	1	0	0	0	0	0	ь
		Stepmother	2	0	0	0	0	1	0	0	0	ы
		Brother	ш	0	0	1	0	0	0	0	0	0
		Foster Father	1	0	0	0	0	1	0	0	0	0
		Grandparent	H	0	0	0	0	0	ם	0	0	0
		Guardian	ь	0	0	0	0	0	0	0	0	ь
		Stepfather	ъ	0	0	0	0	1	0	0	0	0

Breakdown of the Identified Relationships that Alleged Offenders have with Alleged Victim Children, by Allegation Type JANUARY - MARCH 2018

				Kicking a Child			Internal Injuries					Inadequate Shelter											Inadequate Food		Failure to Thrive	ALLEGATION TYPE
				12			ω					7											25		2	Total Number of Relationship Types Cited for Allegation
(Institution/Facility	Brother	Stepfather	Father	Mother	No Relation	Mother	Live-In/Significant Other	Stepfather	No Relation	Aunt/Uncle	Mother	Father	Stepmother	Stepfather	No Relation	Live-In/Significant Other	Aunt/Uncle	Staff Person (Institution/Facility	Foster Mother	Foster Father	No Selection	Father	Mother	Mother	Father	Type of Relationship that Offender Has with Alleged Victim(s)
ь	1	2	ω	5	1	1	ъ	1	1	μ	2	2	1	ъ	ь	Ъ	1	2	2	2	3	4	7	1	1	Number of Referrals in which Relationship Type was Identified
0	0	0	0	0	0	0	0	0	0	0	0	0	0	0	0	0	0	0	0	0	0	0	0	0	0	0 to 9 Years
0	0	0	0	0	0	0	0	0	0	0	0	0	0	0	0	0	0	0	0	0	0	1	0	0	0	10 to 19 Years
0	1	1	1	0	1	1	1	0	0	0	0	0	0	0	0	0	0	0	0	0	1	0	1	1	1	20 to 29 Years
1	0	1	0	3	0	0	0	1	0	0	2	1	0	0	0	0	1	0	1	1	1	3	4	0	0	30 to 39 Years
0	0	0	2	2	0	0	0	0	0	0	0	0	1	1	0	0	0	0	1	1	0	0	2	0	0	40 to 49 Years
0	0	0	0	0	0	0	0	0	0	1	0	1	0	0	0	0	0	0	0	0	0	0	0	0	0	50 to 59 Years
0	0	0	0	0	0	0	0	0	1	0	0	0	0	0	0	0	0	0	0	0	0	0	0	0	0	60 to 69 Years
0	0	0	0	0	0	0	0	0	0	0	0	0	0	0	0	0	0	0	0	0	0	0	0	0	0	70 and Older
0	0	0	0	0	0	0	0	0	0	0	0	0	0	0	1	1	0	2	0	0	1	0	0	0	0	Unknown

Breakdown or tne identified keiationsnips that Alleged Offenders nave with Alleged Victim Children, by Allegation Type JANUARY - MARCH 2018

												Indecent Exposure														Inadequate Supervision	ALLEGATION TYPE
												64														76	Total Number of Relationship Types Cited for Allegation
Other Relative	Neighbor	Live-In/Significant Other	Mother	No Selection	Grandparent	Friend	Brother	Aunt/Uncle	Cousin	Stepfather	No Relation	Father	Stepmother	Staff Person (Institution/Facility)	No Relation	Live-In/Significant Other	Grandparent	Friend	Day Care	Unknown	No Selection	Foster Mother	Aunt/Uncle	Stepfather	Father	Mother	Type of Relationship that Offender Has with Alleged Victim(s)
1	Д	1	2	ω	4	4	5	5	6	8	12	12	1	2	2	2	2	2	2	ω	ω	ω	3	4	9	38	Number of Referrals in which Relationship Type was Identified
0	0	0	0	0	0	0	0	0	0	0	0	0	0	0	0	0	0	0	0	0	0	0	0	0	0	0	0 to 9 Years
0	0	0	0	2	0	0	4	1	ω	0	2	0	0	0	0	0	0	0	0	0	0	0	0	0	0	0	10 to 19 Years
0	0	0	1	0	0	0	1	0	0	0	3	1	0	1	2	0	0	0	0	1	1	2	1	0	2	18	20 to 29 Years
Þ	0	1	1	0	0	0	0	1	0	4	3	6	0	0	0	1	1	1	0	0	1	1	1	3	5	12	30 to 39 Years
0	0	0	0	0	0	1	0	0	1	2	1	2	0	0	0	0	1	0	0	0	0	0	0	0	2	2	40 to 49 Years
0	0	0	0	0	2	1	0	1	0	1	0	3	0	0	0	0	0	0	1	0	0	0	0	1	0	2	50 to 59 Years
0	1	0	0	0	2	0	0	0	0	0	1	0	0	0	0	0	0	1	0	0	0	0	0	0	0	0	60 to 69 Years
0	0	0	0	0	0	0	0	0	0	0	0	0	0	0	0	0	0	0	0	0	0	0	0	0	0	0	70 and Older
0	0	0	0	1	0	2	0	2	2	ב	2	0	1	ъ	0	1	0	0	1	2	1	0	1	0	0	4	Unknown

breakdown or the Identified Kelationships that Alleged Offenders have with Alleged Victim Children, by Allegation Type JANUARY - MARCH 2018

				Poison/Noxious Substances		Pinching/Striking Child in Gential Area	Munchausen Syn. Or Factitious IIIProxy		Mental Injury								Medical Neglect		Malnutrition					Lock Out	ALLEGATION TYPE
				7		2	1	THE REAL PROPERTY OF THE PERSON NAMED IN COLUMN TO SHARE THE PERSO	1	Andrea							37		4					8	Total Number of Relationship Types Cited for Allegation
Stepfather	Other Relative	No Selection	Father	Mother	No Selection	Mother	Mother		Aunt/Uncle	Unknown	Stepfather	No Relation	Foster Father	Aunt/Uncle	Foster Mother	Father	Mother	Mother	Father	Staff Person (Institution/Facility)	Guardian	Aunt/Uncle	Mother	Father	Type of Relationship that Offender Has with Alleged Victim(s)
1	1	1	1	3	1	1	1		1	1	1	1	1	1	2	12	18	2	2	1	1	1	2	3	Number of Referrals in which Relationship Type was Identified
0	0	0	0	0	0	0	0		0	0	0	0	0	0	0	0	0	0	0	0	0	0	0	0	0 to 9 Years
0	0	0	0	0	0	0	0		0	0	0	0	0	0	0	ב	2	1	0	0	0	0	0	0	10 to 19 Years
0	0	0	0	1	0	0	0		0	0	0	0	0	0	0	3	7	1	1	0	0	0	0	0	20 to 29 Years
0	0	0	0	0	0	1	0		0	0	0	0	1	0	1	2	4	0	0	0	1	1	1	0	30 to 39 Years
1	1	0	1	2	0	0	0		0	0	0	0	0	1	0	3	3	0	1	0	0	0	1	2	40 to 49 Years
0	0	0	0	0	0	0	1		0	0	1	1	0	0	1	2	2	0	0	0	0	0	0	1	50 to 59 Years
0	0	0	0	0	0	0	0		0	0	0	0	0	0	0	0	0	0	0	0	0	0	0	0	60 to 69 Years
0	0	0	0	0	0	0	0		0	0	0	0	0	0	0	0	0	0	0	0	0	0	0	0	70 and Older
0	0	1	0	0	ъ	0	0		1	1	0	0	0	0	0	1	0	0	0	1	0	0	0	0	Unknown

breakdown of the Identified Kelationships that Alleged Offenders have with Alleged Victim Children, by Allegation Type JANUARY - MARCH 2018

									Sexual Exploitation	Sex Trafficking												Pornography/Exposure to Live Sex Act	ALLEGATION TYPE
									32	1												47	Total Number of Relationship Types Cited for Allegation
Other Relative	Guardian	Friend	Unknown	Stepfather	Neighbor	Grandparent	Father	Mother	No Relation	No Relation	Teacher	(Institution/Facility)	Aunt/Uncle	Other Relative	No Selection	Friend	No Relation	Grandparent	Live-In/Significant Other	Mother	Stepfather	Father	Type of Relationship that Offender Has with Alleged Victim(s)
1	1	1	2	2	2	2	4	6	11	1	1	1	1	2	2	2	4	4	5	6	7	12	Number of Referrals in which Relationship Type was Identified
0	0	0	0	0	0	0	0	0	0	0	0	0	0	0	0	0	0	0	0	0	0	0	0 to 9 Years
0	0	0	0	0	0	0	0	0	0	0	0	0	0	0	0	0	0	0	0	0	0	0	10 to 19 Years
0	0	0	0	0	0	0	1	1	2	0	0	1	0	0	0	0	1	0	0	ω	0	0	20 to 29 Years
1	0	1	0	0	0	0	2	4	4	0	1	0	0	1	1	1	1	0	1	w	4	4	30 to 39 Years
0	0	0	0	1	1	0	1	0	2	1	0	0	1	1	0	1	1	0	0	0	1	2	40 to 49 Years
0	0	0	0	0	0	0	0	0	1	0	0	0	0	0	0	0	1	1	0	0	1	4	50 to 59 Years
0	0	0	0	0	Д	2	0	0	1	0	0	0	0	0	0	0	0	1	Þ	0	0	0	60 to 69 Years
0	0	0	0	0	0	0	0	0	0	0	0	0	0	0	0	0	0	0	0	0	0	0	70 and Older
0	1	0	2	1	0	0	0	1	1	0	0	0	0	0	1	0	0	2	3	0	1	2	Unknown

Breakdown of the Identified Kelationships that Alleged Offenders have with Alleged Victim Children, by Allegation Type JANUARY - MARCH 2018

			7																				Sexual Contact	ALLEGATION TYPE
																							963	Total Number of Relationship Types Cited for Allegation
Foster Father	Sister	Great Grandparent	Stepmother	Principal	Great Aunt/Uncle	Day Care	Guardian	Staff Person (Institution/Facility)	Neighbor	Other Relative	Mother	Teacher	Grandparent	Friend	Brother	Live-In/Significant Other	Unknown	Cousin	Aunt/Uncle	Stepfather	Father	No Selection	No Relation	Type of Relationship that Offender Has with Alleged Victim(5)
2	w	3	4	4	4	4	6	7	7	12	14	16	31	37	44	49	54	55	59	62	99	120	267	Number of Referrals in which Relationship Type was Identified
0	0	0	0	0	0	0	0	0	0	0	0	0	0	0	0	0	0	0	0	0	0	0	0	0 to 9 Years
0	ω	0	0	0	0	0	0	0	1	2	0	0	0	12	32	3	0	27	13	0	0	91	61	10 to 19 Years
0	0	0	0	0	0	0	0	4	1	1	5	0	0	∞	4	15	3	9	5	4	10	2	43	20 to 29 Years
1	0	0	1	0	0	3	2	1	1	4	7	5	0	4	0	12	1	4	12	28	42	1	28	30 to 39 Years
0	0	0	0	0	0	1	0	0	1	1	0	0	2	4	1	4	1	2	9	17	27	0	24	40 to 49 Years
1	0	0	0	0	1	0	2	0	0	2	0	2	6	0	0	0	0	0	3	4	6	0	11	50 to 59 Years
0	0	0	0	0	0	0	0	0	1	0	0	0	12	0	0	1	0	0	0	1	2	1	9	60 to 69 Years
0	0	ω	0	0	0	0	0	0	1	0	0	0	5	0	0	0	0	0	0	0	0	0	1	70 and Older
0	0	0	3	4	3	0	2	2	1	2	2	9	6	9	7	14	49	13	17	∞	12	25	90	Unknown

Breakdown of the Identified Relationships that Alleged Offenders have with Alleged Victim Children, by Allegation Type JANUARY - MARCH 2018

	Shaking Child Age Three or Younger	Shaking Child Age Four or Older																						Sex (Oral)	ALLEGATION TYPE
	2	1																						149	Total Number of Relationship Types Cited for Allegation
No Relation	Father	Aunt/Uncle	Teacher	Stepmother	Staff Person (Institution/Facility)	Other Relative	Neighbor	Guardian	Great Grandparent	Great Aunt/Uncle	Foster Father	Day Care	Unknown	No Selection	Mother	Live-In/Significant Other	Grandparent	Friend	Cousin	Brother	Aunt/Uncle	Stepfather	Father	No Relation	Type of Relationship that Offender Has with Alleged Victim(s)
1	1	1	1	1	1	1	1	Ъ	1	Ь	1	1	ω	5	5	5	5	6	6	10	11	13	24	46	Number of Referrals in which Relationship Type was Identified
0	0	0	0	0	0	0	0	0	0	0	0	0	0	0	0	0	0	0	0	0	0	0	0	0	0 to 9 Years
0	0	0	0	0	0	0	0	0	0	0	0	0	0	5	0	0	0	2	2	8	5	0	0	12	10 to 19 Years
1	ь	0	0	0	1	0	1	0	0	0	0	0	2	0	3	2	0	2	3	0	1	2	4	11	20 to 29 Years
0	0	0	0	1	0	1	0	0	0	0	1	1	0	0	2	2	0	2	0	0	2	4	10	3	30 to 39 Years
0	0	0	0	0	0	0	0	0	0	0	0	0	0	0	0	0	0	0	0	0	1	5	5	4	40 to 49 Years
0	0	0	1	0	0	0	0	0	0	0	0	0	0	0	0	0	1	0	0	0	1	1	3	1	50 to 59 Years
0	0	0	0	0	0	0	0	0	0	0	0	0	0	0	0	0	3	0	0	0	0	0	0	1	60 to 69 Years
0	0	1	0	0	0	0	0	0	1	0	0	0	0	0	0	0	1	0	0	0	0	0	0	1	70 and Older
0	0	0	0	0	0	0	0	1	0	1	0	0	1	0	0	1	0	0	1	2	1	1	2	13	Unknown

Breakdown or the Identified Kelationships that Alleged Offenders have with Alleged Victim Children, by Allegation Type JANUARY - MARCH 2018

																							Sexual Penetration	ALLEGATION TYPE
																							424	Total Number of Relationship Types Cited for Allegation
	Teacher	Stepmother	Sister	Priniciple	Great Aunt/Uncle	Foster Father	Staff Person (Institution/Facility)	Neighbor	Great Grandparent	Other Relative	Mother	Guardian	Grandparent	Brother	Unknown	Live-In/Significant Other	Friend	Cousin	Aunt/Uncle	Stepfather	Father	No Selection	No Relation	Type of Relationship that Offender Has with Alleged Victim(s)
	1	1	1	1	1	1	2	2	3	4	4	4	12	19	20	20	21	22	23	25	44	50	143	Number of Referrals in which Relationship Type was Identified
	0	0	0	0	0	0	0	0	0	0	0	0	0	0	0	0	0	0	0	0	0	0	0	0 to 9 Years
	0	0	1	0	0	0	0	0	0	1	0	0	0	15	0	3	8	13	3	0	0	39	33	10 to 19 Years
	0	0	0	0	0	0	1	1	0	0	1	0	0	1	1	8	6	3	2	1	3	0	28	20 to 29 Years
	0	1	0	0	0	1	0	0	0	2	3	2	0	0	0	3	1	1	8	10	17	0	10	30 to 39 Years
	0	0	0	0	0	0	0	0	0	1	0	0	0	0	1	0	1	0	4	9	13	0	9	40 to 49 Years
	1	0	0	0	0	0	0	0	0	0	0	1	2	0	0	0	0	0	1	2	5	0	6	50 to 59 Years
	0	0	0	0	0	0	0	0	0	0	0	0	5	0	0	0	0	0	0	0	1	0	3	60 to 69 Years
	0	0	0	0	0	0	0	1	3	0	0	0	3	0	0	0	0	0	0	0	0	0	1	70 and Older
	0	0	0	Ь	1	0	1	0	0	0	0	1	2	3	18	6	5	5	5	з	5	11	53	Unknown

Breakdown of the Identified Relationships that Alleged Offenders have with Alleged Victim Children, by Allegation Type JANUARY - MARCH 2018

										Striking Child (0-6yrs) on Face/Hand					Solicitation										Sexually Aggressive Behaviors	ALLEGATION TYPE
										37					10										143	Total Number of Relationship Types Cited for Allegation
Teacher	Live-In/Significant Other	Guardian	Grandparent	Unknown	Stepfather	Foster Mother	Foster Father	No Relation	Father	Mother	Guardian	Grandparent	Friend	Unknown	No Relation	Aunt/Uncle	Other Relative	Unknown	Sister	Neighbor	Friend	Cousin	No Relation	No Selection	Brother	Type of Relationship that Offender Has with Alleged Victim(s)
1	1	1	ъ	2	2	2	2	5	6	14	1	1	1	2	5	2	ω	4	5	5	5	22	24	29	44	Number of Referrals in which Relationship Type was Identified
0	0	0	0	0	0	0	0	0	0	0	0	0	0	0	0	0	0	0	2	0	0	0	3	2	1	0 to 9 Years
0	0	0	0	0	0	0	0	Ь	0	0	0	0	0	0	0	1	1	0	ω	5	3	15	17	20	35	10 to 19 Years
0	1	0	0	0	0	0	0	1	1	7	0	0	0	0	0	0	0	0	0	0	0	3	1	0	1	20 to 29 Years
0	0	Ц	0	0	2	ь	ъ	1	4	4	0	0	1	0	1	0	0	0	0	0	0	0	0	0	0	30 to 39 Years
1	0	0	ב	0	0	0	1	0	1	1	0	0	0	0	1	0	0	0	0	0	0	0	0	0	0	40 to 49 Years
0	0	0	0	0	0	ı	0	0	0	0	0	0	0	0	1	0	0	0	0	0	0	0	0	0	0	50 to 59 Years
0	0	0	0	0	0	0	0	0	0	0	0	0	0	0	0	0	0	0	0	0	0	0	0	0	0	60 to 69 Years
0	0	0	0	0	0	0	0	0	0	0	0	0	0	0	0	0	0	0	0	0	0	0	0	0	0	70 and Older
0	0	0	0	2	0	0	0	2	0	2	1	ь	0	2	2	1	2	4	0	0	2	4	ω	7	7	Unknown

breakdown or the identified Kelationships that Alleged Uttenders have with Alleged victim Children, by Allegation Type JANUARY - MARCH 2018

					ē		y			Striking Child with Closed Fist													Striking Child (7-18yrs) on Face/Hand	To ALLEGATION TYPE Ty
										42													69	Total Number of Relationship Types Cited for Allegation
Live-In/Significant Other	Foster Mother	Foster Father	Brother	Aunt/Uncle	Staff Person (Institution/Facility)	No Relation	Grandparent	Stepfather	Father	Mother	Teacher	Principal	No Selection	Brother	Unknown	No Relation	Stepfather	Foster Mother	Aunt/Uncle	Staff Person (Institution/Facility)	Grandparent	Mother	Father	Type of Relationship that Offender Has with Alleged Victim(s)
1	1	1	1	1	2	2	2	3	11	17	1	1	1	1	3	3	4	4	5	6	7	16	17	Number of Referrals in which Relationship Type was Identified
0	0	0	0	0	0	0	0	0	0	0	0	0	0	0	0	0	0	0	0	0	0	0	0	0 to 9 Years
0	0	0	0	0	0	0	0	0	0	0	0	0	0	0	0	0	0	0	0	0	0	0	0	10 to 19 Years
0	0	0	1	0	0	1	0	0	1	3	0	0	0	1	0	0	0	1	1	1	0	з	1	20 to 29 Years
0	0	0	0	1	0	0	0	0	5	10	0	0	0	0	1	0	0	1	1	ь	0	7	7	30 to 39 Years
1	0	1	0	0	1	0	0	2	3	2	0	0	1	0	0	1	з	0	1	2	0	2	5	40 to 49 Years
0	1	0	0	0	0	0	1	0	1	ъ	1	0	0	0	0	1	0	1	0	0	4	2	2	50 to 59 Years
0	0	0	0	0	0	0	0	0	0	0	0	0	0	0	0	0	0	0	0	0	2	0	0	60 to 69 Years
0	0	0	0	0	0	0	0	0	0	0	0	0	0	0	0	0	0	1	1	0	0	0	0	70 and Older
0	0	0	0	0	1	1	1	1	1	1	0	1	0	0	2	1	1	0	1	2	1	2	2	Unknown

breakdown or the Identified Kelationships that Alleged Offenders have with Alleged Victim Children, by Allegation Type JANUARY - MARCH 2018

								Throwing a Child															Substance Misuse				Subdural Hematoma	ALLEGATION TYPE
	E							27															38				8	Total Number of Relationship Types Cited for Allegation
Stepmother	Staff Person (Instiitution/Facility)	Guardian	Foster Father	Grandparent	No Relation	Stepfather	Mother	Father	Stepmother	Staff Person (Instiitution/Facility)	Other Relative	No Selection	Guardian	Grandparent	Friend	Foster Father	Cousin	Aunt/Uncle	Live-In/Significant Other	Stepfather	No Relation	Father	Mother	No Selection	No Relation	Mother	Unknown	Type of Relationship that Offender Has with Alleged Victim(s)
1	1	1	1	2	3	5	6	7	1	1	1	1	1	1	ъ	1	1	1	2	ω	6	6	11	1	2	2	3	Number of Referrals in which Relationship Type was Identified
0	0	0	0	0	0	0	0	0	0	0	0	0	0	0	0	0	0	0	0	0	0	0	0	0	0	0	0	0 to 9 Years
0	0	0	0	0	Þ	0	0	0	0	0	0	0	0	0	0	0	0	0	0	0	0	0	0	0	0	2	0	10 to 19 Years
0	0	0	0	0	0	1	2	3	0	0	0	1	0	0	1	0	0	0	0	0	2	0	1	0	2	0	0	20 to 29 Years
0	0	1	0	0	1	3	3	2	1	0	0	0	0	0	0	1	0	0	0	1	0	3	3	0	0	0	0	30 to 39 Years
1	1	0	1	0	0	1	1	1	0	0	0	0	0	0	0	0	1	0	1	1	3	2	4	0	0	0	0	40 to 49 Years
0	0	0	0	2	0	0	0	1	0	0	1	0	1	0	0	0	0	1	0	0	0	0	0	0	0	0	0	50 to 59 Years
0	0	0	0	0	0	0	0	0	0	0	0	0	0	1	0	0	0	0	0	0	0	0	0	0	0	0	0	60 to 69 Years
0	0	0	0	0	0	0	0	0	0	0	0	0	0	0	0	0	0	0	0	0	0	0	0	0	0	0	0	70 and Older
0	0	0	0	0	ם	0	0	0	0	ב	0	0	0	0	0	0	0	0	1	1	4	ь	3	1	0	0	3	Unknown

breakdown or tne identified kelationsnips tnat Alleged Offenders nave with Alleged victim Unlidren, by Allegation Type JANUARY - MARCH 2018

	_	_	_	_	_	T									_						_	_			
												Threat of Harm												Suffocation	ALLEGATION TYPE
												73	2000											77	Total Number of Relationship Types Cited for Allegation
Friend	Foster Mother	Cousin	Brother	Grandparent	Foster Father	Aunt/Uncle	Staff Person (Institution/Facility)	No Relation	Live-In/Significant Other	Stepfather	Mother	Father	Staff Person (Institution/Facility)	No Selection	Foster Father	Teacher	Stepmother	No Relation	Grandparent	Aunt/Uncle	Live-In/Significant Other	Stepfather	Mother	Father	Type of Relationship that Offender Has with Alleged Victim(s)
1	ב	L	1	2	2	ω	5	5	5	8	18	21	1	1	1	2	2	2	2	2	6	11	19	28	Number of Referrals in which Relationship Type was Identified
0	0	0	0	0	0	0	0	0	0	0	0	0	0	0	0	0	0	0	0	0	0	0	0	0	0 to 9 Years
0	0	0	0	0	0	0	0	0	0	0	1	0	0	0	0	0	0	0	0	0	0	0	0	0	10 to 19 Years
0	0	0	1	0	0	0	2	2	4	1	7	4	0	0	0	0	0	1	0	1	5	2	4	2	20 to 29 Years
1	0	0	0	0	1	1	0	0	0	1	7	6	1	0	1	0	1	0	0	0	0	5	10	15	30 to 39 Years
0	0	0	0	0	1	1	0	3	1	4	2	10	0	0	0	1	1	0	0	0	1	3	з	5	40 to 49 Years
0	1	0	0	2	0	0	0	0	0	0	1	0	0	1	0	1	0	0	2	1	0	0	1	1	50 to 59 Years
0	0	0	0	0	0	0	1	0	0	0	0	0	0	0	0	0	0	0	0	0	0	0	0	0	60 to 69 Years
0	0	0	0	0	0	0	0	0	0	0	0	0	0	0	0	0	0	0	0	0	0	0	0	0	70 and Older
0	0	1	0	0	0	1	2	0	0	2	0	Ъ	0	0	0	0	0	Д	0	0	0	ь	1	5	Unknown

Breakdown of the Identified Kelationships that Alleged Offenders have with Alleged Victim Children, by Allegation Type JANUARY - MARCH 2018

				Watch Pornography/Live Sex Acts (PERMITING)							Watch Pornography/Live Sex Acts (FORCE)					Watch Pornography/Live Sex Acts (ENCOURAGING)				Voyeurism						Tying/Close Confinement	ALLEGATION TYPE
				7							9					5				10						9	Total Number of Relationship Types Cited for Allegation
Stepfather	Mother	Live-In/Significant Other	Father	No Selection	Stepfather	Other Relative	No Relation	Mother	Grandparent	Aunt/Uncle	Father	Stepfather	No Relation	Mother	Great Aunt/Uncle	Father	Friend	Grandparent	Father	Stepfather	Unknown	No Selection	Brother	No Relation	Father	Aunt/Uncle	Type of Relationship that Offender Has with Alleged Victim(s)
1	1	ь	1	3	ы	1	1	1	1	1	ъ	1	1	1	1	1	1	2	2	5	1	1	1	2	2	2	Number of Referrals in which Relationship Type was Identified
0	0	0	0	0	0	0	0	0	0	0	0	0	0	0	0	0	0	0	0	0	0	0	0	0	0	0	0 to 9 Years
0	0	0	0	0	0	0	0	0	0	0	0	0	0	0	0	0	0	0	0	0	0	0	0	0	0	0	10 to 19 Years
0	1	0	0	1	0	0	0	0	0	0	0	0	0	0	0	0	0	0	0	0	0	0	1	0	0	0	20 to 29 Years
0	0	1	0	0	0	0	1	1	0	1	1	0	0	0	0	0	1	0	0	2	1	0	0	1	0	0	30 to 39 Years
1	0	0	0	1	1	1	0	0	0	0	1	1	1	1	0	1	0	0	1	1	0	0	0	0	1	0	40 to 49 Years
0	0	0	0	1	0	0	0	0	1	0	0	0	0	0	1	0	0	0	1	1	0	1	0	1	0	1	50 to 59 Years
0	0	0	0	0	0	0	0	0	0	0	1	0	0	0	0	0	0	1	0	0	0	0	0	0	0	0	60 to 69 Years
0	0	0	0	0	0	0	0	0	0	0	0	0	0	0	0	0	0	0	0	0	0	0	0	0	0	0	70 and Older
0	0	0	1	0	0	0	0	0	0	0	0	0	0	0	0	0	0	1	0	1	0	0	0	0	1	1	Unknown

JANUARY - MARCH 2018

SECTION III

CRIMES AGAINST CHILDREN DIVISION

ALLEGATION TYPES AND ALLEGED VICTIM CHILDREN &

IDENTIFIED ALLEGED OFFENDER RELATIONSHIPS
WITH ALLEGED VICTIM CHILDREN

ARKANSAS PROSECUTING ATTORNEY'S

Fletcher Long Prosecuting Attorney/1st Judicial Circuit 313 S. Izard Street-P.O. Box 365 Forrest City, AR 72335 (870) 261-1747 FAX (870) 261-1742

Scott Ellington Prosecuting Attorney/2nd Judicial Circuit 511 Union Street, Suite 342 Jonesboro, AR 72401 (870) 972-4779 FAX (870) 972-1700

Henry H. Boyce Prosecuting Attorney/3rd Judicial Circuit Jackson County Courthouse 208 Main Street Suite 31 Newport, AR 72112 (870) 523-7428 FAX (870)523-7433

Matt Durrett Prosecuting Attorney/4th Judicial Circuit 280 North College, Suite 301 Fayetteville, AR 72701 (479) 444-1570 FAX (479) 444-1594

David Gibbons
Prosecuting Attorney/5th Judicial Circuit
100 W. Main Street-4th floor
Russellville, AR 72801
(479) 968-8600 FAX (479) 967-1086

Larry Jegley Prosecuting Attorney/6th Judicial Circuit 224 South Spring Street Little Rock, AR 72201 (501) 340-8000 FAX (501) 340-8049

Teresa Howell Prosecuting Attorney/7th Judicial Circuit 215 E. Highland, Suite 4 Malvern, AR 72140 (870) 337-1468 FAX (870) 337-9441

Christy McQueen Prosecuting Attorney/8th North Judicial Circuit P.O. Box 1216 Hope, AR 71802-1216 (870) 777-0900 FAX (870) 722-2904 Stephanie Black Prosecuting Attorney/8th South Judicial Circuit 400 Laurel Ave. Room 6 Texarkana, AR 71854 (870) 774-1002 FAX (870) 772-9315

Blake Batson Prosecuting Attorney/9th East Judicial Circuit 414 Court Street Arkadelphia, AR 71923 (870) 246-9868 FAX (888) 251-9536

Bryan Chesshir Prosecuting Attorney/9th West Judicial Circuit P.O. Box 158 Nashville, AR 71852 (870) 845-5030 FAX (870) 845-0268

Thomas Deen Prosecuting Attorney/10th Judicial Circuit 506 South Main Street Monticello, AR 71655 (870) 367-9896 FAX (870) 367-9696

Robert Dittrich Prosecuting Attorney/11th East Judicial Circuit 305 S. College-P.O. Box 845 Stuttgart, AR 72160 (870) 673-3048 FAX (870) 673-4431

Kyle Hunter Prosecuting Attorney/11th West Judicial Circuit 101 West Barraque/P.O. Box 9090 Pine Bluff, AR 71611-9090 (870) 541-5387 FAX (870) 536-3613

Daniel Shue Prosecuting Attorney/12th Judicial Circuit 901 South B Street, Suite 209 Fort Smith, AR 72901 (479) 783-8976 FAX (479) 784-1551

David Butler Prosecuting Attorney/13th Judicial Circuit 307 American Road/Room 114 El Dorado, AR 71730 (870) 864-1960 FAX (870) 864-1964

ARKANSAS PROSECUTING ATTORNEY'S

David Ethredge Prosecuting Attorney/14th Judicial Circuit 301 East 6th Street, Suite 170 Mt. Home, AR 72653 (870) 425-2595 (870) 425-2596

Tom Tatum II Prosecuting Attorney/15th Judicial Circuit P.O. Box 1599 Dardanelle, AR 72833 (479) 495-4550 FAX (479) 495-7992

Holly Meyer Prosecuting Attorney/16th Judicial Circuit P.O. Box 996 Heber Springs, AR 72543 (501) 206-2000 FAX (501) 362-9004

Becky Reed McCoy Prosecuting Attorney/17th Judicial Circuit 2407 Taylor Road Searcy, AR 72143 (501) 279-6236 FAX (501) 279-2072

Terri Harris Prosecuting Attorney/18th East Judicial Circuit 501 Ouachita Avenue Hot Springs, AR 71901 (501) 622-3720 FAX (501) 622-3797

Andy Riner Prosecuting Attorney/18th West Judicial Circuit P.O. Box 1721 Mena, AR 71953 (479) 394-1964 FAX (479) 394-6173 Tony Rogers
Prosecuting Attorney/19 - East Judicial Circuit
202 N Springfield/ P.O. Box 536
Berryville, AR 72616
(479) 271-1030 FAX (479) 423-6624

Nathan Smith Prosecuting Attorney/ 19th West Judicial Circuit 100 Northeast A Street Bentonville, AR 72712 (479) 271-1030 FAX (479) 271-1073

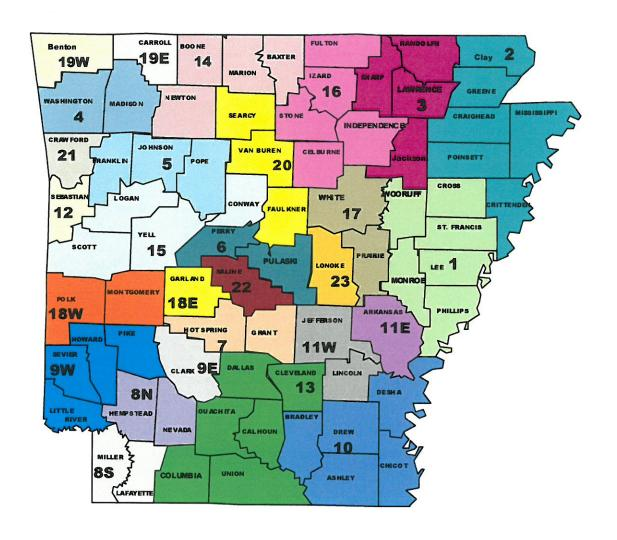
Cody Hiland Prosecuting Attorney/ 20th Judicial Circuit P.O. Box 550 / 609 Locust Street Conway, AR 72033 (501) 450-4927 FAX (501) 450-7607

Marc McCune Prosecuting Attorney/ 21st Judicial Circuit 206 South 3rd Street Van Buren, AR 72956 (479) 474-5000 FAX (479) 471-3256

Ken Casady Prosecuting Attorney/22nd Judicial Circuit 102 S. Main/ Saline County Judicial Building Benton, AR 72015 (501) 315-7767 FAX (501) 315-3171

Chuck Graham Prosecuting Attorney/23rd Judicial Circuit 301 North Center, Suite 301 Lonoke, AR 72086 (501) 676-2807 FAX (501) 676-3044

Arkansas Judicial Districts



Prosecuting Attorney Log JANUARY - MARCH 2018

Cases Summitted to PA (10)	Declined by PA (4)	Charges Filed (4)	Pending (2)		
Sexual Abuse/Rape (10)		Rape (2 Charges)			
	Sexual Indecency with a Minor (2 Charges)				
Judicial District 2					
Cases Summitted to PA (17)	Declined by PA (9)	clined by PA (9) Charges Filed (7)			
Sexual Abuse/Rape (16)		Rape			
Abuse (1)					
		Child Pornography			
Same of the second of the seco	80 - 20 - 20 - 20 - 20 - 20 - 20 - 20 -	Sexual Assault 2nd Degree			
		Medical Neglect (2 Charges)			
Judicial District 3					
Cases Summitted to PA (7)	Declined by PA (1)	Charges Filed (3)	Pending (3)		
Sexual Abuse/Rape (7)		Sexual Assault 3rd Degree			
		Sexual Indecency with a Minor (2 Charges)	Am at		
Judicial District 4					
Cases Summitted to PA (12)	Declined by PA (3)	Charges Filed (6)	Pending (3		
Sexual Abuse/Rape (10)		Rape			
Abuse (2)		Child Pornography			
		Sexual Assault (2 Charges)			
		Medical Neglect (2 Charges)			
Judicial District 5					
Cases Summitted to PA (7)	Declined by PA (1)	Charges Filed (4)	Pending (2)		
Sexual Abuse/Rape (5)		Sexual Assault 2nd Degree			
Physical Abuse (2)		Sexual Assault 3rd Degree			
		Domestic Battery 3rd Degree (2 Charges)			
Judicial District 6					
Cases Summitted to PA (18)	Declined by PA (4)	Charges Filed (10)	Pending (4		
Sexual Abuse/Rape (14)		Rape (3 Charges)			
Physical Abuse (4)		Sexual Assault (2 Charges)			
		Sexual Assault 2nd Degree			
		Medical Neglect (2 Charges)			
		Domestic Battery 2nd Degree (2 Charges)			
Judicial District 7			T		
Cases Summitted to PA (11)	Declined by PA (2)	Charges Filed (5)	Pending (4		
Sexual Abuse/Rape (10)		Rape (2 Charges)			
Abuse (1)		Sexual Indecency with a Minor (2 Charges)			
	1	Domestic Battery	1		

Cases Summitted to PA (6)	Declined by PA (2)	Charges Filed (4)	Pending (0)	
Sexual Abuse/Rape (6)	Decimed by TA (2)	Sexual Assault (2 Charges)	T CHAINS (O	
Sexual Abuse/ Rape (0)		Sexual Assault (2 Charges)		
Judicial District 8 N		Sexual Assualt 21th Degree (2 Gharges)		
	Dealined by DA (3)	Charges Filed (6)	Pending (1	
Cases Summitted to PA (9)	Declined by PA (2)	Charges Filed (6)	Pending (1	
Sexual Abuse/Rape (7)		Rape (2 Charges)		
Physical Abuse (2)		Enviornmental Neglect (2 Charges)		
		Medical Neglect (2 Charges)		
Judicial District 9 W				
Cases Summitted to PA (21)	Declined by PA (6)	Charges Filed (11)	Pending (4	
Sexual Abuse/Rape (18)		Rape (4 Charges)		
Physical Abuse (3)		Sexual Assault 2nd Degree (4 Charges)		
		Enviornmental Neglect (3 Charges)	Territoria de la companiona de la compan	
Judicial District 9 E				
Cases Summitted to PA (15) Declined by PA (4)		Charges Filed (8)	Pending (3	
Sexual Abuse/Rape (13)		Rape (2 Charges)		
Physical Abuse (2)		Sexual Assault 2nd Degree		
		Sexual Assault 3rd Degree (2 Charges)		
		Domestic Battery 2nd Degree (3 Charges)		
Judicial District 10				
Cases Summitted to PA (24)	Declined by PA (6)	eclined by PA (6) Charges Filed (12)		
Sexual Abuse/Rape (22)		Rape (2 Charges)		
Physical Abuse (2)		Sexual Assault 1st Degree (4 Charges)		
		Sexual Indecency with a Minor (3 Charges)		
		Enviornmental Neglect (2 Charges)		
		Domestic Battery		
Judicial District 11 W				
Cases Summitted to PA (5)	Declined by PA (0)	Charges Filed (2)	Pending (3	
Sexual Abuse/Rape (5)		Sexual Assault 2nd Degree (2 Charges)		
Judicial District 11 E				
Cases Summitted to PA (6)	Declined by PA (1)	Charges Filed (2)	Pending (3	
Sexual Abuse/Rape (4)		Sexual Assault 1st Degree		
Physical Abuse (2)		Educational Neglect		
Judicial District 12				
Cases Summitted to PA (22)	Declined by PA (6)	Charges Filed (12)	Pending (4	
Sexual Abuse/Rape (20)		Rape (3 Charges)		
Physical Abuse (2)		Sexual Assault 2nd Degree (3 Charges)		
		Sexual Indecency with a Minor (3 Charges)		
N. 74		Possession of a Controlled Substance (3 Charges)		

Cases Summitted to PA (16)	Declined by PA (3)	Charges Filed (11)	Pending (2)	
Sexual Abuse/Rape (14)		Rape (2 Charges)		
Physical Abuse (2)		Sexual Assault 2nd Degree (4 Charges)		
		Child Pornography		
		Endangering the Welfare of a Minor (3 Charges)		
		Domestic Battery 2nd Degree		
Judicial District 14				
Cases Summitted to PA (22)	Declined by PA (4)	Charges Filed (16)	Pending (2)	
Sexual Abuse/Rape (21)		Rape (4 Charges)	3,-	
Physical Abuse (1)		Sexual Indecency with a Minor (4 Charges)	10-1111	
		Sexual Assault 1st Degree (3 Charges)	33 3753	
		Educational Neglect (2 Charges)		
		Endangering the Welfar of a Minor (3 Charges)		
Judicial District 15		7.00		
Cases Summitted to PA (9)	Declined by PA (0)	Charges Filed (8)	Pending (1)	
Sexual Abuse/Rape (6)		Rape (2 Charges)	, c., a., b.	
Physical Abuse (3)				
Filysical Abuse (5)		Sexual Assault 2nd Degree (4 Charges) Domestic Battery (2 Charges)		
Indiate District 46		Domestic Battery (2 Charges)	11 July 10 Jul	
Judicial District 16				
Cases Summitted to PA (24)	Declined by PA (4)	Charges Filed (17)	Pending (3)	
Sexual Abuse/Rape (21)		Rape (4 Charges)		
Physical Abuse (3)		Sexual Assault 2nd Degree (4 Charges)		
		Child Pornography (2 Charges)		
5-7		Domestic Battery (4 Charges)	31.3 2.23 4.73 4.	
		Endangering the Welfare of a Minor (3 Charges)		
Judicial District 17	0.00			
Cases Summitted to PA (3)	Declined by PA (0)	Charges Filed (2)	Pending (1)	
Sexual Abuse (3)		Sexual Assault (2 Charges)		
Judicial District 18 E				
Cases Summitted to PA (12)	Declined by PA (2)	Charges Filed (8)	Pending (2)	
Sexual Abuse/Rape (10)		Rape (2 Charges)		
Physical Abuse (2)		Sexual Assault (4 Charges)		
		Endangering the Welfare of a Minor (2 Charges)		
Judicial District 18 W				
Cases Summitted to PA (5)	Declined by PA (0)	Charges Filed (3)	Pending (2)	
Sexual Abuse/Rape (4)	Decinica by FA (0)	Sexual Assault (2 Charges)	r chang (2)	
Physical Abuse (1)		Educational Neglect		
Judicial District 19 W		Educational Neglect		
Cases Summitted to PA (4)	Declined by PA (1)	Charges Filed (2)	Pending (1)	
cases summitted to FA (4)	Decimed by PA (1)	Charges Filed (2)	Pending (1)	

Prosecuting Attorney Log JANUARY - MARCH 2018

Cases Summitted to PA (21)	Declined by PA (5)	Charges Filed (12)	Pending (4)
Sexual Abuse/Rape (16)		Rape (2 Charges)	
Physical Abuse (5)		Sexual Assault (4 Charges)	
		Sexual Assault 2nd Degree (3 Charges)	
		Enviornmental Neglect (2 Charges)	
		Domestic Battery	
Judicial District 20		100 mg	
Cases Summitted to PA (15)	Declined by PA (2)	Charges Filed (10)	Pending (3)
Sexual Abuse/Rape (12)		Rape (3 Charges)	
Physical Abuse (3)		Sexual Assault 2nd Degree (3 Charges)	
		Child Pornography (2 Charges)	
		Medical Neglect (2 Charges)	
Judicial District 21			
Cases Summitted to PA (19) Declined by PA (4)		Charges Filed (12)	Pending (3)
Sexual Abuse (17)		Rape (2 Charges)	
Physical Abuse (2)		Sexual Assault 2nd Degree (4 Charges)	
		Child Pornography (3 Charges)	
		Enviornmental Neglect (2 Charges)	
		Domestic Battery 2nd Degree	
Judicial District 22			
Cases Summitted to PA (15)	Declined by PA (2)	Charges Filed (11)	Pending (2)
Sexual Abuse (14)		Child Pornography (2 Charges)	
Physical Abuse (1)		Sexual Indecency with a Minor (3 Charges)	
		Sexual Assault 3rd Degree (3 Charges)	
		Envioronmental Neglect (2 Charges)	
		Domestic Battery 2nd Degree	
Judicial District 23			
Cases Summitted to PA (16)	Declined by PA (2)	Charges Filed (11)	Pending (3)
Sexual Abuse/Rape (14)		Rape	
Physical Abuse (2)		Sexual Assault 2nd Degree (3 Charges)	
		Child Pornography	
		Enviormental Neglect (4 Charges) Possession of a Controlled Substance (2 Charges)	

Total Cases Sumitted:

371

Total Charges Declined: Total Charges Filed 80 219

Total Cases Pending:

72

59% 19%

22%

NOTE: The standard for submitting cases to Prosecuting Attorneys is different than the standard used to determine what cases will actually be prosecuted. The decision to submit a case is made using a preponderance of the evidence standard, the same as is used in civil cases. The decision to actually charge criminally is made using a beyond a reasonable doubt standard; an evaluation which requires significantly more probative evidence than any other standard of proof used in the law.