Special ReportArkansas Legislative Audit

Information Regarding the Arkansas Supreme Court, Court of Appeals, and Circuit Courts

For the Period January 1, 2013 through June 30, 2015



INTRODUCTION

This report is issued to provide information regarding the Arkansas Supreme Court, Court of Appeals, and Circuit Courts (i.e., trial and appellate courts, excluding District Courts). The information provided includes the history of the courts, caseloads, and financial data. Overall, for the period reviewed, annualized revenues for the State's trial and appellate courts totaled \$166.2 million, while annualized expenditures totaled \$201.8 million. The deficit is primarily absorbed at the county level through the counties' general funds.

OBJECTIVES

The objectives of this review were to:

- Provide the structure and history of the Arkansas court system's trial and appellate courts.
- Categorize caseloads by judicial district.
- Describe how funds flow between state government and local governments.
- Compile a listing of revenues by source, by judicial district.
- Provide salary expenditures by judicial district.
- Provide additional county- and state-funded expenditures by judicial district.

SCOPE AND METHODOLOGY

The information provided in the report was obtained from the Arkansas Administrative Statewide Information System (AASIS), Arkansas Code, relevant reports from various state agencies, and information from local government entities that was requested by Arkansas Legislative Audit (ALA) staff. Due to differences in reporting periods, the information for state government is for the fiscal year ended June 30, 2015; the information for local governments is for the calendar year ended December 31, 2014; and the information for prosecuting attorneys is for the calendar year ended December 31, 2013.

The methodology used in conducting this review was developed uniquely to address the stated objectives; therefore, this review was more limited in scope than an audit or attestation engagement performed in accordance with *Government Auditing Standards* issued by the Comptroller General of the United States.

ARKANSAS LEGISLATIVE AUDIT

500 Woodlane Street, Suite 172, Little Rock, AR 72201

Phone: 501-683-8600 • Fax: 501-683-8605

www.arklegaudit.gov

Report ID: SPSA01315 Report Date: December 3, 2015



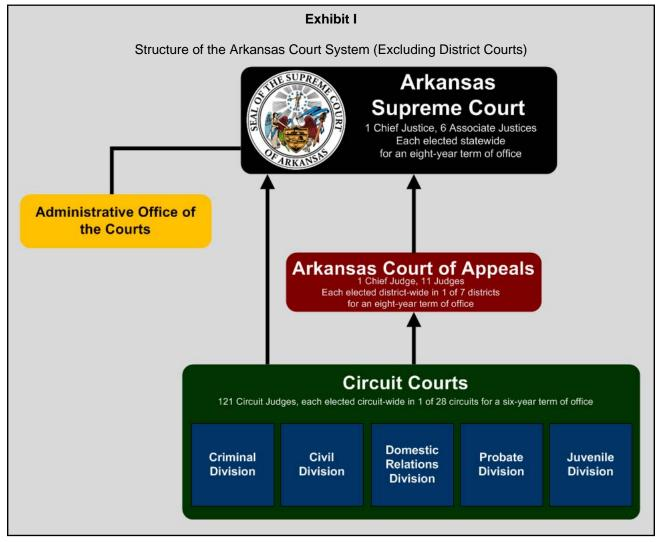
STRUCTURE AND HISTORY OF THE COURTS

The current structure of the Arkansas court system is provided in **Exhibit I**. This report focuses primarily on the trial and appellate court levels of the Arkansas court system.

Arkansas Supreme Court

Approved in the general election of 1924, Amendment 9 to the Arkansas Constitution provided that the Arkansas Supreme Court (Supreme Court) consist of five judges, with two additional judges to be added by the General Assembly if needed. In 1925, the General Assembly added the two judges, bringing the total to seven. This number was later affirmed by Amendment 80 to the Arkansas Constitution, passed in the 2000 general election.

Currently, the Supreme Court is composed of one Chief Justice and six Associate Justices, each of whom is elected to an eight-year term in a non-partisan race. The Supreme Court has statewide appellate jurisdiction (i.e., typically hearing appealed cases that originated in trial courts) and general superintending control over all lower courts of Arkansas (i.e., having authority to make inferior courts act, decide whether to hear an appeal from a lower court, etc.). Additionally, the Supreme Court has original jurisdiction over certain matters as defined by Amendment 80 to the Arkansas Constitution.



Source: Arkansas Administrative Office of the Courts

Arkansas Court of Appeals

The Arkansas Court of Appeals (Court of Appeals) was created when Amendment 58 to the Arkansas Constitution was ratified in 1978. In 1979, the General Assembly provided for the selection of 6 judges, which was increased to 9 in 1995 and then to 12 in 1997. The Court of Appeals hears appeals of civil and criminal cases, and there is a constitutional right to appeal to the Court of Appeals from the Arkansas Circuit Courts, which are discussed below.

Currently, the Court of Appeals is composed of 12 judges, each of whom is elected to an eight-year term in a non-partisan race, similar to the Supreme Court. The State is divided into seven districts for election of these judges.

Arkansas Circuit Courts

Prior to 2001, the State maintained separate courts of law and courts of equity, resulting in confusion regarding proper jurisdiction. Effective July 1, 2001, Amendment 80 eliminated the separate courts of law and equity. As a result, Circuit Courts became the general jurisdiction trial courts for the State, hearing civil and criminal cases not exclusively belonging to another court. Based on its authority over lower courts, the Supreme Court required the Circuit Courts to establish five subject matter divisions in each county: criminal, civil, domestic relations, probate, and juvenile (see **Exhibit I on page 2**).

Currently, the State has 28 judicial districts (see **Exhibit II**) with 121 judges who serve six-year terms and are elected in non-partisan races.

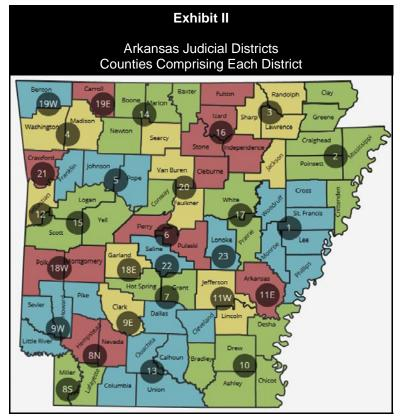
Arkansas District Courts

Even though Circuit Courts are the general jurisdiction courts for the State, some matters are assigned to District Courts. District Courts are limited jurisdiction courts, which means they can only hear certain issues (e.g., traffic violations, civil cases involving contracts or damage to personal property less than \$25,000, etc.). The State's 84 District Courts are served by 110 judges. In 2015, the General Assembly adopted a proposal for an interim study on the financial condition of the District Courts, conducted by the Senate Committee on City, County, and Local Affairs. To avoid duplicating this work, District Courts are not discussed in this report.

State Legal Personnel

Prosecuting Attorneys

The State's 28 prosecuting attorneys, who are state officials, are elected to four



Source: Arkansas Administrative Office of the Courts

¹Often called chancery courts, courts of equity handled lawsuits and petitions requesting remedies other than damages, such as writs, injunctions, and specific performance (http://dictionary.law.com).

-year terms. Each prosecuting attorney serves one judicial district. Detailed revenue and expenditure information for prosecuting attorneys is provided, by judicial district, in **Appendices K** and L.

Deputy prosecuting attorneys provide assistance to, are appointed by, and may be removed by the elected prosecuting attorney. After being traditionally paid by counties, deputy prosecuting attorneys became state employees in 1999, with each county becoming responsible for a portion of the cost of regular salaries and matching benefits as of January 1, 2000. For fiscal year 2015, the State employed 274 full- and part-time deputy prosecuting attorneys spread among the 28 judicial districts.

Public Defenders

Until 1953, appointed public defenders for indigent defendants served without compensation. The entire cost of indigent defense became the responsibility of counties until 1985, when a series of Arkansas Supreme Court cases determined that the State was responsible for paying for the attorneys of indigent defendants, leading to the creation of the Arkansas Public Defender Commission (Commission) in 1993.

Currently, the Commission is responsible for the payment of public defender salaries, support staff, and certain other expenses for indigent defendants, as listed in Ark. Code Ann. § 16-87-212. Public defenders paid by the Commission are either state employee attorneys or contract attorneys. Contract attorneys are needed when multiple defendants are all represented in the same trial by the Commission. Expert witnesses, private investigators, and interpreters for indigent defendants are also paid for by the Commission. For fiscal year 2015, the Commission employed 336 full- and part-time individuals.

Court Administration

Administrative Office of the Courts

The Administrative Office of the Courts (AOC) was established in 1965 as the Arkansas Judicial Department and renamed in 1989. The purpose of the AOC is to provide general support to the judicial branch for all non-judicial business through its four divisions: finance and administration, legal services, court information systems, and court services. These divisions include functions such as human resource management, research and statistics, drug court coordination, court interpretation, court technology administration, management of the Supreme Court Library, and judicial continuing education. Additionally, the following functions and services managed by the AOC are used in Circuit Court proceedings:

- Attorneys Ad Litem State employee or contract attorneys compensated by the State to perform an independent investigation and represent the interests of children in dependency-neglect cases or domestic relations cases.²
- Parent Counsel Contracted attorneys who provide legal representation to indigent parents and custodians in dependency-neglect cases.
- Court Appointed Special Advocates (CASA) Primarily nonprofit entities that recruit, train, and support volunteers to represent the best interests of abused and neglected children in the courtroom and other settings.
- Court Interpreters Individuals who provide interpretation for limited English speakers, hearing-impaired individuals, or mute individuals in the courtroom.

²Dependency-neglect cases typically result when the Department of Human Services is intervening in the treatment of children by a guardian or parent. Domestic relations cases typically arise when custody is an issue (e.g., divorce) and the judge determines that an attorney is needed to protect the rights of the child (see Ark. Code Ann. § 9-13-106).

Other Court Personnel

In addition to the offices described above, many additional parties contribute to the operation of the court system in Arkansas:

- Court Reporters record and create the official transcript of court proceedings, depositions, or administrative hearings. For fiscal year 2015, 127 full- and part-time court reporters were paid from the State's Administration of Justice (AOJ) Fund.
- Trial Court Administrators assist judges in the administration and management of the Circuit Courts. For fiscal year 2015, 136 full- and part-time trial court administrators were paid from the State's AOJ Fund.
- Circuit/County Clerks are elected to two-year terms, and their duties include recording judgments, rules, orders, and other proceedings of the courts.
- Drug Court Juvenile Intake and Probation Officers, who are state employees, and Juvenile Intake and Probation Officers, who are county employees, assist the court with cases involving delinquent juveniles, dependent-neglected juveniles, or families in need of services (e.g., truant, disobedient, or runaway minors). Duties include supervising the case in both judicial and non-judicial matters and could include administering drug screenings to juveniles and families if ordered by the court. Counties receive reimbursement from the State for one-half of juvenile probation and intake officers' county salaries up to \$15,000 per position, as provided under Ark. Code Ann. §§ 16-13-327 16-13-328. During fiscal year 2015, the State employed 15 full- and part-time Drug Court Juvenile Intake and Probation Officers.
- Adult Drug Court Counselors and Probation Officers assist judges in the administration and management of the Drug Courts. For fiscal year 2015, the State employed 163 fulland part-time Adult Drug Court Counselors and Probation Officers.

CASELOAD INFORMATION

Caseload information for the Circuit Courts, public defenders, Court of Appeals, and Supreme Court is presented by judicial district in **Appendix N**. The information for the public defenders, Court of Appeals, and Supreme Court is for fiscal year 2015, and the information for the Circuit Courts is for calendar year 2014.

In addition, per capita caseload (calculated by ALA staff) and caseload count for filed and terminated (i.e., closed) cases in the Circuit Courts are presented by judicial district in **Appendices O and P**, respectively. Per capita caseload (calculated by ALA staff) and caseload count for public defenders are presented in **Appendices Q and R**, respectively.

FLOW OF STATE-LEVEL COURT FUNDING

State-level funding support for operation of the Arkansas courts system comes from a variety of sources, which are discussed in the sections that follow. A chart depicting the flow and amounts of court-related funding can be found in **Appendix A**. Portions of **Appendix A** are also provided as **Exhibits III through VIII.** Overall, for the period reviewed, annualized revenues for the State's trial and appellate courts totaled \$166.2 million, while annualized expenditures totaled \$201.8 million, as shown in **Exhibit IX on page 10**. Due to differences in reporting periods, the information for state government is for the fiscal year ended June 30, 2015; the information provided for local governments is for the calendar year ended December 31, 2014; and the information for prosecuting attorneys is for the calendar year ended December 31, 2013. Further detail is provided in **Appendices B through F.**

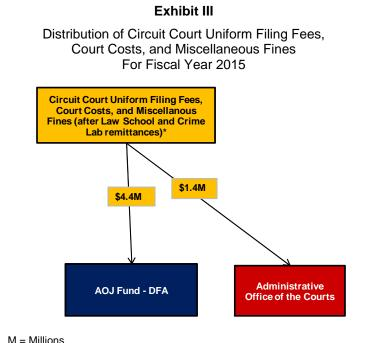
STATE FUNDING FOR COURTS

Uniform Filing Fees and Court Costs

At the various Circuit Courts throughout the State, uniform filing fees and court costs totaling \$165 are collected based on Ark. Code Ann. §§ 21-6-403 and 16-10-305, respectively.

From the collection amount for uniform filing fees (\$150 per filing), \$40 is remitted directly to the Arkansas State Treasurer by the courts and distributed as follows: \$15 is split evenly between the State's two law schools, and \$25 is paid to the State Crime Laboratory. The remaining \$110 of the filing fee and the other filing fees and court reported monthly costs are to Department of Finance and Administration (DFA) and are primarily deposited into the AOJ Fund (see Exhibit III and Appendix A). For fiscal year 2015, these deposits into the AOJ Fund totaled \$4.4 million.

Additionally, Ark. Code Ann. § 21-6-416 requires a \$15 court technology fee per filing, and Ark. Code Ann. § 16-13-704 requires an installment fee of \$5 per month from each person authorized to pay court



AOJ = Administration of Justice Fund, which is administered by the Department of Finance and Administration (DFA)

*From the collection amount for uniform filing fees (\$150 per filing), \$40 is remitted directly to the Arkansas State Treasurer by the courts. Of the \$40, \$15 is split evenly between the State's two law schools, and \$25 is paid to the State Crime Laboratory.

Source: Arkansas Administrative Statewide Information System (AASIS; unaudited by Arkansas Legislative Audit)

fines on an installment basis. All of the court technology fee and one-half of the installment fee collected are deposited into the Judicial Fine Collection Enhancement Fund, a state fund administered by AOC. For fiscal year 2015, these deposits totaled \$1.4 million, as shown in Exhibit III. From revenues deposited into the Fund, AOC is authorized to purchase computer hardware that is made available to designated entities responsible in each county for assisting with the assessment, collection, and reporting of the fines. AOC is also authorized to use the Judicial Fine Collection Enhancement Fund to purchase or develop computer software to provide for the uniform assessment, collection, management, and reporting of fines.

Administration of Justice Fund

Remittances To

Counties are allowed to keep a designated, DFA-certified amount of the uniform filing fee and court costs reported to DFA to fund their county-level administration of justice fund.³ In addition, county treasurers are allowed to keep a commission charge. The following are remitted to DFA by the Circuit Courts and deposited into the AOJ Fund:

Amounts collected in excess of the DFA-certified amount.4

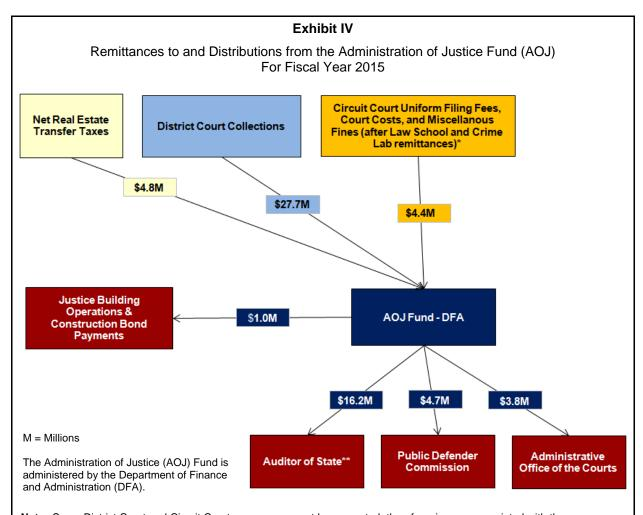
³The designation amount is set forth in Ark. Code Ann. § 16-10-307 and certified by DFA annually.

⁴For example, if the Circuit Clerk collects \$5,500 for the month of July, the County Treasurer takes a 2% commission of \$110; the County's designated amount to retain is \$4,000; and the County Treasurer sends \$1,390 (the net amount collected in excess of the designated amount) to DFA.

 Fees assessed by Circuit Courts under domestic abuse proceedings and court record sealings.

Other miscellaneous fees are remitted by the Circuit Courts to DFA and then deposited into various other funds that do not flow through the AOJ Fund. For example, Judicial Fine Collection Enhancement Fund collections deposited into the Administrative Office of the Courts account by DFA are included in this report because they directly benefit the courts; however, other funds remitted by the courts that do not directly benefit the Circuit Court system are not included in this report. **Appendix F** shows the remittance amounts to the AOJ Fund for the Circuit Courts by judicial district.

In addition to the fees collected by the Circuit Courts, real estate transfer taxes collected at revenue offices across the State are deposited into the AOJ Fund. Also, uniform filing fees and court costs, as well as other miscellaneous fees or fines assessed by District Courts, are deposited into the AOJ Fund (see **Exhibit IV** and **Appendix A**). For fiscal year 2015, the total amounts deposited into the AOJ Fund from net real estate transfer taxes and district court collections were \$4.8 million and \$27.7 million, respectively.



Note: Some District Court and Circuit Court expenses cannot be separated; therefore, income associated with these expenses was included as well so that amounts would not be skewed.

*From the collection amount for uniform filing fees (\$150 per filing), \$40 is remitted directly to the Arkansas State Treasurer by the courts. Of the \$40, \$15 is split evenly between the State's two law schools, and \$25 is paid to the State Crime Laboratory.

**Salary payments and travel reimbursements related to trial court administrators and court reporters became the responsibility of the Administrative Office of the Courts as of fiscal year 2016, pursuant to Act 268 of 2015.

Source: Arkansas Administrative Statewide Information System (AASIS; unaudited by Arkansas Legislative Audit)

Distributions From

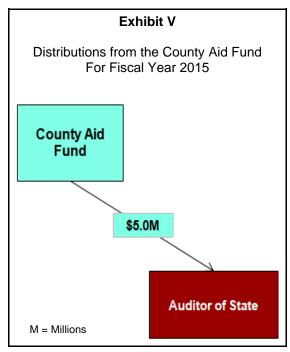
Monthly distributions are made from the AOJ Fund to various other state and non-state entities, as prescribed by Ark. Code Ann. § 16-10-310. Because of past shortfalls in the fund balance, preference has been legislated to pay court reporters, trial court administrators, and the Arkansas District Judges Council at 100% of required funding. In fiscal year 2015, \$16.2 million was paid by the Auditor of State with AOJ funds for court reporter and trial court administrator salaries, benefits, and travel expenditures. Additionally, bond requirements provide for preferential payments to the Justice Building Construction Fund. Distributions outside of these preferential categories are proportionately reduced in equal percentages. Only those distributions from the AOJ Fund associated with the operation of trial and appellate courts in Arkansas are presented in **Exhibit IV on page 7**.

County Aid Fund

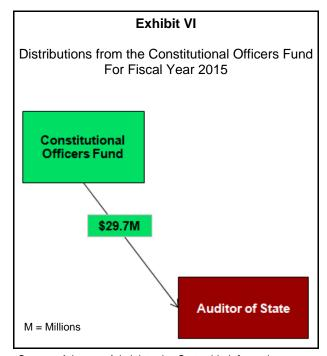
Throughout the year, funds are transferred from the County Aid Fund to the Auditor of State for payment of deputy prosecuting attorney salaries. This amount totaled approximately \$5.0 million in fiscal year 2015 (see **Exhibit V** and **Appendix A**).

Constitutional Officers Fund

Sufficient amounts are transferred from the Constitutional Officers Fund to the Auditor of State to pay salaries, benefits, and travel expenses of judges and salaries and benefits of prosecuting attorneys. In fiscal year 2015, these transfers totaled \$29.7 million, as presented in **Exhibit VI** and **Appendix A**.



Source: Arkansas Administrative Statewide Information System (AASIS; unaudited by Arkansas Legislative Audit)



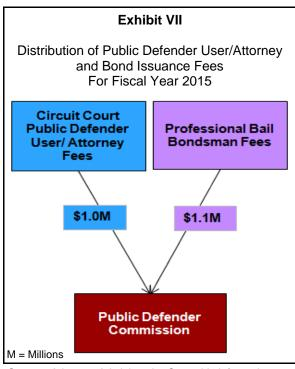
Source: Arkansas Administrative Statewide Information System (AASIS; unaudited by Arkansas Legislative Audit)

Public Defender User/Attorney and Bond Issuance Fees

In addition to funds received from the State Central Services Fund and AOJ Fund, the Public Defender Commission receives fees paid by indigent defendants for the use of public defenders and funds via professional bail bondsman fees, as defined by Ark. Code Ann. § 17-19-301. These amounts were \$1.0 million and \$1.1 million, respectively, for fiscal year 2015 as presented in **Exhibit VII** and **Appendix A**.

State Central Services Fund

In addition to the funds from the AOJ Fund, much of the state-level support of court operations comes from the State Central Services Fund, which is comprised of special revenues, a share of certain fees calculated on general and special revenues, and service charges from agencies with cash funds. The 2015 pertinent distributions in relation to the operation of the trial and appellate courts totaled \$50.4 million, as listed below and shown in **Exhibit VIII on page 10** and **Appendix A**:



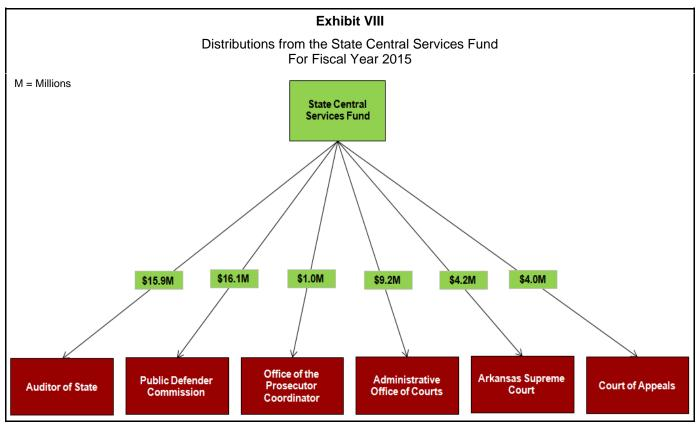
Source: Arkansas Administrative Statewide Information System (AASIS; unaudited by Arkansas Legislative Audit)

- \$16.1 million to the Public Defender Commission.
- \$15.9 million to the Auditor of State.
- \$ 9.2 million to the Administrative Office of the Courts.
- \$ 4.2 million to the Arkansas Supreme Court.
- \$ 4.0 million to the Court of Appeals.
- \$ 1.0 million to the Office of the Prosecutor Coordinator.

Funds from Other Sources

Funds from additional sources flow into the court system to support operations. Some of the major funds include federal grants received by the Department of Human Services (DHS) and AOC, probation and parole fees received by Arkansas Community Correction (ACC), general revenue received by DHS and ACC, and licensing fees received by the Arkansas Supreme Court for attorneys and court reporters. Those relevant amounts are presented in **Appendix A**.

A summary of annualized trial and appellate court-related revenues and expenditures is provided in **Exhibit IX on page 10.**



Source: Arkansas Administrative Statewide Information System (AASIS; unaudited by Arkansas Legislative Audit)

	Exhibit IX						
Annualized Trial and Appella	te Court-Related Revenues and	Expenditures					
Revenues Expenditures							
State	\$ 142,633,153	\$ 132,781,697					
County	18,379,069	64,060,086					
Prosecuting Attorney	5,138,795	4,997,944					
Total	\$ 166,151,017	\$ 201,839,727					

Note: The deficit is primarily absorbed at the county level through the counties' general funds.

Source: Summarized information from Appendices B and C (unaudited by Arkansas Legislative Audit)

COUNTY FUNDING FOR COURTS

Like state-level funding, county-level funding support for operation of the Arkansas courts system comes from a variety of sources. Certain fees that produce this funding support, as established by Arkansas Code, are described below:

- Bail Bond Fee of \$20 is remitted to the Public Defender Commission. Of each \$20 fee, \$3 is remitted quarterly to the county to defray the operating expenses of the public defender office (Ark. Code Ann. § 17-19-301).
- Circuit Court Installment Fees are to be used to fund Circuit Court-related technology and to defray the cost of fine collection (Ark. Code Ann. § 16-13-704).

- Court Costs, Fees, and Fines for the Juvenile Division of the Circuit Court are to be used to provide services and supplies to juveniles at the discretion of the Juvenile Division (Ark. Code Ann. §§ 9-27-367, 16-13-326).
- *Program User Fees* set by Drug Court judges are to be used for the administration of the Drug Court Program (Ark. Code Ann. § 16-98-304).

Additional funding comes from the Court Security Grant Program, which is administered by the AOC to provide financial assistance to local governments for implementation of physical security and emergency preparedness plans for Circuit and District Courts (Ark. Code Ann. § 16-10-1006).

In addition, Ark. Code Ann. § 16-10-307 established county administration of justice funds, which finance the following county agencies and programs with the court costs established in Ark. Code Ann. § 16-10-305:

- Prosecuting Attorney Fund.
- Prosecuting Attorney's Victim-Witness Program Fund.
- Public Defender/Indigent Defense Fund and Public Defender Investigator Fund.
- County Law Library Fund.

County revenues reported to ALA staff totaled \$18.4 million for calendar year 2014. This amount includes \$13.7 million in Circuit Court fines, fees, and costs retained by the counties; \$1.8 million in prosecuting attorney-related fees and costs; and \$1.5 million in fees and costs related to public defenders. Counties reported to ALA staff expenditures totaling \$64.1 million for the same period. This amount includes \$48.1 million in county resources for Circuit Courts, \$12.6 million for prosecuting attorneys, and \$3.2 million for public defender-related costs. Summaries of revenues and expenditures by county are provided in **Appendices I and J**, respectively.

PROSECUTING ATTORNEY FUNDING FOR COURTS

Prosecuting attorney revenues consist primarily of hot check fees allowed by Ark. Code Ann. § 21-6-411 and drug control funds authorized by Ark. Code Ann. § 5-64-505. Also, Ark. Code Ann. § 16-90-307 authorizes the circuit judges of each judicial district to establish a restitution fund to be administered by the circuit judge, prosecuting attorney, or probation agency, whichever the circuit judge designates. The circuit judge may levy additional fines against criminal defendants to be placed in the restitution fund. Application for restitution may be made by victims of crime by written petition to the circuit judges. Ark. Code Ann. § 16-21-151 levied district court costs to be used by prosecuting attorneys for operating victim/witness programs.

Prosecuting attorneys reported total revenues of \$5.1 million and total expenditures of \$5.0 million for the audit period ending December 31, 2013. A summary of revenues and expenditures by judicial district is provided in **Appendices K and L**, respectively.

COURT EXPENDITURES

Court Salary Costs

State salary cost information for the Supreme Court, Court of Appeals, and Circuit Courts is presented in **Appendix G**. Court-related annual salaries and benefits totaled \$114.7 million. The largest amounts include \$24.5 million for prosecuting attorneys (\$4.5 million) and deputy prosecuting attorneys (\$20.0 million), \$22.1 million for circuit judges, and \$20.6 million for the Public Defender Commission.

Court Non-Salary Costs

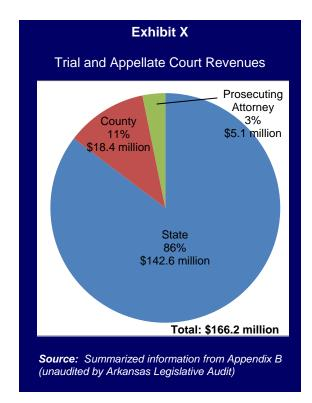
State non-salary cost information per judicial district is presented in **Appendix H**. Annual court costs, excluding salaries, totaled \$18.1 million. This amount includes \$4.4 million for the general operations of the AOC, \$3.2 million for Supreme Court administrative functions, and \$2.1 million for parent counsel services paid for by the AOC.

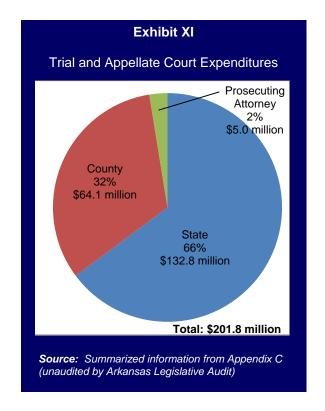
SUMMARY

Overall, trial and appellate court annualized revenues totaled \$166.2 million, including \$142.6 million from state-generated revenues, \$18.4 million from counties, and \$5.1 million from prosecuting attorneys, as shown in **Exhibit IX on page 10**. Annualized expenditures totaled \$201.8 million, including \$132.8 million in state costs, \$64.1 million in county-reported costs, and \$5.0 million from prosecuting attorneys. These amounts are represented by percentage in **Exhibits X and XI**, respectively. The \$35.6 million deficit is primarily absorbed at the county level through the counties' general funds.

Using the 2010 U.S. Census figure of 2.9 million Arkansas residents, the average annualized trial and appellate court revenue per person in the State is \$56.98, while the average annualized cost per person in the State is \$69.22. This information is provided in detail in **Appendix M**.

Annualized trial and appellate court revenues and expenditures totaled \$166.2 million and \$201.8 million, respectively.





APPENDICES

Summary of State, County, and Prosecuting Attorney Revenues and Expenditures

- Appendix A Flow of State-Level Funding for the Arkansas Courts System
- Appendix B Summary of Trial and Appellate Court Annualized Revenues
- Appendix C Summary of Trial and Appellate Court Annualized Expenditures
- Appendix D Summary of Trial and Appellate Court Annualized Revenues by Judicial District
- Appendix E Summary of Trial and Appellate Court Annualized Expenditures by Judicial District

State Revenues and Expenditures

- Appendix F State Revenue Information by Judicial District For the Fiscal Year Ended June 30, 2015
- Appendix G State Salary Expenditures (Including Taxes and Benefits) by Judicial District For the Fiscal Year Ended June 30, 2015
- Appendix H State Non-Salary Expenditures by Judicial District For the Fiscal Year Ended June 30, 2015

County Revenues and Expenditures

- Appendix I Annual Court-Related Revenues by County For Calendar Year 2014
- Appendix J Annual Court-Related Expenditures by County For Calendar Year 2014

Prosecuting Attorney Revenues and Expenditures

- Appendix K Annual Prosecuting Attorney Revenues For Calendar Year 2013
- Appendix L Annual Prosecuting Attorney Expenditures For Calendar Year 2013

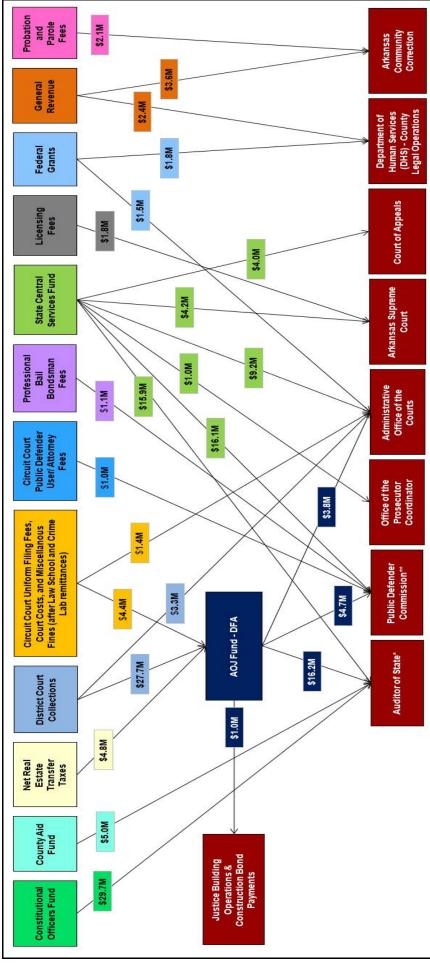
Additional Information

- Appendix M Court-Related Revenues and Expenditures Per Capita
- Appendix N Caseload Information for Circuit Courts, Public Defenders, Court of Appeals, and Supreme Court
- Appendix O Circuit Court Caseload Per Capita For Calendar Year 2014
- Appendix P Circuit Court Caseload Count For Calendar Year 2014
- Appendix Q Public Defender Caseload Per Capita For the Fiscal Year Ended June 30, 2015
- Appendix R Public Defender Caseload Count For the Fiscal Year Ended June 30, 2015



Appendix A

Flow of State-Level Funding for the Arkansas Courts System



M = Millions; AOJ = Administration of Justice Fund, which is administered by the Department of Finance and Administration (DFA)

*Salary payments and travel reimbursements related to trial court administrators and court reporters became the responsibility of the Administrative Office of the Courts as of fiscal year 2016, pursuant to Act 268 of 2015.

**The costs associated with public defenders includes the cost of these employees working in district courts, as well as trial and appellate courts. The revenues, however, were allocated between the circuit and district courts.

Note 1: Some District Court and Circuit Court expenses cannot be separated; therefore, income associated with these expenses was included as well so that expenses would not be skewed.

tax assessments; \$93 thousand transferred from DHS to the Public Defender Commission for Juvenile Ombudsman support; \$48 thousand transferred from the AOJ Fund to the Office of the Prosecutor Coordinator; and \$372 thousand in public defender user/attorney fees from District Court collections. Additionally, the amounts presented are gross of Treasury Service Charges, which are assessed on special revenues such as court costs. These Treasury charges support the Constitutional Officers and State Central Services Funds. Note 2: Amounts less than \$1 million were not included in this chart, including \$80 thousand used for Circuit/County Clerk travel, which comes directly from the DFA Cashier's Office from real estate

Source: Arkansas Code and Arkansas Administrative Statewide Information System (AASIS; unaudited by Arkansas Legislative Audit)

Appendix B

Summary of Trial and Appellate Court Annualized Revenues

Summary of Overall Trial and A For the Fiscal Year End		nues		
State Revenues				
State Central Services Fund		\$	50,480,228	30%
Constitutional Officers Fund			29,723,354	18%
County Aid Fund			5,014,368	3%
Federal Grants			3,327,475	2%
General Revenue			6,536,777	4%
Special Revenues, Fines, and Fees:				
District Court Fines remitted to the State	\$ 30,973,523			
Real Estate Transfer Tax (net)	4,816,384			
Uniform Filing Fees and Miscellaneous Revenues	4,377,562			
Probation and Parole Fees	2,050,010			
Arkansas Bar Licensing Fees	1,828,973			
Judicial Fine Enhancement Fees	1,409,507			
Professional Bail Bondsman Licensing Fees	1,088,760			
Public Defender User and Attorney Fees	1,006,232		47,550,951	29%
Total State Revenues	, ,		142,633,153	86%
County Revenues				
Circuit Court			13,746,001	
Prosecuting Attorney			1,811,559	
Public Defender			1,516,560	
Victim Witness			1,304,949	
Total County Revenues			18,379,069	11%
Prosecuting Attorney Revenues				
Drug Control			2,043,907	
General			1,966,106	
\/iotima \/ociotopoo			917,052	
Victims Assistance				
Other			143,940	
Other Violence Against Women			67,790	00/
Other			· ·	3%
Other Violence Against Women		\$	67,790	3%

Source: Summarized information from Appendices F, I, and K (unaudited by Arkansas Legislative Audit)

Appendix C

Summary of Trial and Appellate Court Annualized Expenditures

State Expenditures			
Supreme Court	\$	8,037,496	4%
Court of Appeals		6,176,673	3%
Circuit Judge		22,301,251	11%
Prosecuting Attorney		4,510,053	2%
Deputy Prosecuting Attorney		19,895,791	10%
Court Reporter		8,954,426	4%
Substitute Court Reporter		312,873	
Trial Court Administrator		7,236,751	4%
Substitute Trial Court Administrator		65,954	
Administrative Office of the Courts		18,097,464	9%
Adult Drug Court Personnel		5,649,966	3%
Public Defender Commission		23,055,053	11%
Office of the Prosecuting Coordinator		1,063,954	1%
Justice Building Bond Payments and Maintenance		1,046,381	1%
County/Circuit Clerk		79,969	
Court Interpreters		369,782	
Other		5,927,860	3%
Total State Expenditures		132,781,697	66%
County Expenditures			
Circuit Court		48,062,323	
Prosecuting Attorney		12,587,193	
Public Defender		3,216,692	
Victim Witness		193,878	
Total County Expenditures		64,060,086	32%
Prosecuting Attorney Expenditures			
General		4,064,078	
Victim/Witness Assistance		828,493	
Violence Against Women		98,062	
Drug Court		7,311	
Total Prosecuting Attorney Expenditures		4,997,944	2%
Total Arkansas Trial and Appellate Court Expenditures	\$	201,839,727	<u>100%</u>
Note: Due to differences in reporting periods, the information for state government is for the			
information provided for local governments is for the calendar year ended December 31, 201 attorneys is for the calendar year ended December 31, 2013.	14; and	the information for p	rosecuting
- The state of the			

Source: Summarized information from Appendices G, H, J, and L (unaudited by Arkansas Legislative Audit)

Appendix D

Summary of Trial and Appellate Court Annualized Revenues by Judicial District

			Prosecuting	
Judicial District	State Revenues	County Revenues	Attorney Revenues	Total Revenues
	Α	В	С	A+B+C
1	\$ 321,745	\$ 809,815	\$ 109,305	\$ 1,240,865
2	1,320,463	2,391,068	182,203	3,893,734
3	479,045	510,283	123,604	1,112,932
4	792,285	1,154,108	76,779	2,023,172
5	627,188	832,618	377,694	1,837,500
6	793,035	722,959	346,651	1,862,645
7	260,199	430,990	102,164	793,353
8-North	192,005	510,926	204,375	907,306
8-South	287,476	500,946	34,178	822,600
9-East	149,942	221,420	67,176	438,538
9-West	221,568	732,229	70,494	1,024,291
10	219,645	709,750	172,685	1,102,080
11-East	88,072	111,979	121,653	321,704
11-West	262,056	663,003	54,616	979,675
12	676,351	657,103	433,300	1,766,754
13	684,253	802,058	240,550	1,726,861
14	425,654	403,123	69,902	898,679
15	459,711	577,606	95,284	1,132,601
16	677,814	1,162,663	96,604	1,937,081
17	326,857	320,947	58,351	706,155
18-East	281,254	367,248	99,220	747,722
18-West	235,670	241,741	36,203	513,614
19-East	160,032	133,233	22,941	316,206
19-West	752,989	987,408	312,649	2,053,046
20	625,512	986,053	568,220	2,179,785
21	284,052	496,879	389,532	1,170,463
22	383,039	534,458	304,677	1,222,174
23	417,746	406,455	367,785	1,191,986
Revenues Not Attributed				
to a Judicial District:				
State Central Services Fund	50,480,228			50,480,228
District Court Fines	30,973,523			30,973,523
Constitutional Officers Fund	29,723,354			29,723,354
County Aid Fund	5,014,368			5,014,368
Real Estate Transfer Tax	4,816,384			4,816,384
Federal Grants General Revenue for State	3,327,475			3,327,475
Match on Federal Grants	2,936,821			2,936,821
Arkansas Bar Licensing Fees	1,828,973			1,828,973
Professional Bail Bondsman	1,020,010			1,020,070
Licensing Fees	1,088,760			1,088,760
Adult Drug Court Personnel	.,,.			,,,,,,,,,,,,,,,,,,,,,,,,,,,,,,,,,,,,,,,
(unallocated)	37,609			37,609
Total Revenues	\$ 142,633,153	\$ 18,379,069	\$ 5,138,795	\$ 166,151,017

Note: Due to differences in reporting periods, the information for state government is for the fiscal year ended June 30, 2015; the information provided for local governments is for the calendar year ended December 31, 2014; and the information for prosecuting attorneys is for the calendar year ended December 31, 2013.

Source: Summarized information from Appendices F, I, and K (unaudited by Arkansas Legislative Audit)

Appendix E

Summary of Trial and Appellate Court Annualized Expenditures by Judicial District

			Prosecuting Attorney	
Judicial District	State Expenditures	County Expenditures	Expenditures	Total Expenditures
	Α	В	С	A+B+C
1	\$ 2,811,896	\$ 1,286,721	\$ 101,681	\$ 4,200,298
2	7,334,396	5,383,738	215,150	12,933,284
3	2,075,542	1,369,278	145,198	3,590,018
4	4,899,402	4,218,718	35,685	9,153,805
5	2,592,553	1,427,938	253,003	4,273,494
6	12,407,473	13,928,111	355,568	26,691,152
7	1,510,720	889,625	207,170	2,607,515
8-North	1,437,343	1,149,914	139,758	2,727,015
8-South	2,195,193	721,173	103,093	3,019,459
9-East	840,516	420,059	128,173	1,388,748
9-West	1,364,582	1,029,490	42,991	2,437,063
10	2,792,067	1,405,689	169,687	4,367,443
11-East	667,587	536,499	119,544	1,323,630
11-West	3,582,487	277,964	40,066	3,900,517
12	4,769,732	3,194,353	379,962	8,344,047
13	3,548,613	2,291,213	299,736	6,139,562
14	2,509,151	2,176,245	55,856	4,741,252
15	2,420,183	1,888,079	88,128	4,396,390
16	2,821,606	1,533,309	82,111	4,437,026
17	1,800,496	1,186,107	40,130	3,026,733
18-East	2,768,789	2,149,916	102,161	5,020,866
18-West	928,503	773,023	33,747	1,735,273
19-East	862,996	686,669	11,808	1,561,473
19-West	3,787,711	6,812,504	102,856	10,703,071
20	3,417,340	2,889,223	513,365	6,819,928
21	1,472,950	1,396,935	387,071	3,256,956
22	2,384,960	2,072,004	351,824	4,808,788
23	1,520,013	965,589	492,422	2,978,024
State-Level Salaries/Support	13,617,603			13,617,603
Taxes/Insurance/Other	16,429			16,429
Unallocable (Note 1)	1,273,535			1,273,535
Benefits	14,784,547			14,784,547
Expenditures Not Attributed				
to a Judicial District:				
Supreme Court	8,037,496			8,037,496
Court of Appeals	6,176,673			6,176,673
Office of Prosecutor Coordinator	1,063,954			1,063,954
Substitute Court Reporters	312,873			312,873
Substitute Trial Court Assistants	65,954			65,954
Court Interpreters	369,782			369,782
Department of Human Services	58,108			58,108
Administrative Office of the				
Courts - Admin General	4,433,562			4,433,562
Justice Building Bond				
Payments and Maintenance	1,046,381			1,046,381
Total Expenditures	\$ 132,781,697	\$ 64,060,086	\$ 4,997,944	\$ 201,839,727

Note 1: The location of some individuals (e.g., no longer employed in their position, name change, nickname, assigned to multiple districts, etc.) could not be determined without significant research.

Source: Summarized information from Appendices G, H, J, and L (unaudited by Arkansas Legislative Audit)

Note 2: Due to differences in reporting periods, the information for state government is for the fiscal year ended June 30, 2015; the information for local governments is for the calendar year ended December 31, 2014; and the information for prosecuting attorneys is for the calendar year ended December 31, 2013.

Appendix F

State Revenue Information by Judicial District – For the Fiscal Year Ended June 30, 2015

	Uniform Filing					
	Fees and					
	Miscellaneous	Public Defender	Judicial Fine			
	Revenues	User and	Collection			
	Collected and	Attorney Fees	Enhancement Fund			
	Remitted to	Remitted to	Fees Remitted to	Adult Drug		
	Administration of	Public Defender	Administrative Office	Court		
Judicial District	Justice Fund	Commission	of the Courts	Personnel		Total
1	\$ 165,623	\$ 20,172	\$ 47,015	\$ 88,935	\$	321,745
2	576,791	147,121	150,957	445,594		1,320,463
3	158,733	30,008	30,018	260,286		479,045
4	328,641	53,667	90,289	319,688		792,285
5	244,136	28,110	43,754	311,188		627,188
6	67,742	72,007	143,942	509,344		793,035
7	94,492	16,500	23,971	125,236		260,199
8-North	20,074	13,139	40,010	118,782		192,005
8-South	72,161	47,737	57,478	110,100		287,476
9-East	15,063	5,250	10,179	119,450		149,942
9-West	85,885	4,632	25,477	105,574		221,568
10	92,248	18,303	31,027	78,067		219,645
11-East	24,609	6,454	12,943	44,066		88,072
11-West	20,705	30,464	36,854	174,033		262,056
12	202,462	54,723	56,751	362,415		676,351
13	129,486	46,572	40,020	468,175		684,253
14	158,347	28,191	74,285	164,831		425,654
15	84,104	8,772	37,741	329,094		459,711
16	245,999	62,353	57,554	311,908		677,814
17	184,516	6,937	42,449	92,955		326,857
17 18-East	· ·					
	112,834	16,821	37,079	114,520		281,254
18-West	66,165	27,340	14,465	127,700		235,670
19-East	52,482	19,443	12,432	75,675		160,032
19-West	359,762	132,122	104,898	156,207		752,989
20	324,332	32,544	66,468	202,168		625,512
21	120,666	24,595	26,540	112,251		284,052
22	145,551	35,039	55,569	146,880		383,039
23	223,953	17,216	39,342	137,235		417,746
Unallocated				37,609		37,609
Total State Revenues Attributed to a Judicial District:						
Adult Drug Court Personnel					\$	5,649,966
Judicial Fine Collection Enhancement Fund						
Fees Remitted to Administrative Office					\$	1,409,507
of the Courts						
Public Defender User and Attorney Fees					\$	1,006,232
Remitted to Public Defender Commission					Ψ	1,000,202
Uniform Filing Fees and Miscellaneous						
Revenues Collected and Remitted to Administration of Justice Fund					\$	4,377,562
	dialal District				^	40.440.00=
Subtotal of State Revenues Attributed to a Ju	dicial District				\$	12,443,267

Appendix F (continued)

State Revenue Information by Judicial District – For the Fiscal Year Ended June 30, 2015

Subtotal of State Revenues Attributed to a Judicial District			\$ 12,443,267
State Revenues Not Attributed to a Judicial District:			
State Central Services Fund remitted to:			
Public Defender Commission	\$	16,161,825	
Auditor of State		15,938,338	
Administrative Office of the Courts		9,151,065	
Arkansas Supreme Court		4,201,000	
Arkansas Court of Appeals		4,038,000	
Office of the Prosecutor Coordinator		990,000	\$ 50,480,228
Constitutional Officers Fund remitted to the Auditor of State			29,723,354
District Court Fines remitted to the Administration of Justice Fund			27,683,980
County Aid Funds remitted to the Auditor of State			5,014,368
Real Estate Transfer Taxes (net) remitted to the Administration of Justice Fund			4,816,384
District Court Fines remitted to Administrative Office of the Courts			3,289,543
State Matching from General Revenue remitted to the Department of Human Service	ces		2,936,821
Federal Grants remitted to the Department of Human Services			1,849,570
Arkansas Bar Licensing Fees remitted to the Arkansas Supreme Court			1,828,973
Federal Grants remitted to the Administrative Office of the Courts			1,477,905
Professional Bail Bondsman Fees remitted to the Public Defender Commission			1,088,760
Total Revenue			\$ 142,633,153

Source: Auditor of State, Administrative Office of the Courts, Public Defender Commission, Arkansas Community Correction, and Arkansas Administrative Statewide Information System (AASIS; unaudited by Arkansas Legislative Audit)

Appendix G

State Salary Expenditures (Including Taxes and Benefits) by Judicial District - For the Fiscal Year Ended June 30, 2015

									-	., , , , , , ,		:
	Total Salaries	,		:		Deputy		·	Adult Drug	Administrative		Sublic Subjectives
	and Benefits	Total	;	Circuit	Prosecuting	Prosecuting	Court	Trial Court	Court	Office of the		Defender
Judicial District	(Note 1) A+B	Salaries A	Total Benefits B	Judges*	Attorneys**	Attorneys**	Reporters	Administrators	Personnel	Courts***	Other***	Commission*
-		\$ 2,605,641		\$ 761,098	\$ 126,120	\$ 380,483	\$ 264,868	\$ 209,665	\$ 88,935		\$ 343,780	\$ 430,692
2		6,734,747		1,573,493	126,120	1,243,232	566,889	571,054	445,594	\$ 254,360	376,533	1,577,472
ო		1,858,998		436,290	126,120	398,892	148,235	118,778	260,286		44,164	253,428
4		4,600,467		1,079,590	123,746	976,594	385,177	297,723	319,688	179,632	269,059	969,258
2		2,358,947		583,202	126,120	387,487	248,299	173,254	311,188		196,345	333,052
9		12,018,616		2,547,612	126,120	2,735,986	1,078,217	801,107	509,344	453,717	720,945	3,045,568
7		1,430,327		290,860	120,160	316,574	109,140	77,311	125.236		152,604	238,442
8-North		1,397,363		374,972	126,120	193,865	112,643	93,642	118,782		34,103	343,236
8-South		1,874,484		498,051	105,729	346,330	169,710	131,448	110,100		159,928	353,188
9-East		752,519		145,430	105,739	112,911		42,467	119,450		58,594	167,928
9-West		1,186,556		293,336	105,739	264,035	102,620	86,336	105,574			228,916
10		2,603,246		729,224	126,120	514,991	308,833	243,588	78,067	94,894	121,935	385,594
11-East		589,536		145,430	126,120	40,194	59,786	48,202	44,066			125,738
11-West		3,305,897		727,155	126,120	669,485	309,743	280,721	174,033	103,412	193,578	721,650
12		4,490,779		802,394	126,120	940,472	346,130	261,870	362,415	301,624	418,232	931,522
13		3,296,369		873,919	153,704	580,678	267,587	269,871	468,175	103,577	37,752	541,106
14		2,291,152		653,546	105,739	427,917	181,147	177,245	164,831	51,162	84,349	445,216
15		2,203,195		437,486	126,120	318,024	298,665	133,514	329,094	78,455	152,555	329,282
16		2,511,334		636,484	126,120	361,080	179,384	161,711	311,908	67,196	350,618	316,833
17		1,628,909		436,290	166,333	320,891	106,944	122,412	92,955		117,601	265,483
18-East		2,578,620		531,410	184,165	426,973	249,673	181,958	114,520	103,566	224,181	562,174
18-West		853,843		145,430	126,120	202,204	72,457	41,390	127,700			138,542
19-East		836,707		145,430	126,120	250,239	17,777	36,956	75,675			184,510
19-West		3,570,750		872,587	156,345	857,881	392,587	267,872	156,207	94,894	201,201	571,176
20		3,162,689		781,886	126,120	647,692	171,967	188,759	202,168	80,383	213,033	750,681
21		1,337,598		290,860	126,120	233,916	115,698	79,757	112,251		111,379	267,617
: 53		2,219,358		581,740	126,120	559,523	228,085	153,325	146,880		33,434	390,251
23		1,387,110		361,046	126,120	245,589	155,326	105,927	137,235		1	255,867
State-Level Salaries/Support		11,610,085		355,854		255,878		44,022	000	6,414,081	543,012	3,997,238
Originocable (Note 2)				100000	111111111111111111111111111111111111111	77	100				T 40	230,231
lotal Salaries Total Benefits		\$ 88,224,883	\$ 14,784,547	\$18,092,105 3,974,541	\$ 3,597,559 912,494	\$15,210,016 4,685,775	\$ 6,647,587 2,043,315	\$ 5,401,885 1,805,709	5,649,966	\$ 9,114,939	\$ 5,158,915 157,313	\$ 19,351,911 1,205,400
Total Salaries and Benefits												
Attributed to a Judicial District	\$ 103,009,430			\$22,066,646	\$ 4,510,053	\$19,895,791	\$ 8,690,902	\$ 7,207,594	\$ 5,649,966	\$ 9,114,939	\$ 5,316,228	\$ 20,557,311
Salaries and Benefits Not Attributed to a Judicial District:				Note 1: Th	e information	presented in	these colu	Note 1: The information presented in these columns represents the individual's entire salary for the year. If an employee channel jobs (i.e. denity presenting afformacts proceeding afformacts) during the year than the entire	s the individu	ial's entire sa	lary for the	/ear. If an
Supreme Court	\$ 4,814,111	\$ 4,321,441	\$ 492,670	year's salary	/ amount is ir	icluded in the	position at	rearly salary amount is included in the position at year-end (i.e., all the salary allocated to the prosecuting attorney	all the salary	allocated to	the prosecut	ng attorney
Court of Appeals	5,604,609	4,968,988	635,621	column).								
Office of the Prosecutor Coordinator	859,616		59,040	Note 2: ⊤	he location c	f some indivi	iduals (e.g.,	The location of some individuals (e.g., no longer employed in their position, name change, nickname,	ploved in the	ir position, n	ame change	nickname,
Substitute Court Reporters Substitute Trial Court Administrators	312,873	512,873		assigned to	multiple distric	sts, etc.) could	d not be dete	assigned to multiple districts, etc.) could not be determined without significant research.	t significant re	search.		
Total Salaries and Benefits	\$ 114.666.593	\$ 98.694.715	\$ 15.971.878									
		ı										

Source: Auditor of State, Administrative Office of the Courts, Public Defender Commission, and Arkansas Administrative Statewide Information System (AASIS; unaudited by Arkansas Legislative Audit)

^{*}Included in the state-level support are recall and special judges.
**These employees work not only in the trial and appellate courts but also in the district courts. However, allocating salary to district versus circuit courts was not feasible.
***These employees for the Administrative Office of the Courts, with the exception of the state-level support,

represent attorney ad litem employees.
****Certain Department of Human Services employees and Juvenile Intake and Probation Officers.

Appendix H

State Non-Salary Expenditures by Judicial District – For the Fiscal Year Ended June 30, 2015

S 206,255 \$ 19,077 \$ 7,231 \$ 599,649 \$ 44,548 \$ 7,167 \$ 228,935 \$ 19,077 \$ 7,231 \$ 599,649 \$ 38,857 \$ 1,339 \$ 354 \$ 1,782 \$ 1,493 \$ 87,997 \$ 1,532 \$ 1,493 \$ 17,802 \$ 1,532 \$ 1,493 \$ 17,802 \$ 1,532 \$ 1,493 \$ 1,532 \$ 1,493 \$ 1,532 \$ 1,493 \$ 1,532 \$ 1,493 \$ 1,532 \$ 1,493 \$ 1,532 \$ 1,493 \$ 1,532 \$ 1,532 \$ 1,493 \$ 1,532 \$ 1,493 \$ 1,493 \$ 1,532 \$ 1,493 \$	Court Trial Court 13,814 \$ 1,708 56,445 2,019 11,075 1,782 8,425 15,051 1,844 3,422 228 4,145 1,296 1,017 1,296 932 49 12,399 49 12,495 1,796 6,897 1,796 6,897 1,161 1,152 1,161 9,403 31,796 24,579 10,226	Confinuing Parent	25 \$ \$ \$ \$ \$ \$ \$ \$ \$ \$ \$ \$ \$ \$ \$ \$ \$ \$ \$	Atto Contr	Contract Attorneys \$ 38,560 \$3,462 66,946 109,581 109,581 1,862 89,207 34,386 79,785 75,152	Services Services Services 17,078 13,594 4,729 7,317 50,742 3,511 1,584 1,700 3,334 7,255	Other 26,690 29,300 12,497 29,300 15,435 14,500 31,019 19,500 19,500 15,872 1,000 20,000 16,186 20,186 20,1
\$ 206,255 \$ 19,077 \$ 7,231 \$ 599,649 44,548 7,167 \$ 7,241 \$ 216,544 2,981 2,521 2,98,935 1,339 3,948 1,121 39,980 3,044 1,807 320,709 1,532 1,588 1,121 3,38 1,725 2,24,93 1,47 1,21 2,22 1,121 3,29 1,121 2,22 1,121 2,22 1,121 2,22 1,121 2,22 1,121 2,22 1,121 2,22 1,121 2,22 1,121 2,22 1,121 2,22 1,121 1,12	55 55 55 55 55 55 55 55 55 55 55 55 55	¹ 8	\$ 25 \$ 60 \$ 75 \$ 75 \$ 75 \$ 75 \$ 75 \$ 75 \$ 75 \$ 7	O Aff C	Agb	Service 1	O
\$ 206,255 \$ 19,077 \$ 7,231 \$ 599,649 216,544 9,981 2,521 238,606 14,359 354 2,469 38,857 1,339 3,044 1,807 320,709 1,532 1,588 87,997 178,026 16,149 1,371 4,32 2,224 13,591 2,514 1,391 2,264 1,121 2,264 1,121 2,264 1,121 2,264 1,121 2,264 1,121 2,264 1,121 1,348 1,221 1,261 1,121 1,329 1,121 1,329 1,122 2,224 1,121 1,221 1	4	₩	25 25 25 25 25 26 26 27 28 27 28 28 29 20 20 20 20 20 20 20 20 20 20	₩		C	
599,649 44,548 216,544 9,981 298,935 1,339 233,606 16,435 39,980 3,044 320,709 1,532 87,997 1,532 87,997 1,532 87,997 1,371 276,590 2,430 278,953 766 252,244 13,591 217,999 14,883 216,988 12,951 310,272 16,140 171,587 2,778 190,169 241 74,660 2,082 26,289 32 26,289 1,171 254,651 10,633 135,352 1,675			-	· ·	53,462 66,946 109,581 10,270 57,480 32,625 1,862 89,207 34,386 79,785 75,152 108,679	13,594 4,729 7,317 50,742 3,511 126,903 4,966 1,584 1,700 3,334 7,255	26,690 29,930 15,435 14,500 31,019 31,019 500 19,500 19,500 1,000 16,186 20,000 16,186 20,000
216,544 9,981 1,339 233,606 16,435 1,339 233,606 16,435 39,980 3,044 320,709 1,532 87,997 178,026 16,480 78,051 12,980 12,981 12				•	66,946 109,581 10,270 57,480 32,625 1,862 89,207 34,386 79,785 75,152 108,679	4,729 7,317 50,742 3,511 1,584 1,700 3,334 7,255	29,930 14,500 31,019 31,019 13,885 20,000 500 19,500 15,872 1,000 16,186 20,000 16,186
298,935 1,339 233,606 16,435 38,857 1,782 80,393 3,044 320,709 1,532 87,997 178,026 16,436 257,590 276,590 277,999 12,951 171,587 2,778 190,169 26,289 32 26,289 32 26,289 135,352 165,903 135,352 16,361 171,587 2,778 190,169 241 254,661 10,633 125,393 275,590 2,082 254,661 10,633 125,393 275,590 2,082 254,661 10,633 125,393 275,590 2,082 254,661 10,633 125,393 275,590 2,082 254,661 10,633 125,393 275,590 2,082 254,661 10,633 125,393 275,590 2,082 254,661 10,633 125,393 275,590 2,082 254,661 10,633 125,393 255,661 10,675 125,390 255,661 10,675 125,590 2,082 253,690 2,082 254,651 10,675 125,390 2,090 2				•	109,581 10,270 57,480 32,625 1,862 89,207 34,386 79,785 75,152 108,679	7,317 50,742 3,511 126,903 4,496 1,584 1,700 3,334 7,255	15,435 14,500 31,019 33,019 13,885 20,000 19,500 15,872 1,000 20,000 16,186
233,606 16,435 38,857 1,782 80,393 4,586 80,393 3,044 320,709 1,532 87,997 1,532 178,959 12,951 276,999 14,883 216,988 12,951 310,272 16,140 171,587 2,778 190,169 241 74,660 2,082 26,289 32 26,289 32 26,289 1,121 254,651 10,633 113,352					10,270 57,480 32,625 1,862 89,207 34,386 79,785 75,152 12,449	50,742 3,511 126,903 4,496 1,584 1,700 3,334 7,255	14,500 31,019 31,019 13,885 20,000 19,500 15,872 1,000 20,000 16,186
388,857 1,782 80,393 4,586 39,980 1,532 87,997 1,532 87,997 1,532 87,997 1,532 78,051 1,371 276,590 2,430 278,953 766 252,244 13,591 217,999 14,883 216,988 12,951 310,272 16,140 171,587 2,778 190,169 2,082 26,289 32 216,961 1,121 254,651 10,633 135,352 1,675					57,480 32,625 1,862 89,207 34,386 79,785 75,152 12,449 108,679	50,742 3,511 126,903 4,496 1,584 1,700 3,334 7,255	31,019 13,885 20,000 500 19,500 15,872 1,000 20,000 16,186
80,393 4,586 39,980 3,044 320,709 1,532 87,997 1,532 178,026 9,671 178,026 12,880 78,051 1,371 276,590 766 257,999 14,883 216,988 12,951 310,272 16,140 171,587 2,778 190,169 241 74,660 2,082 26,289 32 26,289 32 26,289 1,121 254,651 10,633 185,352 1,675		_		m 1000 0 4000	32,625 1,862 89,207 34,386 79,785 75,152 108,679	3,511 126,903 4,496 1,584 1,700 3,334 7,255	13,885 20,000 500 19,500 15,872 1,000 20,000 16,186
39,980 3,044 320,709 1,532 87,997 178,026 9,671 188,821 12,880 78,053 7,66 252,244 13,591 277,999 14,883 216,988 12,951 370,272 16,140 177,587 2,778 190,169 241 74,660 2,082 26,289 32 26,289 32 26,289 1,121 254,651 10,633 135,352 1,675		7		m n u u m 4 w w	1,862 89,207 34,386 79,785 75,152 12,449 108,679	126,903 4,496 1,584 1,700 3,334 7,255	20,000 500 19,500 1,000 20,000 16,183
320, 709 87,997 178,026 188,821 12,880 78,051 276,590 278,953 216,988 12,951 310,272 16,140 171,887 27,999 12,951 14,883 216,988 12,951 14,091 171,887 2,778 190,169 26,289 26,289 32 26,289 32 26,289 32 26,289 32 26,289 32 26,289 32 26,289 32 26,289 32 26,289 32 26,289 32 26,289 32 26,289 32 26,289 32 26,289 32 26,289 32 26,289 36 37 37 37 37 37 37 37 37 37 37		7		m 1000 0 4000	89,207 34,386 79,785 75,152 12,449 108,679	1,26,903 4,496 1,584 1,700 3,334 7,255	22,183
26,597 18,821 18,821 12,880 78,051 276,590 278,953 217,999 217,999 216,988 12,951 310,272 16,140 171,587 27,78 190,169 241 74,660 2,082 26,289 32 26,289 32 216,961 1,121 254,651 165,602 1,675 132,903		7		B (((0 4 0 0)	34,300 79,785 75,152 12,449 108,679	4,490 1,584 1,700 3,334 7,255	15,872 1,000 20,000 16,186 22,183
18,821 12,880 78,051 1,371 276,590 2,430 278,953 766 252,244 13,591 216,988 12,951 310,272 16,140 171,587 2,778 190,169 241 74,660 2,082 26,289 32 26,289 32 216,961 1,121 254,651 10,633 135,352 1,675	-	-		0.400	75,152 12,449 108,679	1,700 1,700 3,334 7,255	20,000 20,000 16,186 22,183
78,051 276,590 278,953 278,963 217,999 216,988 12,951 310,272 16,140 171,587 190,169 241 74,660 2,082 26,289 32 26,289 32 216,961 1,121 254,651 16,502 1,675 185,352 16,503 1,675		-		10 0 4 0 0 v	12,449	3,334	20,000 16,186 22,183
276,590 2,430 278,953 766 252,244 13,591 217,999 14,883 216,988 12,951 310,272 16,140 171,587 2,778 190,169 241 74,660 2,082 26,289 32 216,961 1,121 254,651 10,633 135,362 1,675		7		0400	108,679	3,334 7,255	20,000 16,186 22,183
278,953 766 252,244 13,591 217,999 14,883 216,988 12,951 310,272 16,140 171,587 2,778 190,169 2,082 26,289 32 216,961 1,121 254,651 10,633 135,352 1,675		-			000	7,255	16,186 22,183
252,244 13,591 217,999 14,883 216,988 12,951 310,272 16,140 171,587 2,778 190,169 241 74,660 2,082 26,289 32 216,961 1,121 254,651 10,633 135,352 1,675					1,290		22,183
217,999 14,883 216,988 12,951 310,272 16,140 171,587 2,778 190,169 241 74,660 2,082 26,289 32 216,961 1,121 254,651 10,633 135,352 1,675 132,903					14,342	8,920	
26,289 241 74,660 2,082 26,289 32 216,961 1,121 254,651 10,633 135,352 1,675 132,903					4,563	4,506	2,000
177,587 2,778 190,169 2,082 26,289 32 216,961 1,121 254,651 10,633 135,352 1,675 132,903				42,418	13,546	17,700	30.500
190,169 241 74,660 2,082 26,289 32 216,961 1,121 254,651 10,633 135,352 1,675 132,903	13,606				1,500	4,594	1,400
74,660 2,082 26,289 32 216,961 1,121 254,651 10,633 135,352 1,675 132,903			76,950 53,500		20,997	1,025	23,546
26,289 32 216,961 1,121 254,651 10,633 135,352 1,675 132,903	1,653		4,275 39,490	1,250	9,818	5,270	9,000
24,651 1,121 254,651 10,633 135,352 165,602 1,675 132,903	425 914	,	8,550		9,954	200	4,500
254,651 10,633 135,352 1,675 132,903			36,765		99,010	45,170	20,940
135,352 165,602 132,903	16,607				109,107	35,726	6,004
132,903	1 369	135 21,	71,365 39,490 12,825 29,000	37,703	3,017	6,903 7,093	110 960
707 700 0	413			16.775	4,012	15,270	19,957
State-Level/Nutti-Jurisdiction 2,007,518 27,525				_	70,925	873,374	
	1,456 336	90 00 1	116	114 405			40 000
ditures				P F			3,020
\$ 8,207,484 \$ 234,605 \$ 79,969 \$	263,524 \$ 29,157	\$ 116,000 \$ 2,080,768	,768 \$1,150,070	\$ 1,202,125	\$ 1,231,610	\$ 1,266,132	\$ 553,524
AOC = Administrative Offi	ce of the Courts	uit level and above expe	enditures could no	ot be isolated t	from the distric	t court expenditures	
Justice Building Bond Payments S 1 046,381 Note: The location of some individuals (e.g., no longer employed in their position, name change, nickname, etc.) could not be determined without	individuals (e.g., no lon	ger employed in their po	sition, name cha	ınge, nicknam€	e, etc.) could ne	ot be determined wit	hout
Administration							
ĸ,							
Court Interpreters 369.782							
58,108	dministrative Office of th	e Courts, Public Defend	der Commission,	and Arkansas	Administrative	Statewide Informati	,on
Office of the Prosecutor Coordinator 204,338 system (AASIS; unaudited by Arkansas Legislative Audit)	by Arkansas Legislative	Audit)					

Appendix I

Annual Court-Related Revenues by County – For Calendar Year 2014

		Prosecuting	Public		Total County Revenues
County	Net Circuit Court	Attorney	Defender	Victim Witness	Reported
Arkansas	\$ 41,997	\$ 58,924	\$ 11,057		\$ 111,978
Ashley	66,723	24,616	16,770		108,109
Baxter	116,888	14,190	2,404		133,482
Benton	866,382	56,346	14,178	\$ 50,503	987,409
Boone	118,897		13,762	52,784	185,443
Bradley	50,655		4,614		55,269
Calhoun	16,400		3,485	6,359	26,244
Carroll	96,485		2,099	34,649	133,233
Chicot	31,155		14,169		45,324
Clark	102,497	35,572	33,119	50,232	221,420
Clay	96,815		12,911		109,726
Cleburne	243,801		9,050		252,851
Cleveland	23,458	8,461	1,600		33,519
Columbia	154,327		11,060	29,889	195,276
Conway	212,812		19,632	5,875	238,319
Craighead	303,753	31,568	92,126	56,299	483,746
Crawford	429,199		20,589	47,091	496,879
Crittenden	327,206	160,000	160,000		647,206
Cross	64,383	13,931	10,195	2,507	91,016
Dallas	54,621	13,643	13,581	4,266	86,111
Desha	28,343				28,343
Drew	165,383	208,413	98,909		472,705
Faulkner	856,824				856,824
Franklin	111,608		8,350		119,958
Fulton	82,193	191	10,837		93,221
Garland	156,123	109,494	29,900	71,731	367,248
Grant	108,585	52,459	13,362	27,021	201,427
Greene	290,904	2,818	5,372	1,642	300,736
Hempstead	386,243		43,382	48,312	477,937
Hot Spring	152,330	30,753	19,864	26,616	229,563
Howard	55,299	65,172	9,976	52,335	182,782
Independence	465,438	72,639	30,113		568,190
Izard	77,654		44,226		121,880
Jackson	155,486		18,753		174,239
Jefferson	484,428		66,043	81,370	631,841
Johnson	436,290		3,199		439,489
Lafayette	52,307	11,149	9,620	7,017	80,093
Lawrence	137,050	1,685	1,953		140,688

Appendix I (continued)

Annual Court-Related Revenues by County - For Calendar Year 2014

		Duranantian	D. L.P.		Total County
0	Nat Cinavit Caunt	Prosecuting	Public	Victim Witness	Revenues
County	Net Circuit Court	Attorney	Defender	VICUITI VVIUTESS	Reported \$ 105,881
Lee Lincoln	\$ 105,881 18,719		\$ 12,443		
Little River	38,463	\$ 79,581	10,921	\$ 8,975	31,162 137,940
	65,273	78,373	16,203	4,359	164,208
Logan Lonoke	226,341	116,311	2,695	61,108	406,455
Madison	36,051	110,311	3,516	01,100	39,567
Marion	49,297		5,420		54,717
Miller	273,703		47,132	100,019	420,854
Mississippi	228,988	38,544	57,407	60,729	385,668
Monroe	46,190	50,5-1-1	10,294	00,729	56,484
Montgomery	53,607	772	4,422	8,046	66,847
Nevada	27,704	112	1,830	3,456	32,990
Newton	27,697		1,784	0, 100	29,481
Ouachita	128,862		6,217	19,006	154,085
Perry	8,167		2,656	1,405	12,228
Phillips	421,070	3,240	6,609	,,,,,,	430,919
Pike	236,558	20,098	250	11,494	268,400
Poinsett	453,138	-,	10,847	, -	463,985
Polk	67,546		8,982	98,367	174,895
Pope	205,068	58,730	9,373		273,171
Prairie	26,380	1,080	5,479		32,939
Pulaski	611,916		98,814		710,730
Randolph	104,025		1,961		105,986
Saline	272,660	164,570	26,782	70,445	534,457
Scott	5,625		1,862	7,248	14,735
Searcy	36,844				36,844
Sebastian	349,742	120,652	121,767	64,942	657,103
Sevier	79,926	48,624	8,759	5,798	143,107
Sharp	85,896		3,475		89,371
St. Francis	68,157		8,857		77,014
Stone	121,816		4,705		126,521
Union	127,807	69,598	15,344	94,074	306,823
Van Buren	85,431			6,955	92,386
Washington	995,720	26,709	92,112		1,114,541
White	273,956		5,911	8,141	288,008
Woodruff	30,454	7,777	10,082	186	48,499
Yell	130,381	4,876	11,389	13,698	160,344
Totals	\$ 13,746,001	\$ 1,811,559	\$ 1,516,560	\$ 1,304,949	\$ 18,379,069

Note: County revenues are shown net of reimbursements received from the State.

Source: Unaudited information requested by Arkansas Legislative Audit staff from respective local government entities.

Appendix J

Annual Court-Related Expenditures by County – For Calendar Year 2014

		Prosecuting	Public		Total County Expenditures
County	Circuit Court	Attorney	Defender	Victim Witness	Reported
Arkansas	\$ 470,999	\$ 42,500	\$ 23,000		\$ 536,499
Ashley	239,204	61,132	5,112		305,448
Baxter	731,395	118,629	13,269		863,293
Benton	4,456,660	1,742,579	613,265		6,812,504
Boone	416,380	194,377	11,128		621,886
Bradley	47,115	23,809	5,112		76,036
Calhoun	150,737	3,700	4,150		158,587
Carroll	397,129	239,840	49,701		686,669
Chicot	206,953	51,538	5,112		263,603
Clark	232,247	167,742	20,070		420,059
Clay	283,994	21,575	14,056		319,624
Cleburne	270,868	23,729	26,933		321,530
Cleveland	166,192	14,851	3,204		184,248
Columbia	191,182	45,904	4,847		241,933
Conway	414,913	118,422	18,600		551,935
Craighead	1,136,936	39,594	95,683		1,272,213
Crawford	1,066,087	240,040	90,808		1,396,935
Crittenden	913,857	190,642	198,324		1,302,823
Cross	120,750	16,000	19,000		155,750
Dallas	319,103		10,329		329,432
Desha	159,063	49,532	5,112		213,707
Drew	243,466	209,248	94,181		546,895
Faulkner	1,459,088	657,532	34,611		2,151,231
Franklin	186,400				186,400
Fulton	91,940	28,527	16,065		136,532
Garland	1,722,766	391,772	35,379		2,149,916
Grant	380,970	48,959	14,599	\$ 61,249	505,776
Greene	539,325	97,635	20,000		656,960
Hempstead	699,498	178,677	27,159		905,334
Hot Spring	319,211	38,944	25,694		383,849
Howard	179,691	83,941	12,675	50,829	327,136
Independence	507,179	189,667	31,342		728,188
Izard	178,367	25,429	11,602		215,398
Jackson	255,782	141,800	32,000		429,582
Jefferson	103,569				103,569
Johnson	214,694				214,694
Lafayette	331,586	40,523	10,581		382,690
Lawrence	193,713	70,285	10,440		274,438

Appendix J (continued)

Annual Court-Related Expenditures by County – For Calendar Year 2014

County	Circuit Court	Prosecuting Attorney	Public Defender	Victim Witness	Total County Expenditures Reported
Lee	\$ 107,111	,			\$ 107,111
Lincoln	156,444		\$ 17,950		174,394
Little River	156,209	\$ 39,258	16,500		211,967
Logan	367,461	46,933	15,089		429,483
Lonoke	776,362	171,962	17,266		965,589
Madison	242,672	35,199			277,871
Marion	501,755	79,032	3,017		583,804
Miller	338,483				338,483
Mississippi	1,091,017	130,989	125,694		1,347,700
Monroe	408,485	9,109	15,250		432,843
Montgomery	126,669	68,542	3,717		198,928
Nevada	220,094	18,046	6,439		244,580
Newton	94,110	9,742	3,410		107,263
Ouachita	412,254	75,113	22,656		510,023
Perry	160,371	12,868	1,478		174,717
Phillips	401,884				401,884
Pike	226,246	33,262	8,826		268,334
Poinsett	341,585	101,515	41,317		484,418
Polk	420,163	145,903	8,028		574,095
Pope	813,384	175,797	37,665		1,026,845
Prairie	89,546	34,704	4,807		129,057
Pulaski	10,884,578	2,441,825	426,991		13,753,394
Randolph	345,138	89,358	18,000		452,496
Saline	1,513,135	523,435	35,434		2,072,004
Scott	238,386	24,614	9,600		272,600
Searcy	67,399	34,869	3,947		106,215
Sebastian	2,205,881	889,247	99,225		3,194,353
Sevier	163,289	50,000	8,763		222,052
Sharp	176,477	17,545	18,740		212,762
St. Francis	113,369				113,369
Stone	97,396	19,625	14,640		131,661
Union	430,596	295,510	59,083	\$ 81,800	866,990
Van Buren	475,500	105,212	51,065		631,777
Washington	2,533,971	961,506	445,370		3,940,847
White	813,231	215,834	27,985		1,057,050
Woodruff	55,320	10,147	10,297		75,764
Yell	497,343	111,418	25,300		634,061
Totals	\$ 48,062,323	\$ 12,587,193	\$ 3,216,692	\$ 193,878	\$ 64,060,086

Source: Unaudited information requested by Arkansas Legislative Audit staff from respective local government entities

Appendix K

Annual Prosecuting Attorney Revenues – For Calendar Year 2013

Judicial District	General (Note)	Victim/ Witness Assistance	Drug Control	Violence Against Women	Other	Total PA Revenues by Judicial District
1	\$ 109,305		J			\$ 109,305
2	114,330	\$ 67,873				182,203
3	77,292	46,312				123,604
4	31,107	ŕ	\$ 45,672			76,779
5	36,608	67,086	240,188	\$ 33,812		377,694
6	254,173		92,478			346,651
7	21,100	43,195	37,869			102,164
8-North	53,993		150,382			204,375
8-South	21,534		12,644			34,178
9-East	7,155	4,084	21,959	33,978		67,176
9-West	23,732		46,762			70,494
10	108,505	44,033	20,147			172,685
11-East	74,385	38,974	8,294			121,653
11-West	44,538		10,078			54,616
12	132,239	49,273	216,720		\$ 35,068	433,300
13	86,273	139,900	14,377			240,550
14	58,458				11,444	69,902
15	30,948	64,336				95,284
16	60,107	36,497				96,604
17	58,351					58,351
18-East	32,131		67,089			99,220
18-West	21,787		14,416			36,203
19-East	10,994		11,947			22,941
19-West	58,234		254,415			312,649
20	69,600	118,647	282,545		97,428	568,220
21	168,872		220,660			389,532
22	190,883	70,446	43,348			304,677
23	9,472	126,396	231,917			367,785
Totals	\$1,966,106	\$ 917,052	\$2,043,907	\$ 67,790	\$ 143,940	\$5,138,795

PA = Prosecuting Attorney

Note: General revenues primarily consist of hot check fees (\$1.05 million of the \$1.97 million shown here).

Source: 2013 PA financial audit reports

Appendix L

Annual Prosecuting Attorney Expenditures – For Calendar Year 2013

Judicial District	General	Victim/ Witness Assistance	Violence Against Women	Drug Court	Total PA Expenditures by Judicial District					
1	\$ 101,681				\$ 101,681					
2	178,918	\$ 36,232			215,150					
3	90,745	54,453			145,198					
4	35,685	74.400	ф <u>го</u> ого		35,685					
5 6	120,449 355,568	74,198	\$ 58,356		253,003 355,568					
7	169,914	37,256			207,170					
8-North	139,758	31,230			139,758					
8-South	103,093				103,093					
9-East	74,895	6,432	39,706	\$ 7,140	128,173					
9-West	42,991	-, -	, , , , ,	, -	42,991					
10	117,530	52,157			169,687					
11-East	82,292	37,252			119,544					
11-West	40,066				40,066					
12	379,962				379,962					
13	161,694	138,042			299,736					
14	55,856				55,856					
15	26,209	61,919			88,128					
16	46,591	35,520			82,111					
17	40,130				40,130					
18-East 18-West	102,161 33,747				102,161					
18-vvest 19-East	11,808				33,747 11,808					
19-East 19-West	102,856				102,856					
20	400,829	112,536			513,365					
21	387,071	1 12,000			387,071					
22	295,724	56,100			351,824					
23	365,855	126,396		171	492,422					
Totals	\$ 4,064,078	\$ 828,493	\$ 98,062	\$ 7,311	\$ 4,997,944					
PA = Prosecuting	PA = Prosecuting Attorney									

Source: 2013 PA financial audit reports

Appendix M

Court-Related Revenues and Expenditures Per Capita

			Revenues	Per Person		Expenditures Per Person			
				Prosecuting				Prosecuting	
Judicial	2010	State	County	Attorney	Total	State	County	Attorney	Total
District	Census	Revenues	Revenues	Revenues	Revenues	Expenditures	Expenditures	Expenditures	Expenditures
1	93,718	\$ 3.43	\$ 8.64	\$ 1.17	\$ 13.24	\$ 30.00	\$ 13.73	\$ 1.08	\$ 44.82
2	276,581	4.77	8.65	0.66	14.08	26.52	19.47	0.78	46.76
3	70,645	6.78	7.22	1.75	15.75	29.38	19.38	2.06	50.82
4	218,782	3.62	5.28	0.35	9.25	22.39	19.28	0.16	41.84
5	105,419	5.95	7.90	3.58	17.43	24.59	13.55	2.40	40.54
6	393,193	2.02	1.84	0.88	4.74	31.56	35.42	0.90	67.88
7	50,776	5.12	8.49	2.01	15.62	29.75	17.52	4.08	51.35
8-North	31,606	6.07	16.17	6.47	28.71	45.48	36.38	4.42	86.28
8-South	51,107	5.62	9.80	0.67	16.10	42.95	14.11	2.02	59.08
9-East	22,995	6.52	9.63	2.92	19.07	36.55	18.27	5.57	60.39
9-West	55,309	4.01	13.24	1.27	18.52	24.67	18.61	0.78	44.06
10	76,678	2.86	9.26	2.25	14.37	36.41	18.33	2.21	56.96
11-East	19,019	4.63	5.89	6.40	16.91	35.10	28.21	6.29	69.60
11-West	91,569	2.86	7.24	0.60	10.70	39.12	3.04	0.44	42.60
12	125,744	5.38	5.23	3.45	14.05	37.93	25.40	3.02	66.36
13	114,484	5.98	7.01	2.10	15.08	31.00	20.01	2.62	53.63
14	103,399	4.12	3.90	0.68	8.69	24.27	21.05	0.54	45.85
15	77,044	5.97	7.50	1.24	14.70	31.41	24.51	1.14	57.06
16	100,952	6.71	11.52	0.96	19.19	27.95	15.19	0.81	43.95
17	85,791	3.81	3.74	0.68	8.23	20.99	13.83	0.47	35.28
18-East	96,024	2.93	3.82	1.03	7.79	28.83	22.39	1.06	52.29
18-West	30,149	7.82	8.02	1.20	17.04	30.80	25.64	1.12	57.56
19-East	27,446	5.83	4.85	0.84	11.52	31.44	25.02	0.43	56.89
19-West	221,339	3.40	4.46	1.41	9.28	17.11	30.78	0.46	48.36
20	138,727	4.51	7.11	4.10	15.71	24.63	20.83	3.70	49.16
21	61,948	4.59	8.02	6.29	18.89	23.78	22.55	6.25	52.58
22	107,118	3.58	4.99	2.84	11.41	22.26	19.34	3.28	44.89
23	68,356	6.11	5.95	5.38	17.44	22.24	14.13	7.20	43.57
Totals	2,915,918	\$ 48.92	\$ 6.30	\$ 1.76	\$ 56.98	\$ 45.54	\$ 21.97	\$ 1.71	\$ 69.22

Note: Due to differences in reporting periods, the information for state government is for the fiscal year ended June 30, 2015; the information for local governments is for the calendar year ended December 31, 2014; and the information for prosecuting attorneys is for the calendar year ended December 31, 2013.

Source: United States Census Bureau and unaudited revenue and expenditure data from Appendices D and E.

Appendix N

Caseload Information for Circuit Courts, Public Defenders, Court of Appeals, and Supreme Court

	Circuit Courts Calendar Year 2014			Public Defenders* Fiscal Year 2015	
	Galorida	1001 2014	DHS, FINS,	110001 1001 2010	
			Delinquency,		
Judicial District	Cases Filed	Cases Terminated	Juvenile Cases	Circuit Cases	Total Cases
1	7,959	6,960	195	662	857
2	23,775	19,583	3,123	4,722	7,845
3	5,574	4,412	243	666	909
4	13,498	12,484	592	1,977	2,569
5	7,053	6,889	341	950	1,291
6	31,981	28,009	711	6,088	6,799
7	2,966	2,341	164	1,035	1,199
8-North	2,562	2,205	222	346	568
8-South	3,425	3,270	182	734	916
9-East	1,032	922	85	122	207
9-West	2,886	2,526	47	395	442
10	5,843	5,509	544	500	1,044
11-East	1,496	1,430	49	225	274
11-West	8,115	6,311	1,192	664	1,856
12	13,893	12,091	1,066	1,423	2,489
13	7,485	5,716	615	1,079	1,694
14	5,800	5,455	51	561	612
15	5,615	5,081	154	807	961
16	7,597	6,786	385	627	1,012
17	5,582	5,167	124	374	498
18-East	6,418	5,855	1,626	937	2,563
18-West	1,807	1,498	17	161	178
19-East	1,489	939	38	201	239
19-West	10,663	10,447	519	1,183	1,702
20	9,749	9,118	473	1,032	1,505
21	4,863	5,145	295	685	980
22	5,881	5,625	97	692	789
23	5,355	4,695	68	510	578
Unallocated	0	0	123	730	853
Totals	210,362	186,469	13,341	30,088	43,429

Fiscal Year 2015 - State-Level	Criminal Cases Filed	Civil Cases Filed	Total Cases Filed	Criminal Cases Terminated	Civil Cases Terminated	Total Cases Terminated
Court of Appeals	217	1,333	1,550	105	986	1,091
Supreme Court	168	202	370	94	141	235

DHS = Department of Human Services; FINS = Family In Need of Services

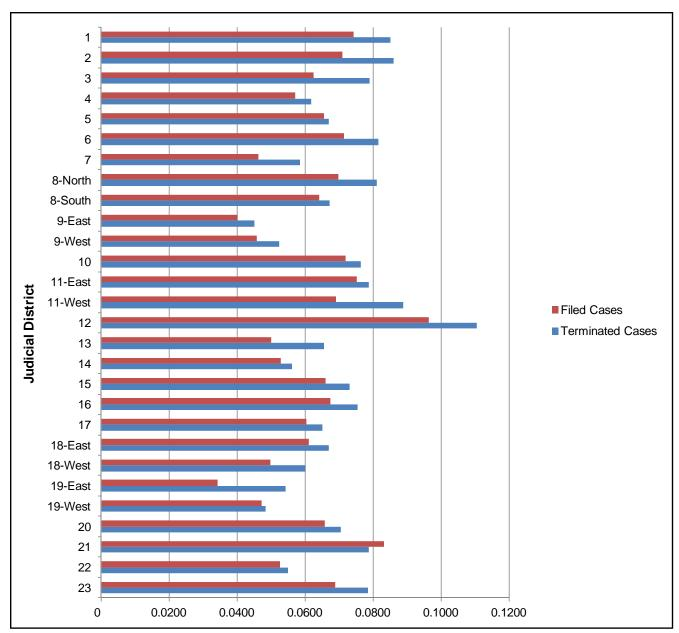
Note: No central repository of information concerning prosecuting attorney caseload information was identified by Arkansas Legislative Audit.

Source: Administrative Office of the Courts and the Public Defender Commission

^{*}District court cases, revocations, defendants appealed, and defendants seeking post-conviction relief were not included in the public defender total because these types of cases were not specifically attributable to the trial and appellate court levels. However, the figures in the chart represent actual defendants represented, not charges or cases filed.

Appendix O

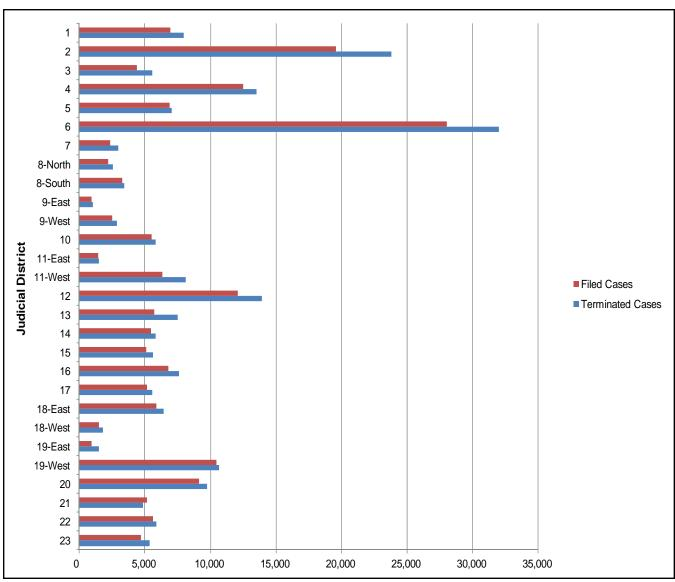
Circuit Court Caseload Per Capita - For Calendar Year 2014



Source: Administrative Office of the Courts and the United States Census Bureau (calculated by Arkansas Legislative Audit staff)

Appendix P

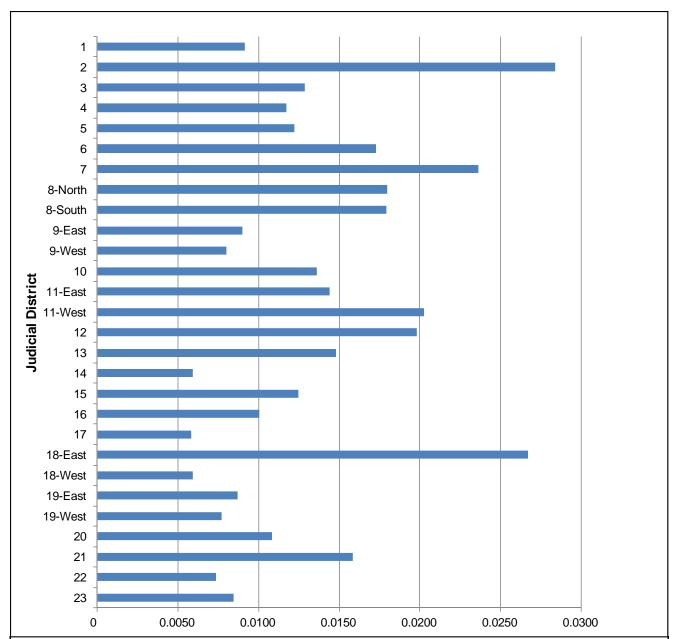
Circuit Court Caseload Count - For Calendar Year 2014



Source: Administrative Office of the Courts

Appendix Q

Public Defender Caseload Per Capita - For the Fiscal Year Ended June 30, 2015

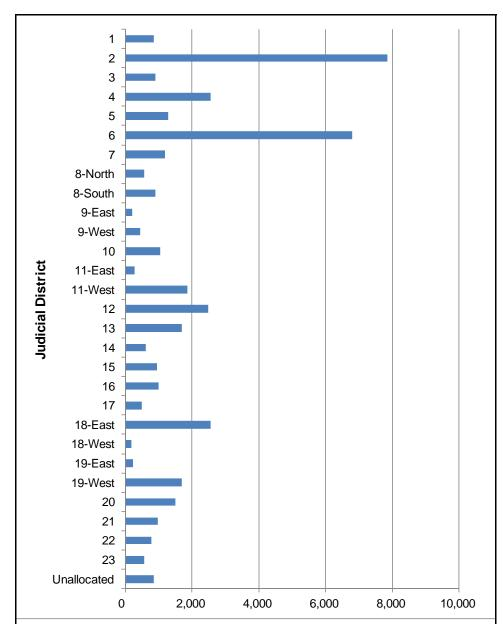


Note: District court cases, revocations, defendants appealed, and defendants seeking post conviction relief were not included in the public defender total because these types of cases were not specifically attributable to the trial and appellate court levels. The figures here represent actual defendants represented, not charges or cases filed.

Source: Public Defender Commission and the United State Census Bureau (calculated by Arkansas Legislative Audit staff)

Appendix R

Public Defender Caseload Count - For the Fiscal Year Ended June 30, 2015



Note: District court cases, revocations, defendants appealed, and defendants seeking post conviction relief were not included in the public defender total because these types of cases were not specifically attributable to the trial and appellate court levels. The figures here represent actual defendants represented, not charges or cases filed.

Source: Public Defender Commission

