

Arkansas Education to Employment Outcomes for Graduates from State-Supported Institutions of Higher Education










Table of Contents

Higher Education Pays	1
Area of Study	3
First Year Arkansas Employment Rates	7
Where to Study	8
Summary	9
Education and Employment Information by Institution	9
Arkansas Northeastern College	10
Arkansas State University Beebe	12
Arkansas State University Jonesboro	15
Arkansas State University Mid-South	22
Arkansas State University Mountain Home	23
Arkansas State University Newport	25
Arkansas Tech University	27
Black River Technical College	34
College of the Ouachitas	36
Cossatot Community College of the U A	38
East Arkansas Community College	40
Henderson State University	41
National Park College	44
North Arkansas College	46
Northwest Arkansas Community College	48
Ozarka College	51
Phillips Community College of the U A	53
South Arkansas Community College	55
Southeast Arkansas College	57
Southern Arkansas University - Magnolia	59
Southern Arkansas University - Tech	62
U A Community College at Batesville	64
U A Community College at Hope	66
U A Community College at Morrilton	68
University of Arkansas Fayetteville	70
University of Arkansas - Fort Smith	78
University of Arkansas - Pulaski Technical College	82

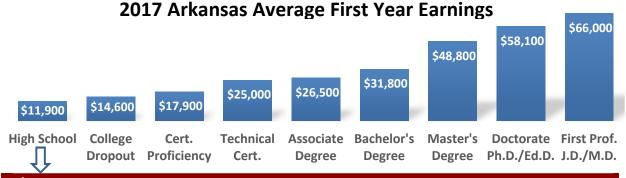
University of Arkansas - Rich Mountain	86
University of Arkansas at Little Rock	87
University of Arkansas at Monticello	94
University of Arkansas at Pine Bluff	98
University of Arkansas for Medical Sciences	01
University of Central Arkansas1	04

2018 Economic Security Report of Employment and Earnings Outcomes of Arkansas's Graduates from State-Supported Institutions of Higher Education

This report provides students, parents, and others with employment, earnings, and other outcome information on graduates of Arkansas's state-supported (public) institutions of higher education. This report is intended to help readers make informed decisions about education and career choices.

Higher Education Pays

Each level of educational achievement provides a boost in earnings power. The various certificate and degree levels are shown below for 2016 Arkansas college graduates, in addition to 2016 high school graduates who did not attend and students who attended college in 2016 for one year or less and dropped out without graduating. 2017 calendar year Arkansas earnings are averaged for the chart.



\$11,900 earned in a year might sound like a lot of money... BUT RESEARCH SHOWS ..

A single adult in Arkansas needs to make \$21,600 each year just to cover all their expenses.

How Long Does College Take To Complete?

Certificates of Proficiency: six months to one year

Technical Certificates: one to two years

Associate Degrees: two to three years

Bachelor's Degrees: four to six years

Master's Degrees: five to eight years

Research and Education Doctors: eight to ten years

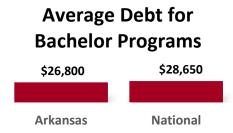
Lawyers and Medical Doctors: seven to fourteen years



Arkansas Cos of Living	Single	Family two workers
Per Hour	\$10.40	\$11.75
Per Year	\$21,600	\$48,800
House 🕼	\$6,200	\$8,500
Car 🚗	\$4,300	\$9,400
Food	\$3,000	\$6,800
Medical 👍	\$2,300	\$6,800
Childcare 供	\$0	\$5,000
Other 🕕	\$2,700	\$4,800
Taxes 🗐	\$3,100	\$7,500

Consider the Costs

The U.S. Department of Education, National Center for Education Statistics, Integrated Postsecondary Education Data System (IPEDS) reports the average debt for bachelor's programs for all 50 states. The graphic compares the debt for Arkansas bachelor's program graduates to the national average.



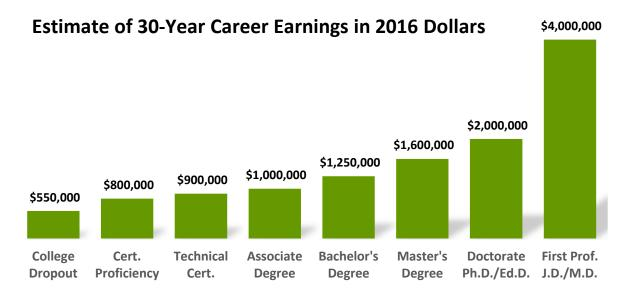
Attending an institution of higher education requires paying for tuition and fees, in addition to standard costs associated with living expenses, such as room and board.



A number of grants, scholarships, and loan programs are available for students to utilize. It is important to understand the costs and compare to the expected earnings for the career that follows graduation.

Recognize the Rewards

A **conservative estimate** for differences in career earnings can be calculated by multiplying the average earnings in the fifth year after graduation by 30 years of wages. **Compare to the cost of college above.**



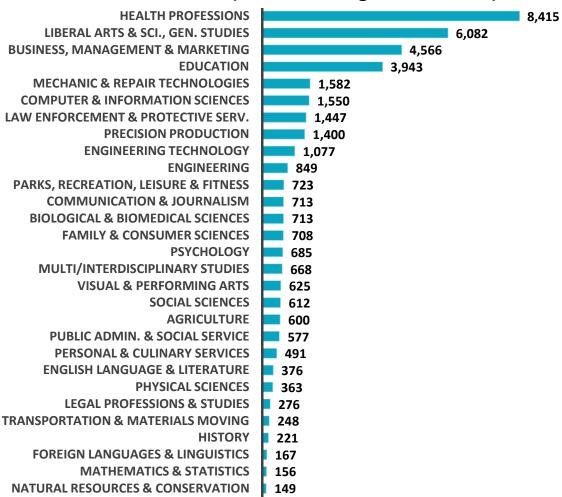
These career earnings estimates are averages for all subject areas. There can be a wide variation in the expected earnings for different programs within the same degree. **Area of study is an important factor.**



Area of Study

In most cases, what you study matters more than where you study. While choice of college and major should be driven by personal interest and other factors, understanding the program choices and earnings of recent graduates can help students select a program that best meets their career goals.





Studies of **Health Professions** are the most popular over all degree areas as well as being the most popular choice for **Certificates of Proficiency**, **Technical Certificates**, and **First Professional degrees**.

The category **Liberal Arts & Sciences**, **General Studies** reflects the most common choice for the **Associate (two-year) degrees**, allowing students to pursue their Bachelor's (four-year) degree in the specialized area of study (major subject) of their choice.

The most common Bachelor's degree programs are in Business, Management, and Marketing.

Education is the most common choice for **Master's Degrees**, **Specialists**, and **Doctoral programs** (not including First Professional degrees of health and legal).

The most popular choice does not always have the highest average earnings. The next section of the report combines the area of study with the education level to evaluate the first-year earnings details.

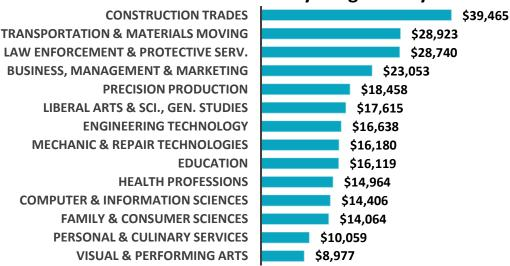
Combining Wages, Education Level, and Area of Study

Understanding that each level of educational achievement provides a boost in earnings power and that the area of study is an important factor for earnings outcomes, the first-year earnings for each combination of degree program and area of study are detailed in this report.

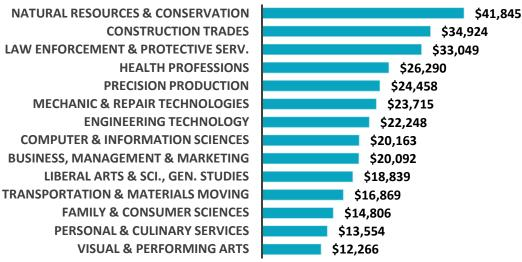
The two academic years of higher education graduates in 2015 and 2016 were compiled and the associated first-year earnings for calendar years 2016 and 2017 were averaged for this 2018 report. All 2015 and 2016 graduates were included in these calculations. When students received multiple degrees, only the highest degree was included in the wage calculations.

Note that some graduates remain enrolled after graduation to reach their additional educational goals. Some first-year earnings after graduation may be from a part-time job and not from the beginning of a professional career. Graduates still enrolled to earn a Master's or Doctorate degree may not earn much money in the year following their Bachelor's degree graduation while they continue their education.

Arkansas Certificate of Proficiency Programs by First-Year Earnings



Arkansas Technical Certificate Programs by First-Year Earnings



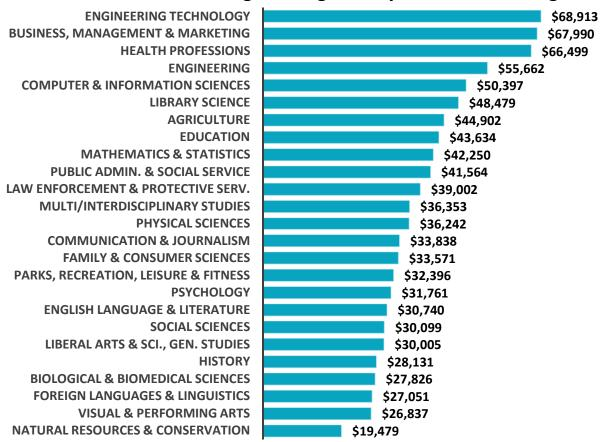
Arkansas Associate Degree Programs by First-Year Earnings



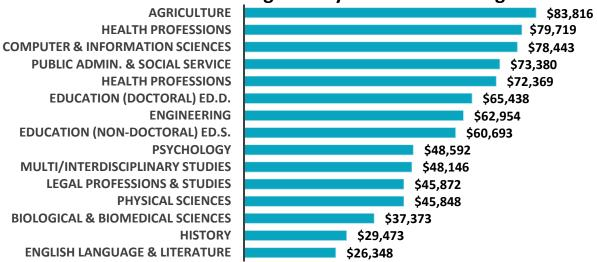
Arkansas Bachelor's Degree Programs by First-Year Earnings



Arkansas Master's Degree Programs by First-Year Earnings



Arkansas Doctoral Programs by First-Year Earnings

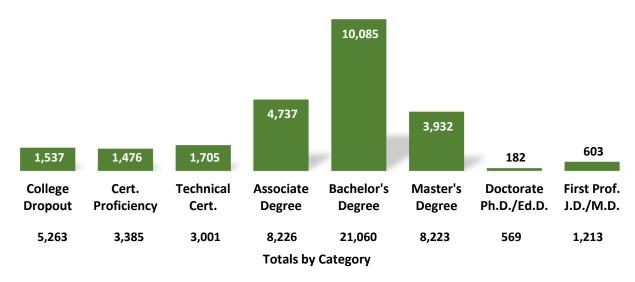


The Education Specialist degree, Ed.S., is included, though it is less than Education doctorate, Ed.D. Medical doctors who have residency requirements upon graduation may earn significantly less in their first-year after graduation than they will earn by the fifth or tenth year of their professional careers.

First Year Arkansas Employment Rates

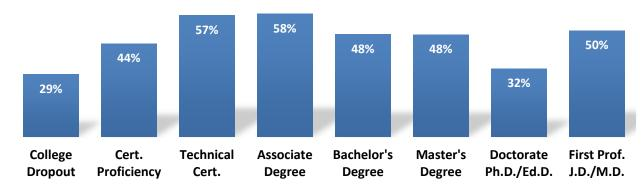
Earnings reported to the Arkansas Department of Workforce Services are quarterly totals, which do not include the hourly wage or the part-time/full-time status. Graduates still enrolled as students were also excluded. To estimate the number (#) and percentage (%) of full-time workers in the first year following graduation, a minimum 2017 total of \$13,260 with wages reported in all four quarters was required. \$13,260 represents full-time employment of at least 30 hours per week for 52 weeks at \$8.50 per hour.

2017 First Year Full-Time Employment # Reported in Arkansas



Additional employed graduates who do not report to the Arkansas Department of Workforce Services include federal employees, military, many self-employed, and anyone employed outside of Arkansas. Because of these other employment potential situations, these percentages should not be used to calculate unemployment rates.

2017 First Year Full-Time Employment % Reported in Arkansas



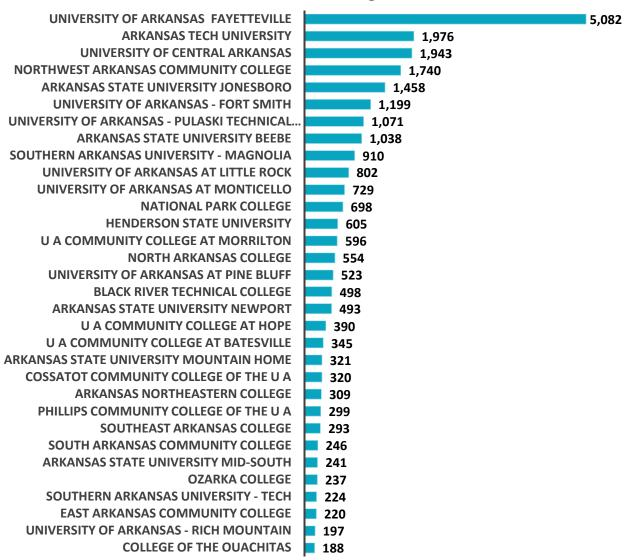
The employment rates are also impacted by the diversity of students in higher education. Besides Arkansas residents, many college students are from other states and from other countries. Upon completing their degrees, they may return to their communities outside of Arkansas to work.



Where to Study

The choice of college or university is dependent upon many factors, such as cost, location, financial aid, community, activities, friends, and family advice. In some cases, only one institution in the state may offer the program that you wish to study, especially if you choose to continue into graduate school. Below are the counts for 2017 First Time In College designations by the institutions of higher education.

2017 First Time In College Counts



Summary

The cost to obtain any of the certificates or degrees highlighted in this report at an Arkansas public postsecondary institution is significantly lower than the hundreds of thousands or millions of dollars in additional average career earnings.

Although each graduate's success will reflect a variety of factors such as the local job market, where they choose to live, what area they choose to study, and other factors, this report provides valuable information as students and parents consider education and career choices.

Education and Employment Information by Institution

As specified in Arkansas Act 852 of 2015, information detailing the areas of study for each certificate and degree at each state-supported institution in Arkansas is also included in this 2018 report. Students who were still enrolled in higher education during 2017 after their graduation were excluded from the full-time employment calculations.

The Arkansas wages data used for this report do not include employment outside of Arkansas, federal or military jobs, or any employed Arkansans who are not reported to Arkansas unemployment insurance.

Included for each institution is the data for economic outcomes at the degree level for all programs. The detailed program reports by area of study correspond to the Classification of Instruction Programs (CIP) codes.

A minimum of eleven graduates from 2015 and 2016 degree programs and a minimum of three full-time employed in Arkansas in 2016 and 2017 were required to present the data in this report. This report has been prepared in accordance with specifications of Arkansas Act 852 of 2015. The electronic version of this report will be revised continually as data is available.

For the latest edition: www.dws.arkansas.gov/news-info/dws-pub/

As a reminder, earnings reported to the Arkansas Department of Workforce Services are quarterly totals, which do not include the hourly wage or the part-time/full-time status. To estimate the number, percentage, and average wages of full-time workers in the first year following graduation, a minimum annual wage of \$13,260 and a requirement of wages reported in all four quarters of a calendar year were used. Graduates who remained enrolled in 2017 were excluded from full-time employment.

In order to satisfy the Act 852 requirement for the top twenty-five percent of certificates and degrees and the bottom ten percent of certificates and degrees by state-supported institution of higher education, all of the certificates and degrees have been supplied in this report.

The institutions are listed in alphabetical order on the pages which follow, and the Table of Contents at the beginning of the report includes a list of the institutions with the beginning page number.



Arkansas Northeastern College - 2018 Economic Security Report

	2015 and	2015 and 2016		16 2016 and 2017 First Year Employment Reported i				
Certificates of Proficiency	Grad	luates	% Employed	Average	% Full-Time	Full-Time Avg.		
	ALL AREAS OF STUDY	313	79%	\$23,707	43%	\$40,133		
CONSTRUCTION TRADES								
CONS	TRUCTION TRADES (46.0000)	50	80%	\$43,445	54%	\$57,836		
HEALTH PROFESSIONS								
Emergency Medical Technology,	Technician (EMT Paramedic) (51.0904)	28	86%	\$35,065	58%	\$56,643		
Nursing Assistant/Aide and Patient	Care Assistant/Aide (51.3902)	142	84%	\$12,599	36%	\$20,114		
Phlebotomy Techn PRECISION PRODUCTION	ician/Phlebotomist (51.1009)	50	64%	\$13,205	29%	\$21,866		
Welding ⁻	Technology/Welder (48.0508)	18	89%	\$42,627	64%	\$47,992		
	2015 and	2016	2016 and 2017	' First Year En	nployment Repo	rted in Arkansas		
Technical Certificates	Grad	luates	% Employed	Average	% Full-Time	Full-Time Avg.		
	ALL AREAS OF STUDY	117	81%	\$29,949	57%	\$35,907		
HEALTH PROFESSIONS								

	2015 and 2016 2016 and 2017 First Year Employment		mployment Repo	t Reported in Arkansas	
Technical Certificates	Graduate	% Employed	Average	% Full-Time	Full-Time Avg.
ALL AREAS OF S	STUDY 11	81%	\$29,949	57%	\$35,907
HEALTH PROFESSIONS					
Dental Assisting/Assistant (51)	.0601) 20	90%	\$21,761	71%	\$25,784
Emergency Medical Technology/Technician (EMT Param (51.	nedic) 10 .0904)	81%	\$44,991	43%	\$57,001
Licensed Practical/Vocational Nurse Training (51.	.3901) 48	85%	\$28,089	67%	\$30,810
MECHANIC & REPAIR TECHNOLOGIES					
Heating, Air Conditioning, Ventilation and Refriger Maintenance Technology/Technician (47.		82%	\$35,090	53%	\$50,190



Arkansas Northeastern College - 2018 Economic Security Report

	2015 and 20	16	2016 and 2017	First Year E	mployment Repo	rted in Arkansas
Associate Degrees	Graduat	tes	% Employed	Average	% Full-Time	Full-Time Avg.
ALL AREAS OF S	STUDY 2	19	82%	\$37,267	65%	\$51,624
BUSINESS, MANAGEMENT & MARKETING						
Business/Commerce, General (52	.0101)	16	100%	\$20,801	60%	\$26,545
EDUCATION						
Early Childhood Education and Teaching (13	.1210)	14	93%	\$13,428	60%	\$17,179
ENGINEERING TECHNOLOGY						
Metallurgical Technology/Technician (15	.0611)	25	92%	\$80,868	86%	\$93,218
HEALTH PROFESSIONS						
Registered Nursing/Registered Nurse (51	.3801)	51	84%	\$51,251	81%	\$53,137
LAW ENFORCEMENT & PROTECTIVE SERV.						
Criminal Justice/Police Science (43	.0107)	11	64%	\$18,765	43%	\$19,613
LIBERAL ARTS & SCI., GEN. STUDIES						
General Studies (24	.0102)	68	76%	\$19,951	49%	\$30,134



2015 and 2016		6 2016 and 2017 First Year Employment Reported in A			
Certificates of Proficiency	Graduates	% Employed	Average	% Full-Time	Full-Time Avg.
ALL AREAS OF STU	DY 304	80%	\$16,482	48%	\$27,350
ENGINEERING TECHNOLOGY					
Computer Technology/Computer Systems Technology (15.120)2) 22	82%	\$21,811	50%	\$34,316
FAMILY & CONSUMER SCIENCES					
Child Care Provider/Assistant (19.070	09) 11	100%	\$15,156	78%	\$18,329
HEALTH PROFESSIONS					
Emergency Medical Technology/Technician (EMT Paramed) (51.090	=	96%	\$23,798	73%	\$29,852
Nursing Assistant/Aide and Patient Care Assistant/Aide (51.390	02) 12	92%	\$11,764	27%	\$23,120
MECHANIC & REPAIR TECHNOLOGIES					
Autobody/Collision and Repair Technology/Technician (47.060	03) 13	62%	\$31,566	67%	\$31,566
Automobile/Automotive Mechanics Technology/Technicia (47.060		92%	\$15,128	50%	\$21,608
Electrical/Electronics Equipment Installation and Repair, General (47.010)		90%	\$12,815	46%	\$19,663
PRECISION PRODUCTION					
Welding Technology/Welder (48.050	08) 136	74%	\$13,206	40%	\$27,721







	2015 and 2016		7 First Year Eı	mployment Reported in Arkansas	
Technical Certificates	Graduates	% Employed	Average	% Full-Time	Full-Time Avg.
ALL AREAS OF STU	DY 350	83%	\$21,981	59%	\$30,148
HEALTH PROFESSIONS					
Health Information/Medical Records Technology/Technicia (51.070)		67%	\$21,416	52%	\$25,177
Health/Medical Preparatory Programs, Other (51.119	99) 36	89%	\$14,119	25%	\$20,593
Licensed Practical/Vocational Nurse Training (51.390)1) 35	97%	\$33,649	88%	\$33,166
LIBERAL ARTS & SCI., GEN. STUDIES					
Liberal Arts and Sciences/Liberal Studies (24.010	01) 101	75%	\$17,091	51%	\$25,924
MECHANIC & REPAIR TECHNOLOGIES					
Automobile/Automotive Mechanics Technology/Technicia (47.060		76%	\$24,029	64%	\$30,331
Diesel Mechanics Technology/Technician (47.060)5) 28	100%	\$25,801	70%	\$32,289
PRECISION PRODUCTION					
Welding Technology/Welder (48.050	08) 48	81%	\$22,666	54%	\$27,028



	d 2016	2016 and 201	7 First Year Er	mployment Repo	nployment Reported in Arkansas	
Associate Degrees Gra	duates	% Employed	Average	% Full-Time	Full-Time Avg.	
ALL AREAS OF STUDY	1,002	76%	\$20,061	54%	\$31,371	
BUSINESS, MANAGEMENT & MARKETING						
Business/Commerce, General (52.0101)	114	78%	\$22,796	64%	\$26,545	
EDUCATION						
Junior High/Intermediate/Middle School Education and Teaching (13.1203)	28	82%	\$11,965	43%	\$25,522	
ENGINEERING TECHNOLOGY						
Computer Technology/Computer Systems Technology (15.1202)	32	78%	\$28,867	65%	\$37,950	
Drafting and Design Technology/Technician, General (15.1301)	25	80%	\$28,732	67%	\$35,667	
HEALTH PROFESSIONS						
Health/Medical Preparatory Programs, Other (51.1199)	110	63%	\$13,924	31%	\$27,571	
Veterinary/Animal Health Technology/Technician and Veterinary Assistant (51.0808)	21	100%	\$23,160	75%	\$25,340	
LAW ENFORCEMENT & PROTECTIVE SERV.						
Criminal Justice/Safety Studies (43.0104)	40	80%	\$20,060	56%	\$34,324	
LIBERAL ARTS & SCI., GEN. STUDIES						
General Studies (24.0102)	208	76%	\$15,933	44%	\$29,549	
Liberal Arts and Sciences/Liberal Studies (24.0101)	194	75%	\$13,792	46%	\$23,304	
MECHANIC & REPAIR TECHNOLOGIES						
Heavy/Industrial Equipment Maintenance Technologies, Other (47.0399)	66	94%	\$31,627	76%	\$35,684	
Vehicle Maintenance and Repair Technologies, Other (47.0699)	51	65%	\$36,829	59%	\$39,921	
PRECISION PRODUCTION						
Welding Technology/Welder (48.0508)	17	88%	\$25,904	63%	\$34,076	



	2015 and 2016		2016 and 2017 First Year Employment Reported in Arkansas			
Associate Degrees	Grad	uates	% Employed	Average	% Full-Time	Full-Time Avg.
ALL AREAS OF	STUDY	495	76%	\$28,336	63%	\$43,878
HEALTH PROFESSIONS						
Physical Therapy Technician/Assistant (51	0806)	48	92%	\$40,053	75%	\$43,607
Registered Nursing/Registered Nurse (51	3801)	135	73%	\$47,047	64%	\$53,127
LIBERAL ARTS & SCI., GEN. STUDIES						
General Studies (24	1.0102)	46	80%	\$26,216	70%	\$31,748
Liberal Arts and Sciences/Liberal Studies (24	1.0101)	243	74%	\$14,790	43%	\$29,415



	d 2016	2016 and 2017 First Year Employment Reported in Arkans			
Baccalaureate Degrees Gra	duates	% Employed	Average	% Full-Time	Full-Time Avg.
ALL AREAS OF STUDY	3,263	71%	\$29,899	53%	\$37,693
AGRICULTURE					
Agribusiness/Agricultural Business Operations (01.0102)	114	71%	\$36,330	53%	\$42,790
Animal Sciences, General (01.0901)	32	72%	\$19,862	36%	\$32,857
Plant Sciences, General (01.1101)	33	67%	\$31,054	59%	\$34,193
BIOLOGICAL & BIOMEDICAL SCIENCES					
Biology/Biological Sciences, General (26.0101)	101	55%	\$31,579	27%	\$66,105
BUSINESS, MANAGEMENT & MARKETING					
Accounting (52.0301)	115	73%	\$32,893	60%	\$35,712
Business Administration and Management, General (52.0201)	189	67%	\$31,869	51%	\$37,989
Finance, General (52.0801)	92	50%	\$26,912	33%	\$36,328
International Business/Trade/Commerce (52.1101)	33	12%	\$20,523	9%	\$25,867
Marketing/Marketing Management, General (52.1401)	59	49%	\$31,323	37%	\$34,401
COMMUNICATION & JOURNALISM					
Communication and Media Studies (09.0100)	47	60%	\$21,298	36%	\$30,129
Journalism (09.0401)	50	64%	\$24,791	49%	\$30,443
Public Relations, Advertising, and Applied Communication, Other (09.0999)	12	50%	\$19,905	36%	\$26,677
Radio and Television (09.0701)	29	62%	\$23,078	46%	\$28,438
Radio, Television, and Digital Communication, Other (09.0799)	15	73%	\$16,546	46%	\$23,947
COMPUTER & INFORMATION SCIENCES					
Computer and Information Sciences, General (11.0101)	37	62%	\$39,161	56%	\$43,790
Data Processing and Data Processing Technology/Technician (11.0301)	33	64%	\$35,084	59%	\$37,339
EDUCATION					
Early Childhood Education and Teaching (13.1210)	237	91%	\$31,617	82%	\$33,583
English/Language Arts Teacher Education (13.1305)	29	93%	\$27,225	60%	\$34,443





	nd 2016	2016 and 2017	7 First Year Er	ear Employment Reported in Arkansas		
Baccalaureate Degrees Gra	duates	% Employed	Average	% Full-Time	Full-Time Avg.	
Junior High/Intermediate/Middle School Education and Teaching (13.1203)	119	95%	\$30,830	82%	\$32,546	
Mathematics Teacher Education (13.1311)	12	83%	\$30,457	70%	\$32,097	
Music Teacher Education (13.1312)	37	76%	\$31,834	64%	\$36,355	
Physical Education Teaching and Coaching (13.1314)	47	83%	\$32,406	67%	\$36,384	
Social Science Teacher Education (13.1317)	23	83%	\$34,479	63%	\$40,996	
ENGINEERING						
Civil Engineering, General (14.0801)	25	68%	\$48,204	67%	\$50,839	
Electrical and Electronics Engineering (14.1001)	15	33%	\$41,026	27%	\$49,407	
Mechanical Engineering (14.1901)	37	68%	\$50,064	51%	\$58,726	
ENGINEERING TECHNOLOGY						
Engineering Technologies and Engineering-Related Fields, Other (15.9999)	27	78%	\$44,626	63%	\$49,113	
ENGLISH LANGUAGE & LITERATURE						
English Language and Literature, General (23.0101)	39	74%	\$16,885	39%	\$25,222	
FOREIGN LANGUAGES & LINGUISTICS						
Foreign Languages and Literatures, General (16.0101)	11	73%	\$17,088	30%	\$28,238	
HEALTH PROFESSIONS						
Audiology/Audiologist and Speech-Language Pathology/Pathologist (51.0204)	48	71%	\$17,551	57%	\$32,825	
Clinical Laboratory Science/Medical Technology/Technologist (51.1005)	28	71%	\$37,004	58%	\$41,137	
Dietetics/Dietitian (51.3101)	13	69%	\$30,087	30%	\$41,921	
Medical Radiologic Technology/Science - Radiation Therapist (51.0907)	105	66%	\$37,520	57%	\$42,432	
Registered Nursing/Registered Nurse (51.3801)	261	79%	\$51,714	71%	\$56,290	
HISTORY						
History, General (54.0101)	23	74%	\$14,619	35%	\$29,339	







	015 and 2016	2016 and 201	2016 and 2017 First Year Employment Repor			
Baccalaureate Degrees	Graduates	% Employed	Average	% Full-Time	Full-Time Avg.	
LIBERAL ARTS & SCI., GEN. STUDIES						
General Studies (24.	0102) 379	72%	\$24,238	50%	\$32,392	
MATHEMATICS & STATISTICS						
Mathematics, General (27.	0101) 23	61%	\$27,605	38%	\$30,143	
NATURAL RESOURCES & CONSERVATION						
Wildlife, Fish and Wildlands Science and Management (03.	0601) 17	88%	\$16,515	44%	\$25,194	
PARKS, RECREATION, LEISURE & FITNESS						
Health and Physical Education/Fitness, General (31.	0501) 24	63%	\$18,299	29%	\$31,237	
Kinesiology and Exercise Science (31.	0505) 90	62%	\$20,186	37%	\$33,036	
Sport and Fitness Administration/Management (31.	0504) 36	67%	\$23,864	33%	\$33,440	
PHYSICAL SCIENCES						
Chemistry, General (40.0	0501) 42	52%	\$13,160	17%	\$25,891	
PSYCHOLOGY						
Psychology, General (42.	0101) 135	79%	\$17,148	51%	\$25,395	
PUBLIC ADMIN. & SOCIAL SERVICE						
Social Work (44.0	0701) 42	83%	\$21,391	67%	\$28,128	
SOCIAL SCIENCES						
Criminology (45.0	0401) 114	80%	\$24,113	61%	\$31,687	
Economics, General (45.0	0601) 16	44%	\$20,817	23%	\$35,094	
Political Science and Government, General (45.	1001) 16	75%	\$14,238	36%	\$25,064	
Sociology (45.	1101) 38	74%	\$24,820	55%	\$29,413	
VISUAL & PERFORMING ARTS						
Art/Art Studies, General (50.	0701) 26	69%	\$22,516	52%	\$27,530	
Commercial and Advertising Art (50.0	0402) 28	46%	\$21,763	29%	\$28,223	



		2016 and 2017	7 First Year Er	nployment Repo	rted in Arkansas
Master's Degrees Gra	duates	% Employed	Average	% Full-Time	Full-Time Avg.
ALL AREAS OF STUDY	2,561	47%	\$48,863	39%	\$53,406
AGRICULTURE					
Agribusiness/Agricultural Business Operations (01.0102)	32	81%	\$43,775	66%	\$53,161
BIOLOGICAL & BIOMEDICAL SCIENCES					
Biology/Biological Sciences, General (26.0101)	11	45%	\$29,284	40%	\$35,955
BUSINESS, MANAGEMENT & MARKETING					
Accounting (52.0301)	19	37%	\$34,200	28%	\$42,705
Business Administration and Management, General (52.0201)	123	33%	\$57,031	26%	\$61,782
COMMUNICATION & JOURNALISM					
Communication and Media Studies, Other (09.0199)	15	53%	\$19,563	29%	\$32,449
Radio and Television (09.0701)	15	27%	\$23,848	20%	\$29,788
COMPUTER & INFORMATION SCIENCES					
Computer and Information Sciences, General (11.0101)	35	20%	\$44,332	15%	\$57,479
EDUCATION					
College Student Counseling and Personnel Services (13.1102)	20	60%	\$35,006	47%	\$39,445
Counselor Education/School Counseling and Guidance Services (13.1101)	13	100%	\$43,696	100%	\$43,696
Curriculum and Instruction (13.0301)	568	42%	\$46,308	36%	\$47,107
Education/Teaching of the Gifted and Talented (13.1004)	138	52%	\$46,423	44%	\$48,027
Elementary and Middle School Administration/Principalship (13.0408)	609	39%	\$53,780	34%	\$55,553
Special Education and Teaching, General (13.1001)	264	52%	\$44,583	46%	\$45,104
Teacher Education and Professional Development, Specific Levels and Methods, Other (13.1299)	13	100%	\$35,926	78%	\$39,535
ENGINEERING TECHNOLOGY					
Engineering/Industrial Management (15.1501)	24	25%	\$26,792	13%	\$45,346
ENGLISH LANGUAGE & LITERATURE					
English Language and Literature, General (23.0101)	15	47%	\$19,132	33%	\$25,425







		-			
Master's Degrees		2016 and 201 % Employed	7 First Year E Average	mployment Repo % Full-Time	rted in Arkansas Full-Time Avg.
FAMILY & CONSUMER SCIENCES			_		_
Child Care and Support Services Management (19.0)708) 23	65%	\$34,394	61%	\$36,136
HEALTH PROFESSIONS	,		. ,		. ,
Nurse Anesthetist (51.3	3804) 86	33%	\$133,017	28%	\$146,299
Registered Nursing/Registered Nurse (51.3			\$89,616	66%	\$96,305
Speech-Language Pathology/Pathologist (51.0	•	75%	\$46,670	62%	\$54,365
HISTORY	•				
History, General (54.0)101) 13	77%	\$21,916	50%	\$29,301
LAW ENFORCEMENT & PROTECTIVE SERV.	,		. ,		. ,
Crisis/Emergency/Disaster Management (43.0)302) 23	61%	\$48,088	48%	\$59,206
MATHEMATICS & STATISTICS	,		. ,		. ,
Mathematics, General (27.0)101) 11	64%	\$39,054	64%	\$39,054
PARKS, RECREATION, LEISURE & FITNESS	,				. ,
Kinesiology and Exercise Science (31.0)505) 26	50%	\$29,731	32%	\$39,087
Sport and Fitness Administration/Management (31.0			\$25,395	28%	\$31,457
PUBLIC ADMIN. & SOCIAL SERVICE	,		. ,		. ,
Public Administration (44.0	0401) 145	36%	\$41,267	27%	\$51,608
Social Work (44.0	•		\$45,341	77%	\$48,558
20)15 and 2016	2016 and 201	7 First Year E	mployment Repo	rted in Arkansas
Post-Master's Degree Certificates	Graduates	% Employed	Average	% Full-Time	Full-Time Avg.
ALL AREAS OF S	TUDY 648	39%	\$58,442	31%	\$62,138
EDUCATION					
Counselor Education/School Counseling and Guidance Serv (13.1	vices 28 1101)	89%	\$44,281	77%	\$46,471
Elementary and Middle School Administration/Principa (13.0	lship 608 0408)	36%	\$60,964	29%	\$64,451



	2015 and	2016	2016 and 2017	7 First Year Er	mployment Repo	rted in Arkansas
Doctor's Degrees - Research/Scholarship	Grad	luates	% Employed	Average	% Full-Time	Full-Time Avg.
ALL AREAS	OF STUDY	28	54%	\$44,276	36%	\$57,118
EDUCATION	(12.0401)	4.4	C 40/	ć52.040	E 40/	ĆC4 504
Educational Leadership and Administration, General	(13.0401)	14	64%	\$52,819	54%	\$61,501
	2015 and	2016	2016 and 2017	7 First Year Er	nployment Repo	rted in Arkansas
Doctor's Degrees - Professional Practice	Grad	luates	% Employed	Average	% Full-Time	Full-Time Avg.
ALL AREAS	OF STUDY	66	64%	\$61,523	52%	\$64,741
HEALTH PROFESSIONS						
Physical Therapy/Therapist	(51.2308)	62	63%	\$59,983	52%	\$66,139



Arkansas State University Mid-South - 2018 Economic Security Report

Multi-/Interdisciplinary Studies, Other (30.9999)

Contification of Buofician au	1 2010	2016 and 2017	Thist real El	iipioyiiiciit itepo	recu iii Ai kaiisas
Certificates of Proficiency Grad	duates	% Employed	Average	% Full-Time	Full-Time Avg.
ALL AREAS OF STUDY	293	63%	\$10,669	14%	\$25,486
HEALTH PROFESSIONS					
Emergency Medical Technology/Technician (EMT Paramedic) (51.0904)	20	80%	\$15,053	40%	\$26,676
PRECISION PRODUCTION					
Welding Technology/Welder (48.0508)	37	62%	\$12,823	21%	\$28,054
2015 and	d 201 6	2016 and 2017	7 First Year Er	nployment Repo	rted in Arkansas
Associate Degrees Grad	duates	% Employed	Average	% Full-Time	Full-Time Avg.
ALL AREAS OF STUDY					
	249	57%	\$17,852	31%	\$29,451
BUSINESS, MANAGEMENT & MARKETING	249	57%	\$17,852	31%	\$29,451
BUSINESS, MANAGEMENT & MARKETING Management Information Systems and Services, Other (52.1299)	249 19	57% 68%	\$17,852 \$26,900	31% 50%	\$29,451 \$31,192
•			. ,		, ,
Management Information Systems and Services, Other (52.1299)			. ,		, ,
Management Information Systems and Services, Other (52.1299) HEALTH PROFESSIONS	19	68%	\$26,900	50%	\$31,192
Management Information Systems and Services, Other (52.1299) HEALTH PROFESSIONS Medical/Clinical Assistant (51.0801)	19	68%	\$26,900 \$15,386	50%	\$31,192 \$23,187
Management Information Systems and Services, Other (52.1299) HEALTH PROFESSIONS Medical/Clinical Assistant (51.0801) Respiratory Care Therapy/Therapist (51.0908)	19	68%	\$26,900 \$15,386	50%	\$31,192 \$23,187



36%

\$54,620

\$31,494

63%

16

Arkansas State University Mountain Home - 2018 Economic Security Report

		2016	2016 and 2017	' First Year En	nployment Repo	rted in Arkansas
Certificates of Proficiency	Grad	uates	% Employed	Average	% Full-Time	Full-Time Avg.
ALL AREAS OF	STUDY	224	81%	\$16,324	48%	\$22,602
HEALTH PROFESSIONS						
Emergency Medical Technology/Technician (EMT Paral) (53	medic) 1.0904)	21	90%	\$16,469	50%	\$20,666
Medical Insurance Coding Specialist/Coder (52	1.0713)	14	79%	\$30,520	75%	\$32,948
Nursing Assistant/Aide and Patient Care Assistant/Aide (5:	1.3902)	130	81%	\$14,648	49%	\$20,886
Phlebotomy Technician/Phlebotomist (52	1.1009)	20	85%	\$16,056	64%	\$19,461

	2015 and	2016	2016 and 2017	7 First Year Er	nployment Repo	rted in Arkansas
Technical Certificates	Grade	uates	% Employed	Average	% Full-Time	Full-Time Avg.
ALL AREAS	S OF STUDY	70	80%	\$22,762	57%	\$29,403
HEALTH PROFESSIONS						
HEALTH PROFESSIONS AND RELATED PROGRAM	S (51.0000)	26	81%	\$15,412	55%	\$24,481
Licensed Practical/Vocational Nurse Trainin	g (51.3901)	32	91%	\$26,496	67%	\$32,030



Arkansas State University Mountain Home - 2018 Economic Security Report

	2015 and	2016	2016 and 2017	7 First Year Er	nployment Repo	rted in Arkansas
Associate Degrees	Grad	uates	% Employed	Average	% Full-Time	Full-Time Avg.
ALL AREAS OF S	STUDY	386	73%	\$22,184	49%	\$32,345
BUSINESS, MANAGEMENT & MARKETING						
Administrative Assistant and Secretarial Science, General (52.	.0401)	21	76%	\$22,103	43%	\$31,955
Business/Commerce, General (52.	.0101)	37	81%	\$22,323	52%	\$33,806
COMPUTER & INFORMATION SCIENCES						
Information Science/Studies (11.	.0401)	23	74%	\$19,714	36%	\$30,202
HEALTH PROFESSIONS						
Registered Nursing/Registered Nurse (51.	.3801)	30	93%	\$43,652	85%	\$43,387
LIBERAL ARTS & SCI., GEN. STUDIES						
General Studies (24.	.0102)	39	77%	\$26,996	62%	\$32,938
Liberal Arts and Sciences/Liberal Studies (24.	.0101)	138	72%	\$15,135	47%	\$25,106
PERSONAL & CULINARY SERVICES						
Funeral Service and Mortuary Science, General (12.	.0301)	37	57%	\$27,333	40%	\$34,086



byed Average % Full-Time Full-Time Avg % \$26,616 41% \$35,964
/ ¢27.052 020/ ¢24.502
/ 637.053 030/ 634.563
% \$27,952 82% \$31,563
% \$12,810 30% \$26,162
% \$15,678 59% \$20,599
% \$30,881 35% \$40,886
% d

- 1 1 10 10		and 2016	2016 and 201	7 First Year Er	nployment Repo	rted in Arkansas
Technical Certificates	G	raduates	% Employed	Average	% Full-Time	Full-Time Avg.
ALL AREAS OF	STUD	Y 317	87%	\$27,551	62%	\$34,283
CONSTRUCTION TRADES						
Lineworker (4	6.0303) 80	84%	\$37,728	70%	\$43,018
HEALTH PROFESSIONS						
Licensed Practical/Vocational Nurse Training (5	1.3901	.) 93	95%	\$28,041	72%	\$30,835
Surgical Technology/Technologist (5	1.0909) 59	90%	\$25,141	65%	\$31,356
PERSONAL & CULINARY SERVICES						
Cosmetology/Cosmetologist, General (1	2.0401) 21	62%	\$14,593	33%	\$19,269







	015 and 2016	2016 and 201	.7 First Year Er	nployment Repo	rted in Arkansas
Associate Degrees	Graduates	% Employed	Average	% Full-Time	Full-Time Avg.
ALL AREAS OF S	STUDY 385	82%	\$25,788	70%	\$36,153
BUSINESS, MANAGEMENT & MARKETING					
Business/Commerce, General (52.	0101) 47	77%	\$23,204	58%	\$27,911
ENGINEERING TECHNOLOGY					
Computer Technology/Computer Systems Technology (15.	1202) 32	84%	\$26,206	74%	\$31,950
HEALTH PROFESSIONS					
Registered Nursing/Registered Nurse (51.	.3801) 54	94%	\$51,725	91%	\$51,167
LAW ENFORCEMENT & PROTECTIVE SERV.					
Criminal Justice/Law Enforcement Administration (43.	0103) 19	95%	\$26,151	55%	\$35,921
LIBERAL ARTS & SCI., GEN. STUDIES					
Liberal Arts and Sciences/Liberal Studies (24.	.0101) 163	79%	\$15,909	63%	\$24,052
MECHANIC & REPAIR TECHNOLOGIES					
Heating, Air Conditioning, Ventilation and Refriger	ration 14	79%	\$25,874	64%	\$30,294
Maintenance Technology/Technician (47.	.0201)				
MULTI/INTERDISCIPLINARY STUDIES					
Multi-/Interdisciplinary Studies, Other (30.	.9999) 40	83%	\$29,498	61%	\$42,298



	2015 and 2016	2016 and 201	7 First Year Er	nployment Repo	rted in Arkansas
Certificates of Proficiency	Graduates	% Employed	Average	% Full-Time	Full-Time Avg.
ALL AREAS OF S	STUDY 427	78%	\$14,161	39%	\$23,952
BUSINESS, MANAGEMENT & MARKETING					
Management Information Systems, General (52)	.1201) 32	53%	\$15,247	28%	\$24,230
ENGINEERING TECHNOLOGY					
Electrical and Electronic Engineering Technologies/Techni Other (15.		87%	\$19,090	56%	\$25,139
HEALTH PROFESSIONS					
Emergency Medical Technology/Technician (EMT Param (51.	nedic) 16 .0904)	88%	\$25,533	75%	\$29,719
Medical Administrative/Executive Assistant and Medical Secr (51.	retary 66 .0716)	79%	\$12,933	37%	\$24,847
Nursing Assistant/Aide and Patient Care Assistant/Aide (51	.3902) 165	78%	\$10,494	35%	\$19,530
MECHANIC & REPAIR TECHNOLOGIES					
Automobile/Automotive Mechanics Technology/T	nician 44 .0604)	80%	\$18,783	43%	\$28,209
Heating, Air Conditioning, Ventilation and Refriger Maintenance Technology/Technician (47.		89%	\$16,949	46%	\$23,988
PRECISION PRODUCTION					
Welding Technology/Welder (48.	.0508) 29	93%	\$21,416	62%	\$24,783



		2016	2016 and 2017	7 First Year Er	nployment Repo	rted in Arkansas
Technical Certificates	Grad	luates	% Employed	Average	% Full-Time	Full-Time Avg.
ALL AREA	S OF STUDY	97	75%	\$24,475	49%	\$34,356
HEALTH PROFESSIONS						
Licensed Practical/Vocational Nurse Trainin	g (51.3901)	17	94%	\$27,734	78%	\$38,665
MECHANIC & REPAIR TECHNOLOGIES						
Heating, Air Conditioning, Ventilation and Re Maintenance Technology/Technicia	•	15	73%	\$33,454	64%	\$37,199
PERSONAL & CULINARY SERVICES						
Cosmetology/Cosmetologist, Genera	al (12.0401)	17	65%	\$11,979	27%	\$21,593
PRECISION PRODUCTION						
Welding Technology/Welde	er (48.0508)	18	50%	\$23,087	38%	\$31,154



	d 2016	2016 and 2017 First Year Employment Reported in Arkansas				
Associate Degrees Gra	Graduates		Average	% Full-Time	Full-Time Avg.	
ALL AREAS OF STUDY	660	78%	\$28,058	62%	\$33,585	
BUSINESS, MANAGEMENT & MARKETING						
Administrative Assistant and Secretarial Science, General (52.0401)	71	75%	\$20,131	53%	\$24,857	
ENGINEERING TECHNOLOGY						
Industrial Technology/Technician (15.0612)	17	71%	\$33,780	60%	\$44,203	
FAMILY & CONSUMER SCIENCES						
Child Development (19.0706)	22	77%	\$12,809	45%	\$17,688	
HEALTH PROFESSIONS						
Cardiovascular Technology/Technologist (51.0901)	29	76%	\$38,223	65%	\$42,115	
Licensed Practical/Vocational Nurse Training (51.3901)	49	92%	\$32,820	78%	\$32,872	
Medical Administrative/Executive Assistant and Medical Secretary (51.0716)	79	85%	\$20,167	63%	\$25,049	
Medical/Clinical Assistant (51.0801)	15	87%	\$23,540	87%	\$23,540	
Occupational Therapist Assistant (51.0803)	36	81%	\$39,383	63%	\$46,053	
Physical Therapy Technician/Assistant (51.0806)	33	88%	\$39,188	77%	\$42,648	
Registered Nursing/Registered Nurse (51.3801)	42	98%	\$51,607	97%	\$49,530	
LIBERAL ARTS & SCI., GEN. STUDIES						
General Studies (24.0102)	93	65%	\$23,484	42%	\$28,017	
MULTI/INTERDISCIPLINARY STUDIES						
Multi-/Interdisciplinary Studies, Other (30.9999)	108	69%	\$23,004	51%	\$29,975	
PUBLIC ADMIN. & SOCIAL SERVICE						
PUBLIC ADMINISTRATION AND SOCIAL SERVICE PROFESSIONS (44.0000)	34	94%	\$18,809	74%	\$23,114	



	d 2016	2016 and 2017 First Year Employment Reported in Arkansas				
Baccalaureate Degrees Gra	duates	% Employed	Average	% Full-Time	Full-Time Avg.	
ALL AREAS OF STUDY	2,649	78%	\$33,865	61%	\$40,880	
AGRICULTURE						
Agribusiness/Agricultural Business Operations (01.0102)	90	78%	\$30,081	54%	\$37,511	
BIOLOGICAL & BIOMEDICAL SCIENCES						
Biology/Biological Sciences, General (26.0101)	63	63%	\$19,552	36%	\$33,874	
BUSINESS, MANAGEMENT & MARKETING						
Accounting (52.0301)	35	86%	\$41,959	77%	\$47,551	
Business Administration and Management, General (52.0201)	147	73%	\$27,564	50%	\$34,846	
Business/Managerial Economics (52.0601)	31	48%	\$38,680	39%	\$42,360	
Hospitality Administration/Management, General (52.0901)	29	69%	\$21,822	50%	\$24,693	
Management Sciences and Quantitative Methods, Other (52.1399)	15	73%	\$54,035	71%	\$54,201	
COMMUNICATION & JOURNALISM						
Journalism (09.0401)	55	75%	\$21,954	51%	\$27,704	
Speech Communication and Rhetoric (09.0101)	41	76%	\$24,272	60%	\$28,626	
COMPUTER & INFORMATION SCIENCES						
Computer and Information Sciences, General (11.0101)	17	100%	\$54,200	94%	\$56,159	
Computer Systems Analysis/Analyst (11.0501)	16	63%	\$50,666	56%	\$52,921	
Information Technology (11.0103)	32	91%	\$37,347	74%	\$44,231	
EDUCATION						
Agricultural Teacher Education (13.1301)	11	91%	\$36,036	60%	\$44,263	
Early Childhood Education and Teaching (13.1210)	169	92%	\$29,549	80%	\$31,359	
English/Language Arts Teacher Education (13.1305)	12	92%	\$26,415	73%	\$32,831	
Junior High/Intermediate/Middle School Education and Teaching (13.1203)	20	80%	\$28,474	60%	\$35,409	
Music Teacher Education (13.1312)	39	92%	\$29,651	76%	\$33,316	
Physical Education Teaching and Coaching (13.1314)	97	79%	\$29,757	68%	\$33,912	
Social Studies Teacher Education (13.1318)	19	79%	\$30,667	73%	\$34,599	





Baccalaureate Degrees		2016	2016 and 2017 First Year Employment Reported in Arkansas				
		uates	% Employed	Average	% Full-Time	Full-Time Avg.	
ENGINEERING							
Electrical and Electronics Engineering (14.3	1001)	59	73%	\$47,711	61%	\$54,738	
Mechanical Engineering (14.2	1901)	74	82%	\$55,405	69%	\$61,637	
ENGLISH LANGUAGE & LITERATURE							
Creative Writing (23.2	1302)	11	55%	\$17,408	33%	\$27,846	
English Language and Literature, General (23.0	0101)	37	59%	\$14,210	40%	\$20,754	
FOREIGN LANGUAGES & LINGUISTICS							
Foreign Languages and Literatures, General (16.0	0101)	11	73%	\$19,181	56%	\$24,293	
HEALTH PROFESSIONS							
Health Information/Medical Records Administration/Administ (51.0	rator 0706)	30	83%	\$33,327	81%	\$34,512	
Registered Nursing/Registered Nurse (51.3	3801)	300	86%	\$54,450	75%	\$58,365	
Rehabilitation Science (51.2	2314)	73	74%	\$21,618	66%	\$23,929	
HISTORY							
History, General (54.0	0101)	41	76%	\$17,033	38%	\$28,861	
LAW ENFORCEMENT & PROTECTIVE SERV.							
Crisis/Emergency/Disaster Management (43.0	0302)	128	69%	\$30,660	50%	\$39,727	
MATHEMATICS & STATISTICS							
Mathematics, General (27.0	0101)	26	77%	\$30,819	65%	\$33,555	
MULTI/INTERDISCIPLINARY STUDIES							
Multi-/Interdisciplinary Studies, Other (30.9	9999)	541	76%	\$36,440	60%	\$42,825	
NATURAL RESOURCES & CONSERVATION							
Wildlife, Fish and Wildlands Science and Management (03.0	0601)	37	73%	\$23,159	54%	\$28,544	
PARKS, RECREATION, LEISURE & FITNESS							
Parks, Recreation and Leisure Facilities Management, Gel. (31.0	neral 0301)	47	87%	\$25,340	58%	\$33,964	
PHYSICAL SCIENCES							
Chemistry, General (40.0	0501)	13	85%	\$20,211	50%	\$30,802	







Full-Time Employment requires Arkansas wages reported in all four quarters of the first year after graduation and total wages of at least \$13,260.

	2015 and 2016 Graduates		2016 and 2017 First Year Employment Reported in Arkansas				
Baccalaureate Degrees			% Employed	Average	% Full-Time	Full-Time Avg.	
Geology/Earth Science, General (40	.0601)	20	80%	\$13,040	31%	\$28,243	
PSYCHOLOGY							
Psychology, General (42	0101)	115	77%	\$22,374	54%	\$29,094	
SOCIAL SCIENCES							
Political Science and Government, General (45	.1001)	17	76%	\$18,281	33%	\$31,365	
Sociology (45	.1101)	26	73%	\$18,856	53%	\$23,105	
VISUAL & PERFORMING ARTS							
Art/Art Studies, General (50	0.0701)	12	75%	\$16,542	42%	\$25,519	
Graphic Design (50	.0409)	30	90%	\$21,448	50%	\$30,339	
Music, General (50	.0901)	22	77%	\$18,689	45%	\$30,456	



Arkansas Tech University - 2018 Economic Security Report

	2015 and 2016	2016 and 201	7 First Year Er	nployment Repo	rted in Arkansas
Master's Degrees	Graduates	% Employed	Average	% Full-Time	Full-Time Avg.
ALL AREAS OF	STUDY 632	66%	\$41,171	53%	\$45,659
BUSINESS, MANAGEMENT & MARKETING					
Business Administration and Management, General (52	.0201) 15	93%	\$57,364	69%	\$77,789
COMPUTER & INFORMATION SCIENCES					
Information Technology (11	.0103) 35	26%	\$58,696	26%	\$58,696
EDUCATION					
College Student Counseling and Personnel Services (13	.1102) 115	51%	\$32,739	39%	\$37,888
Counselor Education/School Counseling and Guidance Se	rvices 42	98%	\$48,185	92%	\$48,005
•	.1101)				
Education, General (13	•	88%	\$37,186	75%	\$39,426
Education, Other (13	•	92%	\$39,135	86%	\$38,403
Educational Leadership and Administration, General (13	.0401) 49	92%	\$49,741	78%	\$52,054
Educational/Instructional Technology (13	.0501) 24	92%	\$45,111	86%	\$47,812
Elementary Education and Teaching (13	•	95%	\$40,984	94%	\$41,917
Teaching English as a Second or Foreign Language/ESL Lan Instructor (13		34%	\$44,404	28%	\$50,081
ENGLISH LANGUAGE & LITERATURE					
English Language and Literature, General (23	.0101) 22	91%	\$24,456	60%	\$32,946
HEALTH PROFESSIONS					
Health Information/Medical Records Administration/Adminis (51	trator 16 .0706)	88%	\$57,927	73%	\$61,189
Nursing Administration (51	.3802) 11	82%	\$80,877	75%	\$67,317
HISTORY					
History, General (54	.0101) 12	83%	\$20,411	30%	\$34,018
LAW ENFORCEMENT & PROTECTIVE SERV.					
Crisis/Emergency/Disaster Management (43	.0302) 50	38%	\$36,950	28%	\$48,582
LIBERAL ARTS & SCI., GEN. STUDIES					
Liberal Arts and Sciences/Liberal Studies (24	.0101) 12	67%	\$29,621	55%	\$29,978







Black River Technical College - 2018 Economic Security Report

Welding Technology/Welder (48.0508)

2	015 and	l 2016	2016 and 2017	7 First Year Er	nployment Repo	rted in Arkansas
Certificates of Proficiency	Grad	luates	% Employed	Average	% Full-Time	Full-Time Avg.
ALL AREAS OF S	STUDY	386	90%	\$26,865	69%	\$33,198
HEALTH PROFESSIONS						
Emergency Medical Technology/Technician (EMT Param (51.	nedic) .0904)	51	86%	\$25,080	66%	\$29,392
Nursing Assistant/Aide and Patient Care Assistant/Aide (51.	.3902)	120	84%	\$15,270	43%	\$23,199
Phlebotomy Technician/Phlebotomist (51.	1009)	17	71%	\$17,406	36%	\$29,364
LAW ENFORCEMENT & PROTECTIVE SERV.						
Criminal Justice/Police Science (43.	.0107)	194	95%	\$34,383	85%	\$36,594
	.015 and	l 2016	2016 and 2017	7 First Year Er	nployment Repo	rted in Arkansas
Technical Certificates	Grad	luates	% Employed	Average	% Full-Time	Full-Time Avg.
ALL AREAS OF S	STUDY	102	73%	\$23,140	51%	\$31,493
HEALTH PROFESSIONS						
HEALTH PROFESSIONS AND RELATED PROGRAMS (51.	0000)	19	89%	\$19,683	78%	\$25,824
MECHANIC & REPAIR TECHNOLOGIES						
Industrial Electronics Technology/Technician (47.	0105)	13	69%	\$23,075	33%	\$40,767

52%

23

\$27,011



PRECISION PRODUCTION

35%

\$35,881

Black River Technical College - 2018 Economic Security Report

	5 and 2016	2016 and 201	7 First Year Er	nployment Repo	rted in Arkansas
Associate Degrees	Graduates	% Employed	Average	% Full-Time	Full-Time Avg.
ALL AREAS OF STU	JDY 454	82%	\$27,587	67%	\$37,728
BUSINESS, MANAGEMENT & MARKETING					
Administrative Assistant and Secretarial Science, General (52.04	01) 38	87%	\$22,406	59%	\$28,252
Business/Commerce, General (52.01	01) 16	69%	\$21,490	56%	\$25,502
HEALTH PROFESSIONS					
Health Information/Medical Records Technology/Technici (51.07		85%	\$18,655	58%	\$21,322
Registered Nursing/Registered Nurse (51.38	01) 69	99%	\$50,512	85%	\$54,629
Respiratory Care Therapy/Therapist (51.09	08) 32	78%	\$27,637	57%	\$34,131
LAW ENFORCEMENT & PROTECTIVE SERV.					
Criminal Justice/Police Science (43.01	07) 16	81%	\$43,243	82%	\$44,843
LIBERAL ARTS & SCI., GEN. STUDIES					
Liberal Arts and Sciences/Liberal Studies (24.01	01) 183	77%	\$16,076	51%	\$24,832
MECHANIC & REPAIR TECHNOLOGIES					
Industrial Mechanics and Maintenance Technology (47.03	03) 17	88%	\$40,112	77%	\$41,920
MULTI/INTERDISCIPLINARY STUDIES					
Multi-/Interdisciplinary Studies, Other (30.99	99) 43	77%	\$24,974	68%	\$33,985



College of the Ouachitas - 2018 Economic Security Report

Cosmetology/Cosmetologist, General (12.0401)

	d 2016	2016 and 2017	7 First Year Eı	mployment Repo	rted in Arkansas
Certificates of Proficiency Gra	duates	% Employed	Average	% Full-Time	Full-Time Avg.
ALL AREAS OF STUDY	337	82%	\$13,017	31%	\$25,344
CONSTRUCTION TRADES					
Electrician (46.0302)	11	100%	\$42,215	100%	\$36,009
ENGINEERING TECHNOLOGY					
Electromechanical Technology/Electromechanical Engineering Technology (15.0403)	61	75%	\$10,049	19%	\$26,947
HEALTH PROFESSIONS					
Medical Reception/Receptionist (51.0712)	27	81%	\$10,312	27%	\$29,322
Nursing Assistant/Aide and Patient Care Assistant/Aide (51.3902)	25	96%	\$14,767	44%	\$27,626
LAW ENFORCEMENT & PROTECTIVE SERV.					
Criminal Justice/Law Enforcement Administration (43.0103)	49	86%	\$8,364	22%	\$21,961
MECHANIC & REPAIR TECHNOLOGIES					
Automobile/Automotive Mechanics Technology/Technician (47.0604)	55	80%	\$18,654	42%	\$24,687
PRECISION PRODUCTION					
Welding Technology/Welder (48.0508)	21	86%	\$15,093	35%	\$25,299
Zo15 an	d 2016	2016 and 2017	7 First Year Eı	mployment Repo	rted in Arkansas
Technical Certificates Gra	duates	% Employed	Average	% Full-Time	Full-Time Avg.
ALL AREAS OF STUDY	166	83%	\$25,581	67%	\$33,119
HEALTH PROFESSIONS					
Licensed Practical/Vocational Nurse Training (51.3901)	66	95%	\$37,161	90%	\$37,234
LIBERAL ARTS & SCI., GEN. STUDIES					
Liberal Arts and Sciences/Liberal Studies (24.0101)	52	73%	\$15,216	60%	\$22,901
PERSONAL & CULINARY SERVICES					



27%

\$11,020

\$20,165

30

73%

College of the Ouachitas - 2018 Economic Security Report

	.015 and 201	2016 and 20	17 First Year E	mployment Repo	rted in Arkansas
Associate Degrees	Graduate	% Employed	l Average	% Full-Time	Full-Time Avg.
ALL AREAS OF S	STUDY 28	90%	\$34,191	74%	\$44,374
HEALTH PROFESSIONS					
Medical Office Management/Administration (51.	.0705) 2	73%	\$20,471	58%	\$21,336
Registered Nursing/Registered Nurse (51.	.3801) 13	95%	\$49,987	80%	\$54,551
LIBERAL ARTS & SCI., GEN. STUDIES					
Liberal Arts and Sciences/Liberal Studies (24.	.0101) 7	83%	\$12,371	40%	\$23,223



Cossatot Community College of the U A - 2018 Economic Security Report

	015 and	2016	2016 and 2017	7 First Year Er	nployment Repo	rted in Arkansas
Certificates of Proficiency	Grad	uates	% Employed	Average	% Full-Time	Full-Time Avg
ALL AREAS OF S	STUDY	93	69%	\$16,776	39%	\$28,076
PRECISION PRODUCTION						
Welding Technology/Welder (48.	0508)	39	74%	\$19,151	44%	\$31,720
	015 and	2016	2016 and 2017	7 First Year Er	nployment Repo	rted in Arkansas
Technical Certificates	Grad	uates	% Employed	Average	% Full-Time	Full-Time Avg
ALL AREAS OF S	STUDY	178	72%	\$21,482	44%	\$29,606
HEALTH PROFESSIONS						
HEALTH PROFESSIONS AND RELATED PROGRAMS (51.	0000)	61	72%	\$20,063	42%	\$25,270
Licensed Practical/Vocational Nurse Training (51.	3901)	37	84%	\$20,994	44%	\$31,988
PERSONAL & CULINARY SERVICES						
Cosmetology/Cosmetologist, General (12.	0401)	21	57%	\$21,372	42%	\$26,418
PRECISION PRODUCTION						
Welding Technology/Welder (48.	0508)	24	79%	\$29,042	57%	\$38,621



Cossatot Community College of the U A - 2018 Economic Security Report

	015 and 2016	2016 and 201	7 First Year Er	mployment Repo	rted in Arkansas
Associate Degrees	Graduates	% Employed	Average	% Full-Time	Full-Time Avg.
ALL AREAS OF S	STUDY 312	65%	\$22,527	43%	\$33,636
BUSINESS, MANAGEMENT & MARKETING					
Business/Commerce, General (52.	0101) 22	55%	\$19,062	25%	\$27,540
EDUCATION					
Elementary Education and Teaching (13.	1202) 19	89%	\$13,997	62%	\$19,749
HEALTH PROFESSIONS					
Medical/Clinical Assistant (51.	0801) 23	78%	\$26,202	74%	\$30,028
Occupational Therapist Assistant (51.	0803) 27	30%	\$28,689	11%	\$64,261
Registered Nursing/Registered Nurse (51.	3801) 41	71%	\$41,548	50%	\$54,329
LIBERAL ARTS & SCI., GEN. STUDIES					
General Studies (24.	0102) 91	64%	\$16,588	35%	\$25,134
Liberal Arts and Sciences/Liberal Studies (24.	0101) 40	60%	\$18,691	46%	\$26,082
MULTI/INTERDISCIPLINARY STUDIES					
Multi-/Interdisciplinary Studies, Other (30.	9999) 20	75%	\$29,362	58%	\$35,257



East Arkansas Community College - 2018 Economic Security Report

2015 and	d 2016	2016 and 2017	7 First Year Eı	mployment Repo	rted in Arkansas
Certificates of Proficiency Grad	duates	% Employed	Average	% Full-Time	Full-Time Avg.
ALL AREAS OF STUDY	71	73%	\$19,650	40%	\$32,151
HEALTH PROFESSIONS					
Emergency Medical Technology/Technician (EMT Paramedic) (51.0904)	40	78%	\$22,044	36%	\$33,772
MECHANIC & REPAIR TECHNOLOGIES					
Diesel Mechanics Technology/Technician (47.0605)	15	80%	\$17,788	50%	\$27,999
2015 and	d 2016	2016 and 2017	7 First Year Eı	mployment Repo	rted in Arkansas
Technical Certificates Grad	duates	% Employed	Average	% Full-Time	Full-Time Avg.
ALL AREAS OF STUDY	143	30%	\$21,881	15%	\$39,311
LIBERAL ARTS & SCI., GEN. STUDIES					
Liberal Arts and Sciences/Liberal Studies (24.0101)	24	63%	\$20,049	46%	\$33,301
2015 and	d 2016	2016 and 2017	7 First Year Eı	mployment Repo	rted in Arkansas
Associate Degrees Grad	duates	% Employed	Average	% Full-Time	Full-Time Avg.
ALL AREAS OF STUDY	181	80%	\$22,115	52%	\$34,755
HEALTH PROFESSIONS					
Medical Radiologic Technology/Science - Radiation Therapist (51.0907)	12	92%	\$28,351	75%	\$32,078
Registered Nursing/Registered Nurse (51.3801)	26	92%	\$45,437	80%	\$48,425
LAW ENFORCEMENT & PROTECTIVE SERV.					
Criminal Justice/Police Science (43.0107)	13	85%	\$18,807	63%	\$22,921
LIBERAL ARTS & SCI., GEN. STUDIES					
General Studies (24.0102)	111	76%	\$15,583	37%	\$30,737







Henderson State University - 2018 Economic Security Report

	nd 2016	2016 and 2017	7 First Year Eı	mployment Repo	rted in Arkansas
Baccalaureate Degrees Gr	aduates	% Employed	Average	% Full-Time	Full-Time Avg.
ALL AREAS OF STUDY	986	72%	\$26,101	52%	\$34,131
BIOLOGICAL & BIOMEDICAL SCIENCES					
Biology/Biological Sciences, General (26.0101)	40	53%	\$16,154	23%	\$32,207
BUSINESS, MANAGEMENT & MARKETING					
Accounting (52.0301)	56	82%	\$30,977	64%	\$36,410
Business/Commerce, General (52.0101)	108	71%	\$30,796	64%	\$34,808
COMMUNICATION & JOURNALISM					
Journalism (09.0401)	19	58%	\$26,724	56%	\$25,471
EDUCATION					
Early Childhood Education and Teaching (13.1210)	55	85%	\$32,604	72%	\$34,850
Elementary Education and Teaching (13.1202)	13	100%	\$36,505	100%	\$38,919
Junior High/Intermediate/Middle School Education and Teaching (13.1203)	23	87%	\$31,154	64%	\$32,550
Physical Education Teaching and Coaching (13.1314)	35	91%	\$32,959	82%	\$38,159
ENGLISH LANGUAGE & LITERATURE					
English Language and Literature, General (23.0101)	18	61%	\$19,977	45%	\$29,596
FAMILY & CONSUMER SCIENCES					
Family and Consumer Sciences/Human Sciences, General (19.0101)	38	76%	\$21,359	52%	\$29,966
HEALTH PROFESSIONS					
Athletic Training/Trainer (51.0913)	17	71%	\$23,047	42%	\$32,150
Registered Nursing/Registered Nurse (51.3801)	33	88%	\$49,226	78%	\$54,536
LIBERAL ARTS & SCI., GEN. STUDIES					
General Studies (24.0102)	123	70%	\$23,792	42%	\$33,942
PARKS, RECREATION, LEISURE & FITNESS					
Parks, Recreation and Leisure Facilities Management, General (31.0301)	47	66%	\$22,942	41%	\$28,009
PSYCHOLOGY					
Psychology, General (42.0101)	80	74%	\$18,658	54%	\$27,174







Henderson State University - 2018 Economic Security Report

	2015 and	2016	2016 and 2017	7 First Year Er	nployment Repo	rted in Arkansas
Baccalaureate Degrees			% Employed	Average	% Full-Time	Full-Time Avg.
PUBLIC ADMIN. & SOCIAL SERVICE						
Social Work (44	4.0701)	33	94%	\$18,114	67%	\$24,751
SOCIAL SCIENCES						
Political Science and Government, General (4:	5.1001)	26	81%	\$13,722	38%	\$25,446
TRANSPORTATION & MATERIALS MOVING						
Aeronautics/Aviation/Aerospace Science and Technology, G	General 9.0101)	37	46%	\$19,607	19%	\$28,056
VISUAL & PERFORMING ARTS						
Art/Art Studies, General (50	0.0701)	26	65%	\$19,901	40%	\$28,793
Drama and Dramatics/Theatre Arts, General (50	0.0501)	15	40%	\$16,487	27%	\$18,732
Music Performance, General (50	0.0903)	35	66%	\$22,298	35%	\$34,838
	2015 and	2016	2016 and 2017	7 First Year Er	nployment Repo	rted in Arkansas
Post-Baccalaureate Certificates	Grad	luates	% Employed	Average	% Full-Time	Full-Time Avg.
ALL AREAS OF	STUDY	94	84%	\$50,343	74%	\$54,032
EDUCATION						
Elementary and Middle School Administration/Princi (1:	palship 3.0408)	15	93%	\$68,849	93%	\$69,085
Teaching English as a Second or Foreign Language/ESL Lar Instructor (13		78	82%	\$46,434	70%	\$50,039



Henderson State University - 2018 Economic Security Report

20)15 and 20	116	2016 and 2017	7 First Year Fr	nnlovment Reno	rted in Arkansas
Master's Degrees	Gradua			Average	% Full-Time	Full-Time Avg.
ALL AREAS OF ST	TUDY 2	231	84%	\$40,303	73%	\$43,727
BUSINESS, MANAGEMENT & MARKETING						
Business/Commerce, General (52.0	0101)	44	80%	\$40,952	66%	\$44,707
EDUCATION						
Curriculum and Instruction (13.0	0301)	16	100%	\$43,921	100%	\$46,651
Elementary and Middle School Administration/Principal (13.0)	lship 0408)	31	94%	\$44,911	76%	\$50,728
Teacher Education and Professional Development, Specific Le and Methods, Other (13.1		16	100%	\$37,429	92%	\$36,188
HEALTH PROFESSIONS						
Mental Health Counseling/Counselor (51.1	L508)	30	80%	\$44,927	81%	\$47,055
PARKS, RECREATION, LEISURE & FITNESS						
Sport and Fitness Administration/Management (31.0)504)	30	53%	\$32,167	45%	\$37,108
PSYCHOLOGY						
Developmental and Child Psychology (42.2	2703)	24	92%	\$31,047	69%	\$35,675
)15 and 20)16	2016 and 2017	7 First Year Er	mployment Repo	rted in Arkansas
Post-Master's Degree Certificates	Gradua	tes	% Employed	Average	% Full-Time	Full-Time Avg
ALL AREAS OF ST	TUDY	14	100%	\$67,065	85%	\$76,820
EDUCATION						
Educational Leadership and Administration, General (13.0	0401)	14	100%	\$67,065	85%	\$76,820



National Park College - 2018 Economic Security Report

	d 2016	2016 and 2017	7 First Year Er	mployment Repo	rted in Arkansas
Certificates of Proficiency Grad	duates	% Employed	Average	% Full-Time	Full-Time Avg.
ALL AREAS OF STUDY	109	83%	\$20,314	58%	\$27,362
BUSINESS, MANAGEMENT & MARKETING					
Hospitality Administration/Management, General (52.0901)	14	79%	\$13,949	38%	\$22,659
HEALTH PROFESSIONS					
Emergency Medical Technology/Technician (EMT Paramedic) (51.0904)	38	95%	\$23,904	78%	\$27,680
LIBERAL ARTS & SCI., GEN. STUDIES					
Liberal Arts and Sciences/Liberal Studies (24.0101)	40	78%	\$17,615	48%	\$26,961
2015 and	1 2016	2016 and 2017	7 Eirct Voor Er	malaumant Bana	rtad in Arkancas
	u 2010	2010 and 2017	riist ieai Ei	пріоўшені керо	rteu III Arkansas
Tochnical Cartificatos		% Employed	Average	% Full-Time	Full-Time Avg.
Tochnical Cartificatos					
Technical Certificates Grad	duates	% Employed	Average	% Full-Time	Full-Time Avg.
Technical Certificates ALL AREAS OF STUDY	duates	% Employed	Average	% Full-Time	Full-Time Avg.
Technical Certificates ALL AREAS OF STUDY HEALTH PROFESSIONS	duates 115	% Employed 82%	Average \$24,447	% Full-Time 61%	Full-Time Avg. \$28,644
Technical Certificates ALL AREAS OF STUDY HEALTH PROFESSIONS Licensed Practical/Vocational Nurse Training (51.3901)	duates 115	% Employed 82%	Average \$24,447	% Full-Time 61%	Full-Time Avg. \$28,644
ALL AREAS OF STUDY HEALTH PROFESSIONS Licensed Practical/Vocational Nurse Training (51.3901) MECHANIC & REPAIR TECHNOLOGIES Automobile/Automotive Mechanics Technology/Technician	duates 115 37	% Employed 82% 97%	Average \$24,447 \$26,541	% Full-Time 61% 66%	\$28,644 \$31,681
ALL AREAS OF STUDY HEALTH PROFESSIONS Licensed Practical/Vocational Nurse Training (51.3901) MECHANIC & REPAIR TECHNOLOGIES Automobile/Automotive Mechanics Technology/Technician (47.0604) Heating, Air Conditioning, Ventilation and Refrigeration	115 37 18	% Employed 82% 97% 78%	Average \$24,447 \$26,541 \$23,278	% Full-Time 61% 66%	\$28,644 \$31,681 \$29,154



National Park College - 2018 Economic Security Report

	nd 2016	2016 and 201	7 First Year Eı	mployment Repo	rted in Arkansas
Associate Degrees Grand	aduates	% Employed	Average	% Full-Time	Full-Time Avg.
ALL AREAS OF STUDY	633	76%	\$27,005	58%	\$38,431
BUSINESS, MANAGEMENT & MARKETING					
Business/Commerce, General (52.0101)	20	80%	\$25,235	67%	\$25,414
COMPUTER & INFORMATION SCIENCES					
Computer and Information Sciences, General (11.0101)	25	76%	\$37,578	63%	\$41,784
HEALTH PROFESSIONS					
Clinical/Medical Laboratory Technician (51.1004)	12	100%	\$29,339	86%	\$33,233
Health Information/Medical Records Technology/Technician (51.0707)	17	94%	\$28,666	85%	\$32,540
Radiologic Technology/Science - Radiographer (51.0911)	16	88%	\$37,472	75%	\$41,269
Registered Nursing/Registered Nurse (51.3801)	94	91%	\$45,841	77%	\$49,070
Respiratory Care Therapy/Therapist (51.0908)	12	92%	\$44,690	82%	\$45,155
LAW ENFORCEMENT & PROTECTIVE SERV.					
Criminal Justice/Police Science (43.0107)	45	71%	\$22,875	44%	\$34,248
LIBERAL ARTS & SCI., GEN. STUDIES					
General Studies (24.0102)	265	70%	\$17,902	45%	\$27,644
Liberal Arts and Sciences/Liberal Studies (24.0101)	41	78%	\$23,919	54%	\$32,155
MULTI/INTERDISCIPLINARY STUDIES					
Multi-/Interdisciplinary Studies, Other (30.9999)	14	50%	\$20,965	40%	\$32,184
VISUAL & PERFORMING ARTS					
Commercial and Advertising Art (50.0402)	12	58%	\$14,656	30%	\$24,335



North Arkansas College - 2018 Economic Security Report

	d 2016	2016 and 2017	7 First Year E	mployment Repo	rted in Arkansas
Certificates of Proficiency Gra	duates	% Employed	Average	% Full-Time	Full-Time Avg.
ALL AREAS OF STUDY	276	72%	\$18,167	41%	\$27,711
HEALTH PROFESSIONS					
Emergency Medical Technology/Technician (EMT Paramedic) (51.0904)	52	75%	\$17,399	44%	\$28,063
Nursing Assistant/Aide and Patient Care Assistant/Aide (51.3902)	22	68%	\$8,329	30%	\$18,253
MECHANIC & REPAIR TECHNOLOGIES					
Automobile/Automotive Mechanics Technology/Technician (47.0604)	30	73%	\$13,898	31%	\$26,424
PRECISION PRODUCTION					
Welding Technology/Welder (48.0508)	67	72%	\$17,039	39%	\$26,302
TRANSPORTATION & MATERIALS MOVING					
Truck and Bus Driver/Commercial Vehicle Operator and Instructor (49.0205)	61	74%	\$25,865	53%	\$29,868
2015 an	d 2016	2016 and 2017	7 First Year Eı	mployment Repo	rted in Arkansas
Technical Certificates Gra	duates	% Employed	Average	% Full-Time	Full-Time Avg.
ALL AREAS OF STUDY	214	71%	\$20,329	49%	\$29,297
HEALTH PROFESSIONS					
HEALTH PROFESSIONS AND RELATED PROGRAMS (51.0000)	54	61%	\$16,170	38%	\$26,539
Licensed Practical/Vocational Nurse Training (51.3901)	29	93%	\$26,652	76%	\$30,803
LIBERAL ARTS & SCI., GEN. STUDIES					
Liberal Arts and Sciences/Liberal Studies (24.0101)	37	70%	\$19,786	47%	\$26,584
PRECISION PRODUCTION					
Welding Technology/Welder (48.0508)	19	74%	\$21,587	40%	\$39,316
TRANSPORTATION & MATERIALS MOVING					
Construction/Heavy Equipment/Earthmoving Equipment Operation (49.0202)	14	50%	\$16,869	25%	\$21,347







North Arkansas College - 2018 Economic Security Report

	and 2016	2016 and 2017 First Year Employment Reported in Arkansas			
Associate Degrees	Graduates	% Employed	Average	% Full-Time	Full-Time Avg.
ALL AREAS OF STU	DY 558	72%	\$25,507	51%	\$36,052
BUSINESS, MANAGEMENT & MARKETING					
Business/Commerce, General (52.010	01) 69	83%	\$21,799	59%	\$27,684
COMPUTER & INFORMATION SCIENCES					
Computer and Information Sciences, General (11.010)1) 22	82%	\$27,162	53%	\$38,349
HEALTH PROFESSIONS					
Clinical/Medical Laboratory Technician (51.100)4) 12	75%	\$33,389	64%	\$33,660
Medical Radiologic Technology/Science - Radiation Therapi (51.090		59%	\$29,552	47%	\$34,313
Registered Nursing/Registered Nurse (51.380)1) 73	77%	\$44,309	67%	\$51,714
LIBERAL ARTS & SCI., GEN. STUDIES					
General Studies (24.010)2) 92	70%	\$23,183	43%	\$32,150
Liberal Arts and Sciences/Liberal Studies (24.010	195	68%	\$18,895	45%	\$31,791
MULTI/INTERDISCIPLINARY STUDIES					
Multi-/Interdisciplinary Studies, Other (30.999	99) 17	65%	\$25,231	31%	\$40,121



Northwest Arkansas Community College - 2018 Economic Security Report

Liberal Arts and Sciences/Liberal Studies (24.0101)

	2015 and	2016	2016 and 2017	7 First Year En	nployment Repo	rted in Arkansas
Certificates of Proficiency	Grad	luates	% Employed	Average	% Full-Time	Full-Time Avg.
ALL A	AREAS OF STUDY	124	84%	\$26,345	63%	\$35,443
HEALTH PROFESSIONS						
Emergency Medical Technology/Technician (E	EMT Paramedic) (51.0904)	90	87%	\$28,686	69%	\$38,039
	2015 and	2016	2016 and 2017	7 First Year En	nployment Repo	rted in Arkansas
Technical Certificates	Grad	luates	% Employed	Average	% Full-Time	Full-Time Avg.
ALL A	AREAS OF STUDY	56	79%	\$24,140	64%	\$27,521
HEALTH PROFESSIONS						
Dental Assisting/Ass	sistant (51.0601)	23	87%	\$22,048	78%	\$24,662

75%

16

\$21,954



54%

\$25,044

Northwest Arkansas Community College - 2018 Economic Security Report

	d 2016	016 2016 and 2017 First Year Employmen		mployment Repo	nt Reported in Arkansas	
Associate Degrees Gra	duates	% Employed	Average	% Full-Time	Full-Time Avg.	
ALL AREAS OF STUDY	1,273	78%	\$29,899	62%	\$39,916	
BUSINESS, MANAGEMENT & MARKETING						
Business Administration and Management, General (52.0201)	106	74%	\$32,183	61%	\$42,366	
Business/Commerce, General (52.0101)	51	71%	\$40,355	58%	\$50,026	
COMPUTER & INFORMATION SCIENCES						
Computer and Information Sciences, General (11.0101)	31	77%	\$38,430	67%	\$45,284	
EDUCATION						
Early Childhood Education and Teaching (13.1210)	16	88%	\$18,478	64%	\$22,917	
ENGINEERING TECHNOLOGY						
Drafting and Design Technology/Technician, General (15.1301)	12	67%	\$47,207	55%	\$50,684	
Environmental Engineering Technology/Environmental Technology (15.0507)	14	64%	\$27,969	54%	\$31,791	
HEALTH PROFESSIONS						
Health Information/Medical Records Technology/Technician (51.0707)	21	90%	\$20,060	57%	\$28,292	
Physical Therapy Technician/Assistant (51.0806)	27	81%	\$40,206	73%	\$44,745	
Registered Nursing/Registered Nurse (51.3801)	160	91%	\$47,377	79%	\$50,500	
Respiratory Care Therapy/Therapist (51.0908)	20	90%	\$39,130	84%	\$42,038	
LAW ENFORCEMENT & PROTECTIVE SERV.						
Criminal Justice/Safety Studies (43.0104)	24	83%	\$28,152	76%	\$31,263	
Fire Services Administration (43.0202)	12	83%	\$49,587	71%	\$52,227	
LEGAL PROFESSIONS & STUDIES						
Legal Assistant/Paralegal (22.0302)	21	100%	\$29,107	82%	\$35,138	
LIBERAL ARTS & SCI., GEN. STUDIES						
General Studies (24.0102)	42	69%	\$27,811	42%	\$36,105	
Liberal Arts and Sciences/Liberal Studies (24.0101)	622	74%	\$22,714	54%	\$34,414	
PERSONAL & CULINARY SERVICES						
Culinary Arts/Chef Training (12.0503)	31	87%	\$23,208	59%	\$28,140	







Northwest Arkansas Community College - 2018 Economic Security Report

	2015 an	d 2016	2016 and 2017	7 First Year Er	mployment Repo	rted in Arkansas
Associate Degrees		duates	% Employed	Average	% Full-Time	Full-Time Avg.
VISUAL & PERFORMING	ARTS					
	Commercial and Advertising Art (50.0402)	29	72%	\$21,049	52%	\$24,497



Ozarka College - 2018 Economic Security Report

2	015 and 20 1	L6	2016 and 2017	First Year En	nployment Repo	rted in Arkansas
Certificates of Proficiency	Graduat	es	% Employed	Average	% Full-Time	Full-Time Avg.
ALL AREAS OF S	STUDY 18	31	78%	\$11,780	39%	\$20,081
FAMILY & CONSUMER SCIENCES						
Child Development (19.	0706) 2	23	100%	\$11,211	39%	\$18,441
HEALTH PROFESSIONS						
Emergency Medical Technology/Technician (EMT Param (51.	nedic) 2 0904)	l1	55%	\$16,929	38%	\$22,410
HEALTH PROFESSIONS AND RELATED PROGRAMS (51.	0000) 5	53	79%	\$13,650	52%	\$20,581
Nursing Assistant/Aide and Patient Care Assistant/Aide (51.	3902) 8	35	76%	\$9,689	28%	\$18,571
	015 and 20 1	L6	2016 and 2017	First Year En	nployment Repo	rted in Arkansas
Technical Certificates	Graduat	es	% Employed	Average	% Full-Time	Full-Time Avg.
ALL AREAS OF S	STUDY 14	15	83%	\$22,583	55%	\$29,745
HEALTH PROFESSIONS						
Licensed Practical/Vocational Nurse Training (51.	3901) 12	26	83%	\$24,377	58%	\$31,020



Ozarka College - 2018 Economic Security Report

	.015 and 2016	2016 and 201	7 First Year Employment Reported in Arkans		
Associate Degrees	Graduates	% Employed	Average	% Full-Time	Full-Time Avg.
ALL AREAS OF S	STUDY 326	73%	\$25,753	59%	\$34,779
BUSINESS, MANAGEMENT & MARKETING					
Business/Commerce, General (52,	.0101) 12	58%	\$14,620	33%	\$24,143
EDUCATION					
Junior High/Intermediate/Middle School Education and Tea (13)	ching 13 .1203)	77%	\$17,103	78%	\$21,462
Teacher Education, Multiple Levels (13.	.1206) 24	75%	\$19,281	67%	\$25,439
HEALTH PROFESSIONS					
Health Information/Medical Records Technology/Techi (51.	nician 22 .0707)	59%	\$18,382	43%	\$21,792
Registered Nursing/Registered Nurse (51)	.3801) 76	92%	\$46,574	86%	\$48,699
LAW ENFORCEMENT & PROTECTIVE SERV.					
Criminal Justice/Safety Studies (43.	.0104) 17	71%	\$24,691	70%	\$27,961
LIBERAL ARTS & SCI., GEN. STUDIES					
Liberal Arts and Sciences/Liberal Studies (24)	.0101) 85	61%	\$15,640	43%	\$23,925
MULTI/INTERDISCIPLINARY STUDIES					
Multi-/Interdisciplinary Studies, Other (30	.9999) 42	64%	\$14,222	34%	\$21,503
PERSONAL & CULINARY SERVICES					
Culinary Arts and Related Services, Other (12	.0599) 12	83%	\$12,472	45%	\$18,135



Phillips Community College of the U A - 2018 Economic Security Report

	2015 an	d 201 6	2016 and 2017	7 First Year En	nployment Repo	rted in Arkansas
Certificates of Proficiency	Gra	duates	% Employed	Average	% Full-Time	Full-Time Avg.
ALL AREAS	OF STUDY	224	73%	\$9,351	21%	\$26,566
HEALTH PROFESSIONS						
Health Information/Medical Records Technology/T	echnician (51.0707)	15	87%	\$21,790	50%	\$31,524
Nursing Assistant/Aide and Patient Care Assistant/Aide PRECISION PRODUCTION	(51.3902)	12	83%	\$13,297	38%	\$18,029
Welding Technology/Welder	(48.0508)	21	76%	\$17,318	38%	\$27,340
		d 2016	2016 and 2017	7 First Year En	nployment Repo	rted in Arkansas
Technical Certificates	Gra	duates	% Employed	Average	% Full-Time	Full-Time Avg.

Tachnical Cartificator	2015 and	2015 and 2016 2016 and 2017 First Year Employment Reported					
Technical Certificates	Grad	luates	% Employed	Average	% Full-Time	Full-Time Avg.	
ALL AREAS	S OF STUDY	76	72%	\$22,516	50%	\$30,871	
HEALTH PROFESSIONS							
Licensed Practical/Vocational Nurse Training	g (51.3901)	20	80%	\$34,166	65%	\$37,063	
Phlebotomy Technician/Phlebotomis	t (51.1009)	21	81%	\$14,977	60%	\$22,022	
PRECISION PRODUCTION							
Welding Technology/Welde	r (48.0508)	15	87%	\$25,097	69%	\$30,620	



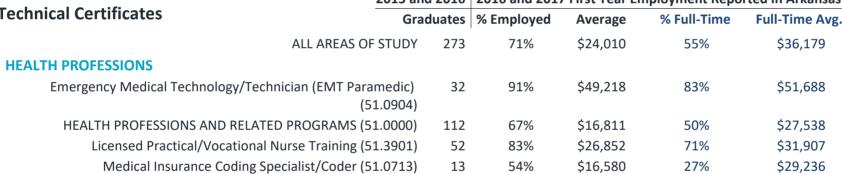
Phillips Community College of the U A - 2018 Economic Security Report

	2015 and 20	16	2016 and 2017	First Year E	mployment Repo	rted in Arkansas
Associate Degrees	Graduat	es	% Employed	Average	% Full-Time	Full-Time Avg.
ALL AREAS OF S	STUDY 2	68	72%	\$21,426	50%	\$33,279
BUSINESS, MANAGEMENT & MARKETING						
Administrative Assistant and Secretarial Science, General (52.	.0401)	17	65%	\$13,466	36%	\$20,840
EDUCATION						
Early Childhood Education and Teaching (13.	.1210)	14	93%	\$19,297	90%	\$21,377
HEALTH PROFESSIONS						
Clinical/Medical Laboratory Technician (51.	.1004)	13	62%	\$28,594	64%	\$31,308
Registered Nursing/Registered Nurse (51.	.3801)	36	56%	\$47,297	48%	\$53,821
LIBERAL ARTS & SCI., GEN. STUDIES						
Liberal Arts and Sciences/Liberal Studies (24.	.0101) 1	49	76%	\$16,118	43%	\$29,912
PUBLIC ADMIN. & SOCIAL SERVICE						
Social Work (44.	.0701)	13	77%	\$23,083	71%	\$22,876



South Arkansas Community College - 2018 Economic Security Report

	2015 and 20	16	2016 and 2017	7 First Year En	nployment Repo	rted in Arkansas
Certificates of Proficiency	Graduat	es	% Employed	Average	% Full-Time	Full-Time Avg.
ALL AREAS OF S	STUDY 1	99	68%	\$16,907	37%	\$32,549
HEALTH PROFESSIONS						
Emergency Medical Technology/Technician (EMT Param (51.	nedic) .0904)	13	62%	\$30,128	63%	\$38,594
Phlebotomy Technician/Phlebotomist (51.	.1009)	19	63%	\$14,986	38%	\$21,165
MECHANIC & REPAIR TECHNOLOGIES						
Automobile/Automotive Mechanics Technology/T	nician .0604)	17	59%	\$16,916	44%	\$22,461
PRECISION PRODUCTION						
Welding Technology/Welder (48.	.0508)	78	73%	\$18,866	37%	\$34,702
	2015 and 20	16	2016 and 2017	7 First Year En	nployment Repo	rted in Arkansas
Technical Certificates	Graduat	es	% Employed	Average	% Full-Time	Full-Time Avg.
ALL AREAS OF S	STUDY 2	73	71%	\$24,010	55%	\$36,179
HEALTH PROFESSIONS						
Emergency Medical Technology/Technician (EMT Param	nedic)	32	91%	\$49,218	83%	\$51,688





South Arkansas Community College - 2018 Economic Security Report

	5 and 2016	2016 and 201	7 First Year Er	First Year Employment Reported in Arkansa			
Associate Degrees	Graduates	% Employed	Average	% Full-Time	Full-Time Avg		
ALL AREAS OF STU	JDY 323	76%	\$34,274	59%	\$45,239		
BUSINESS, MANAGEMENT & MARKETING							
Business, Management, Marketing, and Related Support Servic Other (52.99		73%	\$34,645	64%	\$45,121		
EDUCATION							
Early Childhood Education and Teaching (13.12	10) 16	88%	\$18,820	57%	\$23,160		
HEALTH PROFESSIONS							
Medical Radiologic Technology/Science - Radiation Therap (51.09		92%	\$28,281	77%	\$33,005		
Occupational Therapist Assistant (51.08	03) 24	83%	\$39,811	58%	\$52,681		
Physical Therapy Technician/Assistant (51.08	06) 34	82%	\$48,072	68%	\$53,205		
Registered Nursing/Registered Nurse (51.38	01) 57	63%	\$52,142	57%	\$54,660		
Surgical Technology/Technologist (51.09	09) 12	83%	\$21,370	55%	\$30,524		
LAW ENFORCEMENT & PROTECTIVE SERV.							
Criminal Justice/Police Science (43.01	07) 19	89%	\$22,049	57%	\$31,311		
LIBERAL ARTS & SCI., GEN. STUDIES							
General Studies (24.01	02) 72	72%	\$23,415	50%	\$38,891		
SCIENCE TECHNOLOGIES							
Chemical Technology/Technician (41.03	01) 18	83%	\$40,676	60%	\$56,442		



Southeast Arkansas College - 2018 Economic Security Report

ortiticates at Draticiansu			2010 and 2017	THISC TEAT LI	ipioyillelit kepo	rted in Arkansas
Certificates of Proficiency	Gra	duates	% Employed	Average	% Full-Time	Full-Time Avg.
ALL AREAS (OF STUDY	178	82%	\$17,234	44%	\$28,555
HEALTH PROFESSIONS						
Emergency Medical Technology/Technician (EMT Pa	ramedic) (51.0904)	24	92%	\$22,343	56%	\$33,155
Nursing Assistant/Aide and Patient Care Assistant/Aide PRECISION PRODUCTION	(51.3902)	108	81%	\$15,312	42%	\$21,089
Welding Technology/Welder	(48.0508)	19	84%	\$22,970	54%	\$36,038

Tachnical Cartificatos	2015 and 20	16	2016 and 2017 First Year Employment Reported in Arkansas				
Technical Certificates	Graduat	es	% Employed	Average	% Full-Time	Full-Time Avg.	
ALL AREAS O	F STUDY	77	87%	\$28,304	67%	\$34,801	
HEALTH PROFESSIONS							
HEALTH PROFESSIONS AND RELATED PROGRAMS (51.0000)	18	94%	\$20,367	73%	\$27,707	
Licensed Practical/Vocational Nurse Training (51.3901)	15	100%	\$33,373	89%	\$36,208	



Southeast Arkansas College - 2018 Economic Security Report

	2015 and 20	16	2016 and 2017	First Year E	Employment Repoi	rted in Arkansas
Associate Degrees	Graduat	tes	% Employed	Average	% Full-Time	Full-Time Avg.
ALL AREAS OF	STUDY 3	73	79%	\$27,843	62%	\$38,065
BUSINESS, MANAGEMENT & MARKETING						
Business/Commerce, General (52	2.0101)	47	74%	\$19,196	38%	\$35,968
COMPUTER & INFORMATION SCIENCES						
Computer Systems Networking and Telecommunications (11	1.0901)	30	60%	\$25,589	65%	\$27,562
FAMILY & CONSUMER SCIENCES						
Child Care Provider/Assistant (19	9.0709)	19	84%	\$17,960	50%	\$25,094
HEALTH PROFESSIONS						
Medical Radiologic Technology/Science - Radiation The (51	erapist L.0907)	22	91%	\$38,153	80%	\$39,773
Registered Nursing/Registered Nurse (53	1.3801)	53	96%	\$46,106	81%	\$48,874
Respiratory Care Therapy/Therapist (51	L.0908)	13	92%	\$36,295	75%	\$42,617
Surgical Technology/Technologist (51	L.0909)	24	75%	\$36,657	75%	\$38,611
LAW ENFORCEMENT & PROTECTIVE SERV.						
Criminal Justice/Safety Studies (43	3.0104)	23	70%	\$24,503	44%	\$27,755
LIBERAL ARTS & SCI., GEN. STUDIES						
General Studies (24	1.0102)	67	76%	\$18,785	54%	\$28,437
Liberal Arts and Sciences/Liberal Studies (24	1.0101)	48	69%	\$13,930	30%	\$23,694
MULTI/INTERDISCIPLINARY STUDIES						
Multi-/Interdisciplinary Studies, Other (30	0.9999)	11	91%	\$35,161	83%	\$43,883



Southern Arkansas University - Magnolia - 2018 Economic Security Report

		2016	2016 and 2017	First Year Employment Reported in Arkansas			
Associate Degrees	Grad	uates	% Employed	Average	% Full-Time	Full-Time Avg.	
ALL AREAS	OF STUDY	96	47%	\$26,566	26%	\$41,676	
HEALTH PROFESSIONS							
Registered Nursing/Registered Nurse	(51.3801)	43	30%	\$41,137	17%	\$52,654	
LIBERAL ARTS & SCI., GEN. STUDIES							
General Studies	(24.0102)	43	63%	\$21,451	42%	\$34,900	





Southern Arkansas University - Magnolia - 2018 Economic Security Report

	nd 2016	2016 and 201	7 First Year Er	mployment Repo	oorted in Arkansas		
Baccalaureate Degrees Gra	duates	% Employed	Average	% Full-Time	Full-Time Avg.		
ALL AREAS OF STUDY	846	62%	\$29,862	45%	\$38,766		
AGRICULTURE							
Agricultural Business and Management, General (01.0101)	49	71%	\$35,791	57%	\$44,763		
BIOLOGICAL & BIOMEDICAL SCIENCES							
Biology/Biological Sciences, General (26.0101)	59	51%	\$13,388	19%	\$30,083		
BUSINESS, MANAGEMENT & MARKETING							
Accounting (52.0301)	32	75%	\$29,751	64%	\$35,658		
Business/Commerce, General (52.0101)	129	55%	\$32,111	34%	\$42,854		
COMMUNICATION & JOURNALISM							
Journalism (09.0401)	19	47%	\$16,869	20%	\$25,909		
COMPUTER & INFORMATION SCIENCES							
Computer and Information Sciences, General (11.0101)	12	42%	\$33,192	36%	\$37,090		
EDUCATION							
Early Childhood Education and Teaching (13.1210)	68	91%	\$32,245	81%	\$34,718		
Physical Education Teaching and Coaching (13.1314)	18	83%	\$35,902	75%	\$39,673		
HEALTH PROFESSIONS							
Registered Nursing/Registered Nurse (51.3801)	89	65%	\$45,586	53%	\$51,805		
LAW ENFORCEMENT & PROTECTIVE SERV.							
Criminal Justice/Safety Studies (43.0104)	53	70%	\$27,134	59%	\$31,262		
LIBERAL ARTS & SCI., GEN. STUDIES							
General Studies (24.0102)	48	54%	\$20,684	30%	\$31,242		
PARKS, RECREATION, LEISURE & FITNESS							
Kinesiology and Exercise Science (31.0505)	32	41%	\$20,981	20%	\$26,267		
PHYSICAL SCIENCES							
Physics, Other (40.0899)	29	69%	\$57,458	68%	\$58,174		
PSYCHOLOGY							
Psychology, General (42.0101)	63	63%	\$18,512	34%	\$27,624		



Southern Arkansas University - Magnolia - 2018 Economic Security Report

	and 2016	2016 and 201	7 First Year E	mployment Repo	rted in Arkansas
Baccalaureate Degrees	Graduates	% Employed	Average	% Full-Time	Full-Time Avg.
PUBLIC ADMIN. & SOCIAL SERVICE					
Social Work (44.070	1) 27	56%	\$23,510	39%	\$30,187
VISUAL & PERFORMING ARTS					
Fine/Studio Arts, General (50.070	2) 18	50%	\$13,061	18%	\$18,787
	and 2016	2016 and 201	7 First Year E	mployment Repo	rted in Arkansas
Master's Degrees	Graduates	% Employed	Average	% Full-Time	Full-Time Avg.
ALL AREAS OF STUD	OY 432	53%	\$45,450	45%	\$48,576
AGRICULTURE					
AGRICULTURE, AGRICULTURE OPERATIONS, AND RELATE SCIENCES (01.000		79%	\$42,300	64%	\$46,881
BUSINESS, MANAGEMENT & MARKETING					
Business Administration and Management, General (52.020	1) 62	74%	\$56,366	65%	\$62,721
COMPUTER & INFORMATION SCIENCES					
Computer and Information Sciences, General (11.010	1) 155	5%	\$50,748	3%	\$57,818
EDUCATION					
Counselor Education/School Counseling and Guidance Service (13.110		79%	\$34,020	58%	\$40,024
Educational/Instructional Technology (13.050	1) 20	100%	\$46,943	94%	\$47,762
Elementary Education and Teaching (13.120	2) 20	85%	\$39,123	80%	\$41,288
Secondary Education and Teaching (13.120	5) 14	64%	\$45,291	54%	\$47,300
Student Counseling and Personnel Services, Other (13.119	9) 27	89%	\$42,271	80%	\$44,884
Teacher Education and Professional Development, Specific Leve and Methods, Other (13.129		93%	\$41,282	88%	\$41,371
PARKS, RECREATION, LEISURE & FITNESS					
Health and Physical Education/Fitness, General (31.050	1) 27	33%	\$41,675	24%	\$52,743
PUBLIC ADMIN. & SOCIAL SERVICE					
Public Administration (44.040	1) 13	85%	\$42,550	73%	\$42,268







Southern Arkansas University - Tech - 2018 Economic Security Report

	d 2016	2016 and 2017	7 First Year E	mployment Repo	rted in Arkansas
Certificates of Proficiency Gra	duates	% Employed	Average	% Full-Time	Full-Time Avg.
ALL AREAS OF STUDY	401	80%	\$18,638	47%	\$33,088
FAMILY & CONSUMER SCIENCES					
Child Care Provider/Assistant (19.0709)	19	95%	\$14,258	50%	\$16,987
HEALTH PROFESSIONS					
HEALTH PROFESSIONS AND RELATED PROGRAMS (51.0000)	85	74%	\$7,195	28%	\$16,940
Nursing Assistant/Aide and Patient Care Assistant/Aide (51.3902)	109	72%	\$8,515	21%	\$19,600
LAW ENFORCEMENT & PROTECTIVE SERV.					
Fire Science/Fire-fighting (43.0203)	115	91%	\$35,298	74%	\$38,508
PRECISION PRODUCTION					
Welding Technology/Welder (48.0508)	39	79%	\$20,992	42%	\$34,039
2015 an	d 2016	2016 and 201	7 Eirst Voor F	mployment Repo	rtad in Arkansas
Tachnical Cartificatos		% Employed	Average	% Full-Time	Full-Time Avg.
ALL AREAS OF STUDY	540	91%	\$32,215	76%	\$36,684
HEALTH PROFESSIONS					
Licensed Practical/Vocational Nurse Training (51.3901)	27	93%	\$33,082	85%	\$34,385
LAW ENFORCEMENT & PROTECTIVE SERV.					
Criminal Justice/Police Science (43.0107)	417	95%	\$33,105	80%	\$36,714
MECHANIC & REPAIR TECHNOLOGIES					
Airframe Mechanics and Aircraft Maintenance	22	36%	\$19,550	24%	\$23,604
Technology/Technician (47.0607)					
NATURAL RESOURCES & CONSERVATION					
Natural Resources Management and Policy, Other (03.0299)	17	100%	\$43,781	94%	\$44,685
PRECISION PRODUCTION					



Southern Arkansas University - Tech - 2018 Economic Security Report

	2015 and	2016	2016 and 2017	7 First Year Er	nployment Repo	rted in Arkansas
Associate Degrees	Grad	luates	% Employed	Average	% Full-Time	Full-Time Avg.
ALL AREAS OF S	STUDY	251	83%	\$25,852	55%	\$38,394
BUSINESS, MANAGEMENT & MARKETING						
Business Administration and Management, General (52.	.0201)	20	65%	\$24,326	38%	\$36,247
Office Management and Supervision (52.	.0204)	14	93%	\$16,320	50%	\$26,065
COMPUTER & INFORMATION SCIENCES						
Computer Software and Media Applications, Other (11.	.0899)	23	78%	\$18,772	53%	\$29,781
LIBERAL ARTS & SCI., GEN. STUDIES						
General Studies (24.	.0102)	31	71%	\$14,356	38%	\$26,898
MECHANIC & REPAIR TECHNOLOGIES						
Heavy/Industrial Equipment Maintenance Technologies, (47.	Other .0399)	29	83%	\$35,923	75%	\$43,676
MULTI/INTERDISCIPLINARY STUDIES						
Multi-/Interdisciplinary Studies, Other (30.	.9999)	97	89%	\$25,433	52%	\$40,758



U A Community College at Batesville - 2018 Economic Security Report

Licensed Practical/Vocational Nurse Training (51.3901)

		nd 2016	2016 and 2017	First Year Employment Reported in Arkansas			
Certificates of Proficiency	Gra	duates	% Employed	Average	% Full-Time	Full-Time Avg.	
ALL AREAS OF	STUDY	204	85%	\$16,296	53%	\$24,415	
EDUCATION							
Early Childhood Education and Teaching (1	3.1210)	13	92%	\$14,513	89%	\$16,315	
HEALTH PROFESSIONS							
Emergency Medical Technology/Technician (EMT Para (5	medic) 1.0904)	28	89%	\$19,776	62%	\$26,049	
Nursing Assistant/Aide and Patient Care Assistant/Aide (5 PRECISION PRODUCTION	1.3902)	121	83%	\$12,991	37%	\$20,881	
Welding Technology/Welder (4	8.0508)	30	90%	\$24,770	65%	\$32,127	
	2015 ar	nd 2016	2016 and 2017	7 First Year Er	nployment Repo	rted in Arkansas	
Technical Certificates	Gra	duates	% Employed	Average	% Full-Time	Full-Time Avg.	
ALL AREAS OF	STUDY	81	73%	\$25,095	50%	\$30,613	
HEALTH PROFESSIONS							

78%

45

\$28,512



63%

\$30,393

U A Community College at Batesville - 2018 Economic Security Report

	2015 and 2	2016	2016 and 2017	7 First Year Employment Reported in Arkansa			
Associate Degrees	Gradu	ates	% Employed	Average	% Full-Time	Full-Time Avg.	
ALL AREAS OF	STUDY	397	85%	\$27,962	69%	\$39,968	
BUSINESS, MANAGEMENT & MARKETING							
Business/Commerce, General (52	.0101)	46	80%	\$21,120	62%	\$28,284	
EDUCATION							
Early Childhood Education and Teaching (13	.1210)	14	93%	\$16,217	67%	\$20,478	
HEALTH PROFESSIONS							
Registered Nursing/Registered Nurse (51	3801)	131	95%	\$46,551	84%	\$49,307	
LIBERAL ARTS & SCI., GEN. STUDIES							
Liberal Arts and Sciences/Liberal Studies (24	.0101)	172	78%	\$14,695	49%	\$25,218	
MECHANIC & REPAIR TECHNOLOGIES							
Electrical/Electronics Equipment Installation and Repair, Go (47	eneral .0101)	13	92%	\$33,005	64%	\$43,976	



U A Community College at Hope - 2018 Economic Security Report

		d 2016	2016 and 201	First Year Employment Reported in Arkansas			
Certificates of Proficiency	Grad	duates	% Employed	Average	% Full-Time	Full-Time Avg.	
ALL A	REAS OF STUDY	179	76%	\$15,939	39%	\$24,183	
FAMILY & CONSUMER SCIENCES							
Child Care Provider/Assi	stant (19.0709)	32	75%	\$16,448	53%	\$18,660	
HEALTH PROFESSIONS							
Emergency Care Attendant (EMT Ambula	ance) (51.0810)	29	76%	\$20,846	42%	\$28,059	
Nursing Assistant/Aide and Patient Care Assistant,	/Aide (51.3902)	66	83%	\$11,398	35%	\$21,969	
PRECISION PRODUCTION							
Welding Technology/W	elder (48.0508)	18	78%	\$18,892	31%	\$23,541	
	2015 and	d 20 16	2016 and 201	7 First Year En	nployment Repo	rted in Arkansas	
Technical Certificates	Grad	duates	% Employed	Average	% Full-Time	Full-Time Avg.	
ALL A	REAS OF STUDY	149	71%	\$21,058	45%	\$32,988	
LIBEDAL ADTO & SCI GENI STUDIES							

Technical Certificates	2015 and 2016		2016 and 2017 First Year Employment Reported in Arkansas			
	Grad	duates	% Employed	Average	% Full-Time	Full-Time Avg.
ALL AREAS OF	STUDY	149	71%	\$21,058	45%	\$32,988
LIBERAL ARTS & SCI., GEN. STUDIES						
Liberal Arts and Sciences/Liberal Studies (24	1.0101)	51	67%	\$17,007	48%	\$31,484
MECHANIC & REPAIR TECHNOLOGIES						
Heating, Air Conditioning, Ventilation and Refrige	eration	12	67%	\$20,955	50%	\$26,478
Maintenance Technology/Technician (47	7.0201)					
Industrial Electronics Technology/Technician (47	7.0105)	16	94%	\$26,132	42%	\$49,270



U A Community College at Hope - 2018 Economic Security Report

	5 and 2016	2016 and 2017 First Year Employment Reported in Arkansas			
Associate Degrees	Graduates	% Employed	Average	% Full-Time	Full-Time Avg.
ALL AREAS OF STU	DY 328	66%	\$24,391	41%	\$37,170
BUSINESS, MANAGEMENT & MARKETING					
Business/Commerce, General (52.010	01) 28	79%	\$15,682	38%	\$28,160
ENGINEERING TECHNOLOGY					
Electrical, Electronic and Communications Engineeri Technology/Technician (15.030	•	71%	\$41,161	57%	\$47,204
FAMILY & CONSUMER SCIENCES					
Child Care and Support Services Management (19.07)	08) 11	100%	\$14,462	50%	\$20,349
HEALTH PROFESSIONS					
Medical Office Management/Administration (51.070	05) 16	81%	\$16,672	57%	\$20,994
Registered Nursing/Registered Nurse (51.38)	01) 39	44%	\$47,843	37%	\$54,582
LIBERAL ARTS & SCI., GEN. STUDIES					
General Studies (24.010	02) 59	80%	\$22,528	53%	\$28,245
Liberal Arts and Sciences/Liberal Studies (24.01)	01) 106	56%	\$18,593	28%	\$35,189
MULTI/INTERDISCIPLINARY STUDIES					
Multi-/Interdisciplinary Studies, Other (30.99	99) 17	82%	\$37,387	59%	\$47,515
PERSONAL & CULINARY SERVICES					
Funeral Service and Mortuary Science, General (12.030	01) 18	56%	\$34,621	31%	\$47,911



U A Community College at Morrilton - 2018 Economic Security Report

Welding Technology/Welder (48.0508)

	015 and 2016	2016 and 2017 First Year Employment Reported in Arkansas			
Certificates of Proficiency	Graduates	% Employed	Average	% Full-Time	Full-Time Avg.
ALL AREAS OF S	STUDY 42	90%	\$18,162	50%	\$32,068
HEALTH PROFESSIONS					
Emergency Medical Technology/Technician (EMT Param (51.	nedic) 14 0904)	93%	\$18,381	67%	\$29,044
	015 and 2016		7 First Year Er	mployment Repo	rted in Arkansas
Technical Certificates	015 and 2016 Graduates		7 First Year Er Average	mployment Repo % Full-Time	rted in Arkansas Full-Time Avg.
	Graduates	% Employed			
Technical Certificates	Graduates	% Employed	Average	% Full-Time	Full-Time Avg.
Technical Certificates ALL AREAS OF S	Graduates STUDY 76	% Employed 83%	Average	% Full-Time	Full-Time Avg.
Technical Certificates ALL AREAS OF S HEALTH PROFESSIONS	Graduates STUDY 76	% Employed 83%	Average \$28,761	% Full-Time 61%	Full-Time Avg. \$36,280

18

83%

\$32,161



PRECISION PRODUCTION

56%

\$40,049

U A Community College at Morrilton - 2018 Economic Security Report

	2015 and 2016		2016 and 2017 First Year Employment Reported in Arkansas			
Associate Degrees	Grad	uates	% Employed	Average	% Full-Time	Full-Time Avg.
ALL AREAS OF	STUDY	701	83%	\$26,049	67%	\$37,803
BUSINESS, MANAGEMENT & MARKETING						
Business/Commerce, General (52	2.0101)	65	78%	\$18,460	56%	\$24,917
ENGINEERING TECHNOLOGY						
Computer Technology/Computer Systems Technology (15	5.1202)	22	86%	\$26,785	67%	\$30,126
Drafting and Design Technology/Technician, General (15	5.1301)	14	93%	\$29,859	77%	\$35,573
Petroleum Technology/Technician (15	5.0903)	68	84%	\$30,963	69%	\$41,716
Surveying Technology/Surveying (15)	5.1102)	18	83%	\$29,777	77%	\$38,928
FAMILY & CONSUMER SCIENCES						
Child Development (19	9.0706)	17	94%	\$13,781	46%	\$19,021
HEALTH PROFESSIONS						
Registered Nursing/Registered Nurse (53	1.3801)	77	99%	\$51,823	92%	\$55,487
LIBERAL ARTS & SCI., GEN. STUDIES						
General Studies (24	4.0102)	86	87%	\$27,789	73%	\$35,122
Liberal Arts and Sciences/Liberal Studies (24	4.0101)	271	78%	\$17,277	55%	\$31,006
MECHANIC & REPAIR TECHNOLOGIES						
Automobile/Automotive Mechanics Technology/Tech (47	hnician 7.0604)	17	88%	\$24,656	75%	\$28,171
Heating, Air Conditioning, Ventilation and Refrige Maintenance Technology/Technician (47		20	75%	\$33,259	71%	\$34,142



	2015 and 2016		2016 and 2017 First Year Employment Reported in Arkansas			
Baccalaureate Degrees	Gra	duates	% Employed	Average	% Full-Time	Full-Time Avg.
ALL AREAS O	F STUDY	8,148	49%	\$31,692	34%	\$42,793
AGRICULTURE						
Agribusiness/Agricultural Business Operations (01.0102)	109	67%	\$32,144	51%	\$42,109
Agricultural and Extension Education Services (01.0801)	41	68%	\$30,137	50%	\$36,827
Agronomy and Crop Science (01.1102)	25	48%	\$24,207	30%	\$34,078
Animal Sciences, General (01.0901)	109	71%	\$25,519	46%	\$35,941
Food Science (01.1001)	28	57%	\$47,697	52%	\$52,506
Ornamental Horticulture (01.0603)	31	61%	\$24,076	37%	\$38,667
Poultry Science (01.0907)	35	60%	\$33,656	45%	\$45,317
ARCHITECTURE						
Architecture (04.0201)	114	41%	\$35,343	31%	\$42,247
Landscape Architecture (04.0601)	26	31%	\$35,181	20%	\$43,911
BIOLOGICAL & BIOMEDICAL SCIENCES						
Biology/Biological Sciences, General (2	26.0101)	384	44%	\$16,633	20%	\$30,382
BUSINESS, MANAGEMENT & MARKETING						
Accounting (52.0301)	168	51%	\$37,554	40%	\$44,002
Business Administration and Management, General (52.0201)	232	44%	\$36,596	31%	\$47,059
Business/Commerce, General (52.0101)	15	67%	\$51,829	67%	\$51,829
Business/Managerial Economics (52.0601)	60	48%	\$34,664	30%	\$45,748
Finance, General (52.0801)	400	36%	\$40,516	26%	\$49,317
Human Resources Development (52.1005)	73	68%	\$39,496	50%	\$46,052
International Business/Trade/Commerce (52.1101)	65	46%	\$39,093	34%	\$47,769
Logistics, Materials, and Supply Chain Management (52.0203)	243	51%	\$46,493	41%	\$53,322
Management Science (52.1301)	117	46%	\$44,260	36%	\$51,461
Marketing/Marketing Management, General (52.1401)	398	46%	\$41,412	35%	\$48,238
Retail Management (52.0212)	31	61%	\$36,050	47%	\$41,298
COMMUNICATION & JOURNALISM						
Journalism (09.0401)	329	42%	\$26,916	29%	\$35,264







		d 201 6	2016 and 2017 First Year Employment Reported in Arkansas			
Baccalaureate Degrees	Grad	duates	% Employed	Average	% Full-Time	Full-Time Avg.
Speech Communication and Rhetoric (0	9.0101)	267	41%	\$27,334	24%	\$39,755
COMPUTER & INFORMATION SCIENCES						
Computer and Information Sciences, General (1	1.0101)	118	53%	\$50,494	48%	\$58,102
EDUCATION						
Education, General (1	.3.0101)	72	56%	\$18,048	33%	\$25,726
Kindergarten/Preschool Education and Teaching (1	.3.1209)	86	72%	\$34,149	57%	\$40,104
Technical Teacher Education (1	.3.1319)	41	80%	\$34,201	64%	\$38,890
ENGINEERING						
Bioengineering and Biomedical Engineering (1	.4.0501)	90	31%	\$16,279	13%	\$29,908
Biological/Biosystems Engineering (1	.4.4501)	38	45%	\$32,983	31%	\$47,926
Chemical Engineering (1	4.0701)	99	28%	\$58,486	23%	\$65,876
Civil Engineering, General (1	.4.0801)	113	50%	\$51,012	47%	\$57,649
Computer Engineering, General (1	4.0901)	46	43%	\$43,515	32%	\$57,937
Electrical and Electronics Engineering (1	4.1001)	90	34%	\$48,691	30%	\$57,509
Industrial Engineering (1	.4.3501)	135	49%	\$49,700	37%	\$60,976
Mechanical Engineering (1	.4.1901)	232	53%	\$45,538	40%	\$56,926
ENGLISH LANGUAGE & LITERATURE						
English Language and Literature, General (2	3.0101)	180	55%	\$20,840	32%	\$32,581
ETHNIC & CULTURAL STUDIES						
American/United States Studies/Civilization (0	5.0102)	11	64%	\$18,416	40%	\$26,745
FAMILY & CONSUMER SCIENCES						
Apparel and Textiles, General (1	.9.0901)	107	47%	\$32,030	35%	\$39,426
Foods, Nutrition, and Wellness Studies, General (1	.9.0501)	190	46%	\$26,590	29%	\$34,664
Human Development and Family Studies, General (1	.9.0701)	99	59%	\$20,678	35%	\$28,286
FOREIGN LANGUAGES & LINGUISTICS						
French Language and Literature (1	.6.0901)	15	67%	\$26,219	54%	\$29,238
Spanish Language and Literature (1	.6.0905)	48	48%	\$27,991	36%	\$39,712







			2016 and 2017 First Year Employment Reported in Arkansas				
Baccalaureate Degrees	Grad	luates	% Employed	Average	% Full-Time	Full-Time Avg.	
HEALTH PROFESSIONS							
Audiology/Audiologist and Speech-Lai Pathology/Pathologist (5:	0 0	125	38%	\$16,239	18%	\$35,041	
Public Health, General (5	1.2201)	110	50%	\$20,775	30%	\$30,465	
Registered Nursing/Registered Nurse (5	1.3801)	490	54%	\$50,012	43%	\$56,358	
HISTORY							
History, General (5	4.0101)	157	61%	\$21,984	44%	\$29,394	
LAW ENFORCEMENT & PROTECTIVE SERV.							
Criminal Justice/Safety Studies (4:	3.0104)	133	61%	\$27,688	47%	\$34,040	
MATHEMATICS & STATISTICS							
Mathematics, General (2	7.0101)	39	44%	\$36,176	37%	\$41,354	
NATURAL RESOURCES & CONSERVATION							
Environmental Science (0:	3.0104)	48	44%	\$18,447	28%	\$31,262	
PARKS, RECREATION, LEISURE & FITNESS							
Health and Physical Education/Fitness, General (3:	1.0501)	391	45%	\$21,987	27%	\$33,405	
Parks, Recreation and Leisure Studies (3)	1.0101)	121	42%	\$23,164	26%	\$31,976	
PHILOSOPHY & RELIGIOUS STUDIES							
Philosophy (3	8.0101)	26	54%	\$15,306	17%	\$25,557	
PHYSICAL SCIENCES							
Chemistry, General (40	0.0501)	120	37%	\$13,198	15%	\$31,643	
Geology/Earth Science, General (4)	0.0601)	35	46%	\$23,373	38%	\$32,043	
Physics, General (40	0.0801)	58	33%	\$28,081	16%	\$40,594	
PSYCHOLOGY							
Psychology, General (4.	2.0101)	254	54%	\$19,926	31%	\$28,694	
PUBLIC ADMIN. & SOCIAL SERVICE							
Social Work (4-	4.0701)	78	63%	\$23,459	48%	\$30,333	
SOCIAL SCIENCES							
Anthropology (4)	5.0201)	82	57%	\$18,873	38%	\$25,981	







Full-Time Employment requires Arkansas wages reported in all four quarters of the first year after graduation and total wages of at least \$13,260.

2015	2016 and 2017 First Year Employment Reported in Arkansas				
Passalauranta Dagrans		% Employed	Average	% Full-Time	Full-Time Avg.
Economics, General (45.060)	1) 46	41%	\$28,281	26%	\$46,189
Geography (45.070)	1) 21	71%	\$41,566	37%	\$81,906
International Relations and Affairs (45.090)	1) 133	53%	\$19,787	25%	\$33,926
Political Science and Government, General (45.100)	1) 169	42%	\$21,746	21%	\$37,162
Sociology (45.110)	1) 80	58%	\$24,534	38%	\$33,976
VISUAL & PERFORMING ARTS					
Art/Art Studies, General (50.070	1) 114	64%	\$24,166	43%	\$30,415
Drama and Dramatics/Theatre Arts, General (50.050)	1) 34	56%	\$16,176	39%	\$22,063
Interior Design (50.040)	8) 31	23%	\$40,954	23%	\$40,954
Music Performance, General (50.090)	3) 73	48%	\$24,073	32%	\$35,338
	and 2016 2016 and 2017 First Year Employment Reported in Arka				
Post-Baccalaureate Certificates	Graduates	% Employed	Average	% Full-Time	Full-Time Avg.
ALL AREAS OF STUD	Y 33	73%	\$48,438	61%	\$58,812
BUSINESS, MANAGEMENT & MARKETING					
Management Science (52.130)	1) 20	85%	\$60,263	79%	\$66,254



	2015 and 2016		2016 and 2017 First Year Employment Reported in Arkansas			
Master's Degrees	Gradu	uates	% Employed	Average	% Full-Time	Full-Time Avg.
ALL AREAS OF STU	UDY 2	2,358	45%	\$51,925	37%	\$62,124
AGRICULTURE						
Agricultural Economics (01.01	103)	39	44%	\$45,544	26%	\$66,411
Agricultural Production Operations, General (01.03	301)	13	54%	\$67,860	46%	\$70,182
Agronomy and Crop Science (01.11	102)	27	37%	\$49,768	31%	\$57,354
Food Science (01.10	001)	26	23%	\$37,145	17%	\$54,155
BUSINESS, MANAGEMENT & MARKETING						
Accounting (52.03	301)	92	36%	\$41,270	23%	\$55,952
Business Administration and Management, General (52.02	201)	222	56%	\$98,505	46%	\$114,301
Management Science (52.13	301)	51	55%	\$94,830	49%	\$103,193
COMMUNICATION & JOURNALISM						
Speech Communication and Rhetoric (09.01	101)	22	73%	\$37,936	55%	\$47,546
EDUCATION						
Adult and Continuing Education Administration (13.04	403)	13	85%	\$41,532	67%	\$50,588
Adult and Continuing Education and Teaching (13.12	201)	36	72%	\$40,660	63%	\$45,531
Agricultural Teacher Education (13.13	301)	15	93%	\$55,115	73%	\$65,876
Counselor Education/School Counseling and Guidance Servi	ices	42	83%	\$40,138	68%	\$43,956
(13.11	•					
Educational Leadership and Administration, General (13.04	-	17	82%	\$48,993	77%	\$51,751
Educational/Instructional Technology (13.05	•	24	67%	\$52,766	55%	\$59,806
Elementary Education and Teaching (13.12	•	143	69%	\$42,782	66%	\$43,869
Higher Education/Higher Education Administration (13.04	-	47	57%	\$34,068	41%	\$40,765
Physical Education Teaching and Coaching (13.13	-	22	32%	\$51,850	25%	\$51,745
Secondary Education and Teaching (13.12	-	81	78%	\$38,503	67%	\$40,685
Special Education and Teaching, General (13.10)	001)	20	85%	\$47,546	74%	\$51,305
ENGINEERING						
Civil Engineering, General (14.08	-	26	50%	\$68,030	55%	\$77,559
Electrical and Electronics Engineering (14.10	001)	40	13%	\$40,005	9%	\$50,652







	2015 and 2016		2016 and 2017 First Year Employment Reported in Arkansas			
Master's Degrees	Gradu	uates	% Employed	Average	% Full-Time	Full-Time Avg.
Engineering, General (14	.0101)	38	21%	\$78,483	18%	\$83,555
Industrial Engineering (14	.3501)	26	58%	\$54,979	55%	\$62,710
ENGINEERING TECHNOLOGY						
Engineering/Industrial Management (15	.1501)	447	24%	\$72,603	20%	\$80,588
ENGLISH LANGUAGE & LITERATURE						
Creative Writing (23	.1302)	20	45%	\$21,734	17%	\$40,150
English Language and Literature, General (23	.0101)	26	62%	\$28,042	45%	\$37,202
FAMILY & CONSUMER SCIENCES						
Family and Consumer Sciences/Human Sciences, General (19	.0101)	13	77%	\$30,788	55%	\$40,382
FOREIGN LANGUAGES & LINGUISTICS						
Spanish Language and Literature (16	.0905)	14	36%	\$29,004	25%	\$28,149
HEALTH PROFESSIONS						
Audiology/Audiologist and Speech-Lan Pathology/Pathologist (51		69	61%	\$49,185	49%	\$56,338
Public Health Education and Promotion (51	.2207)	12	67%	\$21,200	50%	\$32,164
Registered Nursing/Registered Nurse (51	.3801)	13	77%	\$69,811	70%	\$74,780
Vocational Rehabilitation Counseling/Counselor (51	.2310)	29	72%	\$30,537	64%	\$33,171
LEGAL PROFESSIONS & STUDIES						
Legal Professions and Studies, Other (22	.9999)	16	19%	\$97,444	20%	\$97,444
MATHEMATICS & STATISTICS						
Statistics, General (27	.0501)	15	53%	\$56,684	50%	\$62,068
PARKS, RECREATION, LEISURE & FITNESS						
Kinesiology and Exercise Science (31	.0505)	35	26%	\$26,467	17%	\$41,033
Parks, Recreation and Leisure Facilities Management, G (31	eneral 0301)	46	50%	\$39,397	42%	\$43,843
PHYSICAL SCIENCES						
Geology/Earth Science, General (40	.0601)	30	30%	\$30,732	25%	\$37,296
Materials Chemistry (40	.1002)	25	36%	\$44,283	27%	\$62,597





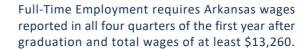


		and 2016	2016 and 2017 First Year Employment Reported in Arkansas				
Master's Degrees	Graduates		% Employed	Average	% Full-Time	Full-Time Avg.	
PUBLIC ADMIN. & SOCIAL SERVICE							
Social Work (4	14.0701	L) 45	71%	\$36,429	51%	\$43,166	
SOCIAL SCIENCES							
Anthropology (4	15.0201	L) 21	38%	\$38,647	19%	\$49,046	
Sociology (4	45.1101	19	58%	\$30,823	37%	\$43,978	
VISUAL & PERFORMING ARTS							
Art/Art Studies, General (5	50.0701	l) 13	31%	\$22,465	23%	\$28,354	
Drama and Dramatics/Theatre Arts, General (5	50.0501	1) 21	57%	\$11,542	14%	\$20,729	
Music Performance, General (5	50.0903	31	45%	\$25,549	26%	\$40,767	
	2015 and 2016		2016 and 2017 First Year Employment Reported in Arkansas				
Post-Master's Degree Certificates	G	iraduates	% Employed	Average	% Full-Time	Full-Time Avg.	
ALL AREAS O	F STUD	Y 12	67%	\$69,551	56%	\$73,061	



	2015 and 2016		2016 and 201	2016 and 2017 First Year Employment Reported in				
Doctor's Degrees - Research/Scholarship	Gra	duates	% Employed	Average	% Full-Time	Full-Time Avg.		
ALL AREAS (OF STUDY	351	36%	\$57,867	27%	\$70,729		
AGRICULTURE								
Poultry Science	(01.0907)	14	43%	\$109,566	43%	\$109,566		
EDUCATION								
Curriculum and Instruction	(13.0301)	16	63%	\$61,622	57%	\$60,793		
Higher Education/Higher Education Administration ENGINEERING	(13.0406)	18	72%	\$72,834	67%	\$75,153		
Engineering, General	(14.0101)	49	20%	\$62,954	10%	\$81,628		
ENGLISH LANGUAGE & LITERATURE	(1110101)	.5	2070	ψ02,33 ·	2070	ψ 01 , 02 0		
English Language and Literature, General	(23.0101)	20	35%	\$26,348	17%	\$38,006		
HISTORY								
History, General	(54.0101)	11	55%	\$29,473	27%	\$42,935		
PUBLIC ADMIN. & SOCIAL SERVICE								
Public Policy Analysis, General	(44.0501)	21	43%	\$73,380	33%	\$87,722		
	2015 and	d 2016	2016 and 201	7 First Year E	mployment Repo	rted in Arkansas		
Doctor's Degrees - Professional Practice	Gra	duates	% Employed	Average	% Full-Time	Full-Time Avg.		
ALL AREAS (OF STUDY	248	60%	\$47,065	41%	\$60,895		
HEALTH PROFESSIONS								
Nursing Practice	(51.3818)	14	64%	\$119,632	57%	\$129,176		
LEGAL PROFESSIONS & STUDIES								
Law	(22.0101)	234	59%	\$42,366	40%	\$54,825		





Welding Technology/Welder (48.0508)

		2016	2016 and 2017 First Year Employment Reported in Arkansas			
Certificates of Proficiency	Grad	duates	% Employed	Average	% Full-Time	Full-Time Avg.
ALL AREAS	OF STUDY	107	75%	\$23,541	37%	\$37,105
BUSINESS, MANAGEMENT & MARKETING						
Business Administration and Management, General PRECISION PRODUCTION	(52.0201)	15	80%	\$53,840	44%	\$62,116
Welding Technology/Welder	(48.0508)	59	81%	\$17,658	44%	\$28,257
	2015 and	2016	2016 and 2017	7 First Year Er	nployment Repo	rted in Arkansas
Technical Certificates	Grad	duates	% Employed	Average	% Full-Time	Full-Time Avg.
ALL AREAS	OF STUDY	63	83%	\$27,866	56%	\$39,424
HEALTH PROFESSIONS						
Licensed Practical/Vocational Nurse Training	(51.3901)	20	100%	\$36,059	81%	\$43,572



PRECISION PRODUCTION

47%

\$36,034

\$24,114

75%

16

	2015 and 2016 2016 and 2017 First Year Employmen			mployment Repo	nt Reported in Arkansas	
Associate Degrees	Graduates	% Employed	Average	% Full-Time	Full-Time Avg.	
ALL AREAS OF STU	JDY 441	78%	\$26,200	61%	\$33,129	
BUSINESS, MANAGEMENT & MARKETING						
Executive Assistant/Executive Secretary (52.04	02) 37	95%	\$23,008	81%	\$25,980	
ENGINEERING TECHNOLOGY						
CAD/CADD Drafting and/or Design Technology/Technication (15.13)		74%	\$21,261	65%	\$34,889	
HEALTH PROFESSIONS						
Dental Hygiene/Hygienist (51.06	02) 15	60%	\$51,701	53%	\$53,412	
Radiologic Technology/Science - Radiographer (51.09	11) 16	94%	\$34,961	77%	\$43,664	
Surgical Technology/Technologist (51.09	09) 29	93%	\$29,260	86%	\$31,798	
LEGAL PROFESSIONS & STUDIES						
Legal Assistant/Paralegal (22.03	02) 13	69%	\$31,044	60%	\$35,861	
LIBERAL ARTS & SCI., GEN. STUDIES						
General Studies (24.01	02) 170	76%	\$25,932	53%	\$30,544	
Liberal Arts and Sciences/Liberal Studies (24.01	01) 34	65%	\$16,722	32%	\$30,201	
MECHANIC & REPAIR TECHNOLOGIES						
Electrical/Electronics Equipment Installation and Repair, Gene (47.01		81%	\$32,226	56%	\$39,420	
MULTI/INTERDISCIPLINARY STUDIES						
Multi-/Interdisciplinary Studies, Other (30.99	99) 31	84%	\$22,568	65%	\$32,192	



	2015 and 2016		2016 and 2017 First Year Employment Reported in Arkansas			
Baccalaureate Degrees	Grad	uates	% Employed	Average	% Full-Time	Full-Time Avg.
ALL AREAS OF ST	UDY :	1,558	77%	\$32,256	61%	\$38,678
BIOLOGICAL & BIOMEDICAL SCIENCES						
Biology/Biological Sciences, General (26.0)	101)	86	57%	\$20,039	38%	\$26,257
BUSINESS, MANAGEMENT & MARKETING						
Business Administration and Management, General (52.0)	201)	255	77%	\$33,372	61%	\$38,628
Organizational Leadership (52.0)	213)	89	76%	\$28,000	62%	\$33,327
COMMUNICATION & JOURNALISM						
Communication and Media Studies (09.0)	100)	25	64%	\$23,888	50%	\$29,146
COMMUNICATIONS TECHNOLOGY						
Animation, Interactive Technology, Video Graphics and Spe Effects (10.0)		21	86%	\$24,211	57%	\$31,078
COMPUTER & INFORMATION SCIENCES						
Computer and Information Sciences, General (11.0)	101)	83	77%	\$47,466	65%	\$51,341
EDUCATION						
Early Childhood Education and Teaching (13.1)	210)	41	85%	\$32,502	74%	\$35,475
Elementary Education and Teaching (13.1)	202)	56	93%	\$33,636	81%	\$36,355
English/Language Arts Teacher Education (13.1)	305)	21	76%	\$27,120	57%	\$31,829
History Teacher Education (13.1)	328)	17	88%	\$33,926	73%	\$36,075
Junior High/Intermediate/Middle School Education and Teach (13.1)	•	36	75%	\$33,803	65%	\$34,655
Music Teacher Education (13.1)	312)	12	75%	\$23,937	50%	\$37,586
ENGLISH LANGUAGE & LITERATURE						
English Language and Literature, General (23.0	101)	35	66%	\$18,119	40%	\$24,906
HEALTH PROFESSIONS						
Dental Hygiene/Hygienist (51.0	602)	11	100%	\$50,922	100%	\$50,922
Radiologic Technology/Science - Radiographer (51.09	911)	25	80%	\$42,053	72%	\$44,914
Registered Nursing/Registered Nurse (51.3)	801)	143	89%	\$55,895	79%	\$59,974



	015 and 2016	2016 and 201	7 First Year Er	mployment Repo	rted in Arkansas
Baccalaureate Degrees	Graduates	% Employed	Average	% Full-Time	Full-Time Avg.
HISTORY					
History, General (54.0	0101) 59	69%	\$19,114	41%	\$28,242
LAW ENFORCEMENT & PROTECTIVE SERV.					
Criminal Justice/Law Enforcement Administration (43.0	0103) 109	83%	\$23,038	58%	\$29,739
LIBERAL ARTS & SCI., GEN. STUDIES					
General Studies (24.0	0102) 42	81%	\$18,649	47%	\$26,093
MULTI/INTERDISCIPLINARY STUDIES					
Multi-/Interdisciplinary Studies, Other (30.9)	9999) 170	78%	\$33,650	63%	\$37,099
PHYSICAL SCIENCES					
Chemistry, General (40.0	0501) 31	48%	\$25,387	35%	\$36,251
PSYCHOLOGY					
Psychology, General (42.0	0101) 93	72%	\$23,502	60%	\$30,527
VISUAL & PERFORMING ARTS					
Art/Art Studies, General (50.0	0701) 13	69%	\$15,934	33%	\$25,609
Drama and Dramatics/Theatre Arts, General (50.0	0501) 14	71%	\$12,921	36%	\$19,953
Graphic Design (50.0	0409) 22	64%	\$23,895	50%	\$29,770



		d 201 6	2016 and 2017	' First Year Er	nployment Repo	rted in Arkansas
Certificates of Proficiency	Grad	duates	% Employed	Average	% Full-Time	Full-Time Avg.
ALL AREAS OF	STUDY	220	75%	\$19,565	49%	\$28,650
BUSINESS, MANAGEMENT & MARKETING						
Management Information Systems, General (52	2.1201)	37	68%	\$24,298	42%	\$39,126
HEALTH PROFESSIONS						
HEALTH PROFESSIONS AND RELATED PROGRAMS (51	1.0000)	13	85%	\$15,263	60%	\$19,125
Nursing Assistant/Aide and Patient Care Assistant/Aide (53	1.3902)	16	94%	\$17,078	60%	\$22,394
PERSONAL & CULINARY SERVICES						
Culinary Arts/Chef Training (12	2.0503)	37	76%	\$15,778	58%	\$23,945
PRECISION PRODUCTION						
Welding Technology/Welder (48	3.0508)	43	79%	\$17,761	57%	\$26,498
TRANSPORTATION & MATERIALS MOVING						
Truck and Bus Driver/Commercial Vehicle Operator and Inst (49	tructor 9.0205)	20	65%	\$21,404	32%	\$35,330



)15 and 2016	2016 and 201	L7 First Year Ei	mployment Repo	rted in Arkansas
Technical Certificates	Graduates	% Employed	Average	% Full-Time	Full-Time Avg.
ALL AREAS OF S	TUDY 613	77%	\$23,018	57%	\$30,797
BUSINESS, MANAGEMENT & MARKETING					
Accounting (52.0)301) 11	91%	\$27,772	71%	\$26,259
Management Information Systems, General (52.2	1201) 14	57%	\$31,562	44%	\$47,883
HEALTH PROFESSIONS					
Dental Assisting/Assistant (51.0	0601) 27	100%	\$19,103	83%	\$23,622
HEALTH PROFESSIONS AND RELATED PROGRAMS (51.0	0000) 62	76%	\$25,729	73%	\$32,101
Licensed Practical/Vocational Nurse Training (51.3	3901) 22	86%	\$40,625	92%	\$39,235
Medical Office Assistant/Specialist (51.0	0710) 34	79%	\$21,894	56%	\$31,897
LIBERAL ARTS & SCI., GEN. STUDIES					
Liberal Arts and Sciences/Liberal Studies (24.0)101) 222	76%	\$21,207	54%	\$28,939
MECHANIC & REPAIR TECHNOLOGIES					
Autobody/Collision and Repair Technology/Technician (47.0	0603) 22	64%	\$21,114	38%	\$36,675
Automobile/Automotive Mechanics Technology/Techn (47.0)	ician 24 0604)	67%	\$20,364	57%	\$26,031
Diesel Mechanics Technology/Technician (47.0	•	93%	\$27,062	70%	\$39,585
Heating, Air Conditioning, Ventilation and Refrigera Maintenance Technology/Technician (47.0		64%	\$23,222	50%	\$30,578
PERSONAL & CULINARY SERVICES					
Nail Technician/Specialist and Manicurist (12.0	0410) 30	77%	\$18,271	58%	\$21,340
PRECISION PRODUCTION					
Machine Tool Technology/Machinist (48.0)501) 12	75%	\$24,484	56%	\$33,249
Welding Technology/Welder (48.0)508) 24	92%	\$23,286	67%	\$28,586



	and 2016	2016 and 2017 First Year Employment Reported in Arkansas			
Associate Degrees G	raduates	% Employed	Average	% Full-Time	Full-Time Avg.
ALL AREAS OF STUD	Y 1,829	78%	\$24,494	55%	\$34,456
BUSINESS, MANAGEMENT & MARKETING					
Business Operations Support and Secretarial Services, Othe (52.049)		75%	\$27,920	54%	\$33,808
Business/Commerce, General (52.010)	100	73%	\$31,284	55%	\$41,191
Hospitality Administration/Management, General (52.090)	1) 12	58%	\$19,284	50%	\$22,272
Management Information Systems, General (52.120)	.) 66	79%	\$31,695	52%	\$42,034
CONSTRUCTION TRADES					
Construction Trades, Other (46.9999	9) 12	75%	\$29,977	50%	\$42,934
ENGINEERING TECHNOLOGY					
Computer Technology/Computer Systems Technology (15.120)	2) 12	75%	\$27,681	58%	\$33,908
FAMILY & CONSUMER SCIENCES					
Child Development (19.070)	5) 35	77%	\$18,210	62%	\$23,308
HEALTH PROFESSIONS					
HEALTH PROFESSIONS AND RELATED PROGRAMS (51.000))) 41	90%	\$34,761	75%	\$38,928
Occupational Therapist Assistant (51.080)	35	74%	\$36,744	50%	\$45,081
Respiratory Care Therapy/Therapist (51.090)	3) 22	95%	\$45,452	80%	\$46,570
LEGAL PROFESSIONS & STUDIES					
Legal Assistant/Paralegal (22.030)	2) 31	77%	\$23,783	61%	\$28,526
LIBERAL ARTS & SCI., GEN. STUDIES					
General Studies (24.010)	2) 27	67%	\$20,922	64%	\$30,621
Liberal Arts and Sciences/Liberal Studies (24.010)	1,145	79%	\$22,056	53%	\$32,665
MECHANIC & REPAIR TECHNOLOGIES					
Aircraft Powerplant Technology/Technician (47.060)	3) 24	75%	\$41,528	64%	\$47,768
Heating, Air Conditioning, Ventilation and Refrigeratio	n 18	61%	\$27,634	38%	\$34,432
Maintenance Technology/Technician (47.020)	L)				
MULTI/INTERDISCIPLINARY STUDIES					
Multi-/Interdisciplinary Studies, Other (30.999	9) 34	85%	\$24,941	75%	\$30,156







	2015 and 20	16	2016 and 2017	' First Year E	mployment Repo	rted in Arkansas
Associate Degrees	Gradua	tes	% Employed	Average	% Full-Time	Full-Time Avg.
PERSONAL & CULINARY SERVICES						
Baking and Pastry Arts/Baker/Pastry Chef (12.0501)	33	82%	\$17,003	56%	\$21,745
Culinary Arts/Chef Training (12.0503)	57	84%	\$26,612	54%	\$35,750



University of Arkansas - Rich Mountain - 2018 Economic Security Report

2015 ar	nd 2016	2016 and 201	7 First Year E	mployment Repo	orted in Arkansas
Certificates of Proficiency Gra	aduates	% Employed	Average	% Full-Time	Full-Time Avg
ALL AREAS OF STUDY	92	73%	\$13,954	37%	\$21,047
HEALTH PROFESSIONS					
Nursing Assistant/Aide and Patient Care Assistant/Aide (51.3902)	48	73%	\$13,407	39%	\$19,965
PRECISION PRODUCTION					
Tool and Die Technology/Technician (48.0507)	23	65%	\$12,332	28%	\$21,266
2015 ar	nd 2016	2016 and 201	7 First Year E	mployment Repo	orted in Arkansas
Technical Certificates Gra	duates	% Employed	Average	% Full-Time	Full-Time Avg
ALL AREAS OF STUDY	118	69%	\$19,436	36%	\$25,716
HEALTH PROFESSIONS					
Licensed Practical/Vocational Nurse Training (51.3901)	41	93%	\$26,691	79%	\$28,877
PERSONAL & CULINARY SERVICES					
Cosmetology/Cosmetologist, General (12.0401)	46	41%	\$8,235	12%	\$16,131
2015 ar	nd 2016	2016 and 201	7 First Year E	mployment Repo	orted in Arkansas
Associate Degrees Gra	aduates	% Employed	Average	% Full-Time	Full-Time Avg
ALL AREAS OF STUDY	159	75%	\$22,457	43%	\$36,882
HEALTH PROFESSIONS					
Registered Nursing/Registered Nurse (51.3801)	23	87%	\$45,113	75%	\$50,797
LIBERAL ARTS & SCI., GEN. STUDIES					
General Studies (24.0102)	37	78%	\$15,462	56%	\$25,189
Liberal Arts and Sciences/Liberal Studies (24.0101)	41	71%	\$12,214	21%	\$23,888
MULTI/INTERDISCIPLINARY STUDIES					
Multi-/Interdisciplinary Studies, Other (30.9999)	37	73%	\$27,802	42%	\$40,857



		2016	2016 and 2017	7 First Year Er	nployment Repo	rted in Arkansas
Associate Degrees	Grad	luates	% Employed	Average	% Full-Time	Full-Time Avg.
ALL AREAS O	F STUDY	388	81%	\$38,680	68%	\$44,293
FOREIGN LANGUAGES & LINGUISTICS						
Sign Language Interpretation and Translation (16.1603)	19	68%	\$16,637	80%	\$22,356
HEALTH PROFESSIONS						
Registered Nursing/Registered Nurse (51.3801)	209	91%	\$46,428	75%	\$50,483
LIBERAL ARTS & SCI., GEN. STUDIES						
General Studies (2	24.0102)	150	69%	\$26,807	57%	\$33,810



	2015 and 2016		2016 and 2017 First Year Employment Reported in Arkansas			
Baccalaureate Degrees	Gra	duates	% Employed	Average	% Full-Time	Full-Time Avg.
ALL AREAS OF S	STUDY	2,558	73%	\$35,685	57%	\$44,296
BIOLOGICAL & BIOMEDICAL SCIENCES						
Biology/Biological Sciences, General (26.	.0101)	125	66%	\$24,850	47%	\$35,243
BUSINESS, MANAGEMENT & MARKETING						
Accounting (52.	.0301)	74	82%	\$49,446	71%	\$56,152
Business Administration and Management, General (52)	.0201)	183	82%	\$43,914	71%	\$48,305
Business/Managerial Economics (52.	.0601)	17	53%	\$36,859	50%	\$39,496
Finance, General (52.	.0801)	74	68%	\$36,456	55%	\$41,783
International Business/Trade/Commerce (52.	.1101)	18	56%	\$54,285	53%	\$59,010
Management Science (52)	.1301)	78	49%	\$46,555	35%	\$49,275
Marketing/Marketing Management, General (52.	.1401)	41	68%	\$41,439	51%	\$49,741
COMMUNICATION & JOURNALISM						
Journalism (09.	.0401)	56	71%	\$19,921	52%	\$26,909
Speech Communication and Rhetoric (09.	.0101)	19	68%	\$40,146	47%	\$58,942
COMPUTER & INFORMATION SCIENCES						
Computer and Information Sciences, General (11	.0101)	33	73%	\$49,582	66%	\$58,957
Information Science/Studies (11.	.0401)	50	84%	\$44,102	77%	\$46,406
EDUCATION						
Early Childhood Education and Teaching (13)	.1210)	77	84%	\$33,655	60%	\$37,435
Junior High/Intermediate/Middle School Education and Tea	ching	20	85%	\$36,244	69%	\$39,663
(13)	.1203)					
ENGINEERING						
Construction Engineering (14.	.3301)	17	88%	\$51,137	82%	\$54,301
Systems Engineering (14.	.2701)	50	68%	\$46,815	51%	\$58,901
ENGINEERING TECHNOLOGY						
Computer Engineering Technology/Technician (15.	.1201)	13	85%	\$46,627	69%	\$53,411
Construction Engineering Technology/Technician (15.	.1001)	49	69%	\$51,099	60%	\$56,042







	and 2016	2016 and 201	7 First Year Ei	mployment Repo	rted in Arkansas
Baccalaureate Degrees	Graduates	% Employed	Average	% Full-Time	Full-Time Avg.
Mechanical Engineering/Mechanical Technology/Technicia (15.080)		73%	\$47,987	63%	\$52,392
ENGLISH LANGUAGE & LITERATURE					
English Language and Literature, General (23.010)1) 70	79%	\$19,494	54%	\$27,700
Professional, Technical, Business, and Scientific Writing (23.130	36	78%	\$23,347	45%	\$29,302
FOREIGN LANGUAGES & LINGUISTICS					
Foreign Languages and Literatures, General (16.010	1) 27	74%	\$21,644	44%	\$31,580
Sign Language Interpretation and Translation (16.160 HEALTH PROFESSIONS)3) 17	35%	\$18,778	25%	\$26,750
Audiology/Audiologist and Speech-Languag Pathology/Pathologist (51.020		70%	\$19,085	47%	\$29,384
Public Health, Other (51.229	9) 151	72%	\$27,758	51%	\$35,031
Registered Nursing/Registered Nurse (51.380	1) 290	78%	\$61,383	65%	\$69,138
HISTORY					
History, General (54.010	1) 57	79%	\$29,298	63%	\$36,903
LAW ENFORCEMENT & PROTECTIVE SERV.					
Criminal Justice/Safety Studies (43.010	196	76%	\$28,118	54%	\$37,147
LIBERAL ARTS & SCI., GEN. STUDIES					
Liberal Arts and Sciences/Liberal Studies (24.010	106	70%	\$32,211	57%	\$41,105
MATHEMATICS & STATISTICS					
Mathematics, General (27.010	1) 25	76%	\$34,364	53%	\$42,036
PHILOSOPHY & RELIGIOUS STUDIES					
Philosophy (38.010	1) 18	61%	\$17,984	24%	\$31,208
PHYSICAL SCIENCES					
Chemistry, General (40.050	1) 27	56%	\$16,022	36%	\$31,396
Geology/Earth Science, General (40.060	17	53%	\$22,592	31%	\$23,014
PSYCHOLOGY					
Psychology, General (42.010	173	76%	\$23,283	58%	\$30,296







20)15 and 2016	2016 and 201	7 First Year Eı	mployment Repo	rted in Arkansas
Baccalaureate Degrees	Graduates	% Employed	Average	% Full-Time	Full-Time Avg
PUBLIC ADMIN. & SOCIAL SERVICE					
Social Work (44.0	701) 58	84%	\$24,974	79%	\$27,661
SOCIAL SCIENCES					
Anthropology (45.0)201) 27	81%	\$29,801	68%	\$34,314
Political Science and Government, General (45.1	.001) 23	52%	\$27,252	43%	\$29,608
Sociology (45.1	101) 46	74%	\$27,635	65%	\$30,629
VISUAL & PERFORMING ARTS					
Art/Art Studies, General (50.0	701) 33	85%	\$24,663	67%	\$29,381
Fine/Studio Arts, General (50.0)702) 43	70%	\$19,106	38%	\$29,320
Music, General (50.0	901) 15	73%	\$11,341	23%	\$25,673
)15 and 2016	2016 and 201	7 First Year Eı	mployment Repo	orted in Arkansa:
Post-Baccalaureate Certificates	Graduates	% Employed	Average	% Full-Time	Full-Time Avg
ALL AREAS OF ST	ΓUDY 114	76%	\$50,307	55%	\$57,381
EDUCATION					
Education/Teaching of Individuals with Speech or Langu Impairments (13.1	_	83%	\$49,254	50%	\$54,213
MULTI/INTERDISCIPLINARY STUDIES					
Peace Studies and Conflict Resolution (30.0)501) 11	82%	\$38,608	56%	\$57,699



201	5 and 2016	2016 and 2017 First Year Employment Reported in Arkansas			
Master's Degrees	Graduates	% Employed	Average	% Full-Time	Full-Time Avg.
ALL AREAS OF STU	JDY 986	70%	\$44,909	59%	\$50,815
BUSINESS, MANAGEMENT & MARKETING					
Accounting (52.03	01) 18	61%	\$62,243	56%	\$67,629
Business Administration and Management, General (52.02	01) 101	69%	\$68,978	63%	\$75,554
Management Science (52.13	01) 26	73%	\$59,449	56%	\$71,517
COMMUNICATION & JOURNALISM					
Communication, Journalism, and Related Programs, Otl (09.99		83%	\$43,601	82%	\$45,389
COMPUTER & INFORMATION SCIENCES					
Computer and Information Sciences, Other (11.01	99) 69	39%	\$51,852	28%	\$62,985
Computer and Information Sciences, General (11.01	01) 11	27%	\$79,032	30%	\$79,032
EDUCATION					
Adult and Continuing Education and Teaching (13.12	01) 30	83%	\$38,214	68%	\$46,698
Counselor Education/School Counseling and Guidance Servi (13.11		86%	\$43,263	74%	\$45,643
Curriculum and Instruction (13.03	01) 12	100%	\$27,535	50%	\$42,764
Educational/Instructional Technology (13.05	01) 39	82%	\$46,323	77%	\$48,276
Higher Education/Higher Education Administration (13.04	06) 11	64%	\$38,104	50%	\$47,741
Junior High/Intermediate/Middle School Education and Teach (13.12	•	85%	\$41,164	73%	\$43,829
Secondary Education and Teaching (13.12	05) 57	91%	\$39,620	76%	\$43,161
ENGINEERING					
Systems Engineering (14.27	01) 20	60%	\$56,015	35%	\$75,859
ENGINEERING TECHNOLOGY					
Construction Engineering Technology/Technician (15.10	01) 11	45%	\$41,241	27%	\$54,636
ENGLISH LANGUAGE & LITERATURE					
Professional, Technical, Business, and Scientific Writing (23.13	03) 36	75%	\$39,637	64%	\$45,267







	and 2016	2016 and 201	7 First Year E	mployment Repo	orted in Arkansas
Master's Degrees	Graduates	% Employed	Average	% Full-Time	Full-Time Avg
HEALTH PROFESSIONS					
Vocational Rehabilitation Counseling/Counselor (51.231	10) 55	47%	\$32,992	39%	\$40,025
HISTORY					
History, General (54.010)1) 19	74%	\$37,653	61%	\$42,309
LAW ENFORCEMENT & PROTECTIVE SERV.					
Criminal Justice/Safety Studies (43.010	04) 23	87%	\$34,494	63%	\$42,871
LIBERAL ARTS & SCI., GEN. STUDIES					
Liberal Arts and Sciences/Liberal Studies (24.010)1) 12	58%	\$30,566	30%	\$47,240
PHYSICAL SCIENCES					
Physical Sciences (40.010)1) 11	73%	\$40,774	57%	\$37,299
PUBLIC ADMIN. & SOCIAL SERVICE					
Public Administration (44.040)1) 23	70%	\$46,736	55%	\$54,824
Public Administration and Social Service Professions, Oth (44.999		43%	\$28,162	30%	\$34,828
Social Work (44.070	,	91%	\$43,022	82%	\$46,010
	and 2016	2016 and 201	7 First Year Eı	mployment Repo	orted in Arkansas
Doctor's Degrees - Research/Scholarship	Graduates	% Employed	Average	% Full-Time	Full-Time Avg.
ALL AREAS OF STUI	DY 98	48%	\$63,208	38%	\$72,125
COMPUTER & INFORMATION SCIENCES					
Computer Programming/Programmer, General (11.020)1) 19	47%	\$78,443	32%	\$92,150
EDUCATION					
Higher Education/Higher Education Administration (13.040	06) 17	94%	\$67,776	88%	\$72,043
PHYSICAL SCIENCES					
Physical Sciences (40.010)1) 26	31%	\$41,039	19%	\$50,460



		and 2016	2016 and 201	7 First Year Er	nployment Repo	rted in Arkansas
Doctor's Degrees - Professional Practice	(Graduates	% Employed	Average	% Full-Time	Full-Time Avg.
ALL AREAS O LEGAL PROFESSIONS & STUDIES	F STUI	OY 249	68%	\$48,739	52%	\$57,897
Law (22.010	1) 249	68%	\$48,739	52%	\$57,897





Welding Technology/Welder (48.0508)

2015 and	d 2016	2016 and 2017	7 First Year Er	mployment Repo	rted in Arkansas
Certificates of Proficiency Grad	duates	% Employed	Average	% Full-Time	Full-Time Avg.
ALL AREAS OF STUDY	189	65%	\$11,969	26%	\$22,309
FAMILY & CONSUMER SCIENCES					
Child Development (19.0706)	22	73%	\$14,406	43%	\$22,426
HEALTH PROFESSIONS					
Nursing Assistant/Aide and Patient Care Assistant/Aide (51.3902)	123	66%	\$9,443	23%	\$21,505
	d 2016	2016 and 2017	7 First Year Er	mployment Repo	rted in Arkansas
Technical Certificates Grad	duates	% Employed	Average	% Full-Time	Full-Time Avg.
ALL AREAS OF STUDY	200	67%	\$20,674	46%	\$27,742
FAMILY & CONSUMER SCIENCES					
Child Care and Support Services Management (19.0708)	34	71%	\$13,848	38%	\$21,834
HEALTH PROFESSIONS					
Health Information/Medical Records Technology/Technician (51.0707)	22	59%	\$16,185	42%	\$21,805
Licensed Practical/Vocational Nurse Training (51.3901)	32	88%	\$31,070	75%	\$30,001
MECHANIC & REPAIR TECHNOLOGIES					
Industrial Mechanics and Maintenance Technology (47.0303)	25	56%	\$22,674	25%	\$33,113
PRECISION PRODUCTION					

87%

31

\$23,320



57%

\$31,040

		2016	2016 and 2017	7 First Year Er	nployment Repo	rted in Arkansas
Associate Degrees	Grad	duates	% Employed	Average	% Full-Time	Full-Time Avg.
ALL AREAS OF S	STUDY	283	63%	\$17,458	43%	\$31,964
HEALTH PROFESSIONS						
Registered Nursing/Registered Nurse (51.	.3801)	18	56%	\$44,853	35%	\$55,301
LIBERAL ARTS & SCI., GEN. STUDIES						
General Studies (24.	.0102)	207	59%	\$13,726	39%	\$32,087
MULTI/INTERDISCIPLINARY STUDIES						
Multi-/Interdisciplinary Studies, Other (30.	.9999)	55	76%	\$21,377	54%	\$25,146
	2015 and	2016	2016 and 2017	7 First Year Er	nployment Repo	rted in Arkansas
Advanced Certificates	Grad	duates	% Employed	Average	% Full-Time	Full-Time Avg.
ALL AREAS OF S	STUDY	56	64%	\$47,447	48%	\$59,549
ENGINEERING TECHNOLOGY						
Electromechanical and Instrumentation and Mainter Technologies/Technicians, Other (15.		54	65%	\$48,675	50%	\$59,549



2015 and	2016	2016 and 2017 First Year Employment Reported in A			
Grad	luates	% Employed	Average	% Full-Time	Full-Time Avg.
STUDY	589	69%	\$29,067	51%	\$37,231
1.0102)	42	76%	\$30,307	60%	\$34,194
2.0301)	29	86%	\$35,868	71%	\$40,923
2.0201)	55	53%	\$33,496	46%	\$39,325
2.1201)	27	74%	\$41,788	69%	\$41,990
3.1209)	40	93%	\$31,548	86%	\$32,547
3.0101)	19	68%	\$16,489	33%	\$29,186
1.3801)	52	88%	\$51,592	80%	\$55,279
4.0101)	12	75%	\$13,727	38%	\$17,906
3.0104)	41	66%	\$24,063	51%	\$27,443
4.0102)	52	42%	\$18,836	23%	\$27,323
0.9999)	14	71%	\$20,139	54%	\$24,408
3.0501)	12	100%	\$28,699	64%	\$39,457
1.0501)	35	46%	\$18,309	14%	\$27,475
2.0101)	37	76%	\$18,985	32%	\$26,813
		Graduates 589 1.0102 42 2.0301 29 2.0201 55 2.1201 27 3.1209 40 3.0101 19 1.3801 52 4.0101 12 3.0104 41 4.0102 52 6.9999 14 3.0501 12 1.0501 35	Graduates % Employed F STUDY 589 69% 2.0301) 29 86% 2.0201) 55 53% 2.1201) 27 74% 3.1209) 40 93% 3.0101) 19 68% 4.0301) 52 88% 4.0101) 12 75% 3.0104) 41 66% 4.0102) 52 42% 0.9999) 14 71% 3.0501) 12 100% 1.0501) 35 46%	Graduates % Employed Average F STUDY 589 69% \$29,067 11.0102) 42 76% \$30,307 2.0301) 29 86% \$35,868 2.0201) 55 53% \$33,496 2.1201) 27 74% \$41,788 3.1209) 40 93% \$31,548 3.0101) 19 68% \$16,489 1.3801) 52 88% \$51,592 4.0101) 12 75% \$13,727 3.0104) 41 66% \$24,063 4.0102) 52 42% \$18,836 0.9999) 14 71% \$20,139 3.0501) 12 100% \$28,699 1.0501) 35 46% \$18,309	FSTUDY 589 69% \$29,067 51% 1.0102) 42 76% \$30,307 60% 2.0301) 29 86% \$35,868 71% 2.0201) 55 53% \$33,496 46% 2.1201) 27 74% \$41,788 69% 3.1209) 40 93% \$31,548 86% 3.0101) 19 68% \$16,489 33% 1.3801) 52 88% \$51,592 80% 4.0101) 12 75% \$13,727 38% 3.0104) 41 66% \$24,063 51% 4.0102) 52 42% \$18,836 23% 0.9999) 14 71% \$20,139 54% 3.0501) 12 100% \$28,699 64% 1.0501) 35 46% \$18,309 14%



	2015 and	2016	2016 and 2017	7 First Year En	nployment Repo	rted in Arkansas
Master's Degrees	Grad	luates	% Employed	Average	% Full-Time	Full-Time Avg.
ALL AF	REAS OF STUDY	166	80%	\$39,304	68%	\$42,152
EDUCATION						
Educational Leadership and Administration, Ge	neral (13.0401)	14	93%	\$54,283	92%	\$52,200
Secondary Education and Teac	ching (13.1205)	95	91%	\$38,284	81%	\$39,910
Teacher Education, Multiple L	evels (13.1206)	23	87%	\$41,633	75%	\$44,513
PARKS, RECREATION, LEISURE & FITNESS						
Health and Physical Education/Fitness, Ge	neral (31.0501)	18	61%	\$30,448	31%	\$41,965





University of Arkansas at Pine Bluff - 2018 Economic Security Report

	2015 and 2016	2016 and 201	.7 First Year Er	mployment Repo	rted in Arkansas
Associate Degrees	Graduates	% Employed	Average	% Full-Time	Full-Time Avg.
ALL AREAS OF	STUDY 18	61%	\$27,031	47%	\$31,258
LIBERAL ARTS & SCI., GEN. STUDIES					
Liberal Arts and Sciences/Liberal Studies (24	I.0101) 18	61%	\$27,031	47%	\$31,258



University of Arkansas at Pine Bluff - 2018 Economic Security Report

	2015 and 2016		2016 and 2017 First Year Employment Reported in Arkansa			
Baccalaureate Degrees	Grad	luates	% Employed	Average	% Full-Time	Full-Time Avg.
ALL AREAS O	F STUDY	732	58%	\$23,427	36%	\$31,191
AGRICULTURE						
Agribusiness/Agricultural Business Operations (G	01.0102)	30	53%	\$20,018	26%	\$33,844
BIOLOGICAL & BIOMEDICAL SCIENCES						
Biology/Biological Sciences, General (2	26.0101)	92	60%	\$18,983	26%	\$28,411
BUSINESS, MANAGEMENT & MARKETING						
Accounting (5	52.0301)	24	42%	\$22,323	26%	\$32,493
Business Administration and Management, General (52.0201)	73	53%	\$27,213	36%	\$34,488
COMMUNICATION & JOURNALISM						
Journalism (0	09.0401)	18	50%	\$24,291	41%	\$25,768
EDUCATION						
Physical Education Teaching and Coaching (2	13.1314)	47	55%	\$22,396	37%	\$28,209
ENGINEERING TECHNOLOGY						
Industrial Technology/Technician (2	15.0612)	33	58%	\$39,983	45%	\$49,939
ENGLISH LANGUAGE & LITERATURE						
English Language and Literature, General (2	23.0101)	13	46%	\$34,237	46%	\$34,237
FAMILY & CONSUMER SCIENCES						
Family and Consumer Sciences/Human Sciences, General (2	19.0101)	42	74%	\$20,540	49%	\$25,343
HEALTH PROFESSIONS						
Rehabilitation and Therapeutic Professions, Other (51.2399)	22	55%	\$22,613	25%	\$27,947
LAW ENFORCEMENT & PROTECTIVE SERV.						
Criminal Justice/Safety Studies (4	43.0104)	103	63%	\$25,396	45%	\$30,108
LIBERAL ARTS & SCI., GEN. STUDIES						
General Studies (2	24.0102)	58	59%	\$19,886	32%	\$26,913
PHYSICAL SCIENCES						
Chemistry, General (4	40.0501)	20	75%	\$22,488	36%	\$32,277



University of Arkansas at Pine Bluff - 2018 Economic Security Report

	2015 an	d 2016	2016 and 2017	7 First Year Er	nployment Repo	rted in Arkansas
Baccalaureate Degrees	Gra	duates	% Employed	Average	% Full-Time	Full-Time Avg
PSYCHOLOGY						
Psychology, General (4	12.0101)	33	61%	\$20,249	40%	\$27,838
PUBLIC ADMIN. & SOCIAL SERVICE						
Social Work (4	14.0701)	32	69%	\$25,541	50%	\$31,085
SOCIAL SCIENCES						
Social Sciences, General (4	15.0101)	22	36%	\$22,319	15%	\$30,875
	2015 an	d 2016	2016 and 2017	7 First Year Er	nployment Repo	rted in Arkansas
Master's Degrees	Gra	duates	% Employed	Average	% Full-Time	Full-Time Avg
ALL AREAS O	F STUDY	61	56%	\$36,633	44%	\$42,170
AGRICULTURE						
Agriculture, Agriculture Operations, and Related Sciences (0	s, Other 01.9999)	12	50%	\$44,696	50%	\$44,696
COMPUTER & INFORMATION SCIENCES						
Computer and Information Sciences, General (1	11 0101)	23	48%	\$38,559	39%	\$45,171



University of Arkansas for Medical Sciences - 2018 Economic Security Report

2015	and 2016	2016 and 201	7 Eirst Vaar Er	mployment Repo	rtad in Arkansas
Associate Degrees	raduates		Average	% Full-Time	Full-Time Avg.
ALL AREAS OF STUD	Y 88	86%	\$36,191	69%	\$39,928
HEALTH PROFESSIONS					
Health Information/Medical Records Technology/Technician (51.0707)		77%	\$32,299	65%	\$34,768
Medical Radiologic Technology/Science - Radiation Therapis (51.0907)		88%	\$37,915	67%	\$44,382
Surgical Technology/Technologist (51.0909)	9) 16	100%	\$39,591	86%	\$44,126
2015	and 2016	2016 and 2017	7 First Year Er	mployment Repo	rted in Arkansas
Baccalaureate Degrees	iraduates	% Employed	Average	% Full-Time	Full-Time Avg.
ALL AREAS OF STUD	Y 604	80%	\$48,614	69%	\$52,490
HEALTH PROFESSIONS	Y 604	80%	\$48,614	69%	\$52,490
	5, 26	80% 54%	\$48,614 \$40,711	69% 44%	\$52,490 \$48,516
HEALTH PROFESSIONS Allied Health Diagnostic, Intervention, and Treatment Professions	s, 26 9) t 76		. ,		
HEALTH PROFESSIONS Allied Health Diagnostic, Intervention, and Treatment Professions Other (51.0999) Clinical Laboratory Science/Medical Technology/Technologis	5, 26 9) t 76 5)	54%	\$40,711	44%	\$48,516
HEALTH PROFESSIONS Allied Health Diagnostic, Intervention, and Treatment Professions Other (51.0999) Clinical Laboratory Science/Medical Technology/Technologis (51.1009)	5, 26 9) t 76 5) 2) 68 d 24	54% 76%	\$40,711 \$40,679	44% 63%	\$48,516 \$45,485



Nuclear Medical Technology/Technologist (51.0905)

Registered Nursing/Registered Nurse (51.3801)

50%

72%

\$53,644

\$55,084

\$51,612

\$51,014

23

316

57%

84%

University of Arkansas for Medical Sciences - 2018 Economic Security Report

	nd 2016	2016 and 201	7 First Year E	mployment Repo	orted in Arkansas
Post-Baccalaureate Certificates Grant	aduates	% Employed	Average	% Full-Time	Full-Time Avg
ALL AREAS OF STUDY	69	43%	\$80,758	29%	\$117,432
HEALTH PROFESSIONS					
Dietetics/Dietitian (51.3101)	20	55%	\$36,532	38%	\$34,689
MULTI/INTERDISCIPLINARY STUDIES					
Biological and Physical Sciences (30.0101)	24	50%	\$147,722	41%	\$186,604
	nd 2016	2016 and 201	7 First Year E	mployment Repo	orted in Arkansas
Master's Degrees Gra	aduates	% Employed	Average	% Full-Time	Full-Time Avg
ALL AREAS OF STUDY	427	77%	\$73,663	68%	\$82,425
HEALTH PROFESSIONS					
Audiology/Audiologist and Speech-Language Pathology/Pathologist (51.0204)	39	67%	\$51,331	63%	\$53,504
Health/Health Care Administration/Management (51.0701)	27	85%	\$56,116	81%	\$59,909
Nursing Science (51.3808)	214	87%	\$89,720	80%	\$95,653
Physician Assistant (51.0912)	26	85%	\$94,678	77%	\$101,023
Public Health, General (51.2201)	65	74%	\$39,923	59%	\$51,548
MULTI/INTERDISCIPLINARY STUDIES					
Nutrition Sciences (30.1901)	13	54%	\$32,737	42%	\$40,714
	nd 2016	2016 and 201	7 First Year E	mployment Repo	rted in Arkansas
Doctor's Degrees - Research/Scholarship Gra	aduates	% Employed	Average	% Full-Time	Full-Time Avg
ALL AREAS OF STUDY	83	43%	\$60,579	36%	\$70,264
HEALTH PROFESSIONS					
Audiology/Audiologist (51.0202)	13	62%	\$62,719	54%	\$68,093
MULTI/INTERDISCIPLINARY STUDIES					
Biological and Physical Sciences (30.0101)	20	25%	\$39,591	17%	\$49,622



University of Arkansas for Medical Sciences - 2018 Economic Security Report

Doctor's Degrees - Professional Practice		2016	2016 and 201	7 First Year En	nployment Repo	rted in Arkansas
		duates	% Employed	Average	% Full-Time	Full-Time Avg.
ALL AREAS OF	STUDY	564	57%	\$83,813	50%	\$88,961
HEALTH PROFESSIONS						
Medicine (51	.1201)	316	43%	\$46,698	38%	\$50,047
Nursing Practice (51	.3818)	15	80%	\$92,179	67%	\$101,866
Pharmacy (51	.2001)	224	73%	\$113,752	65%	\$121,115



	2015 and	2016	2016 and 2017	' First Year Er	nployment Repo	rted in Arkansas
Associate Degrees	Grad	luates	% Employed	Average	% Full-Time	Full-Time Avg.
LIBERAL ARTS & SCI., GEN. STUDIES	ALL AREAS OF STUDY	100	66%	\$20,283	31%	\$44,329
	General Studies (24.0102)	100	66%	\$20,283	31%	\$44,329



	2015 and 2016		2016 and 2017 First Year Employment Reported in Arkansas			
Baccalaureate Degrees	Gra	duates	% Employed	Average	% Full-Time	Full-Time Avg.
ALL AREAS O	F STUDY	2,770	70%	\$28,724	53%	\$37,935
BIOLOGICAL & BIOMEDICAL SCIENCES						
Biology/Biological Sciences, General (2	26.0101)	150	57%	\$16,768	33%	\$28,906
BUSINESS, MANAGEMENT & MARKETING						
Accounting (52.0301)	77	73%	\$38,166	61%	\$43,087
Business Administration and Management, General (52.0201)	37	62%	\$37,541	44%	\$42,957
Business/Commerce, General (52.0101)	109	70%	\$35,649	64%	\$39,916
Entrepreneurship/Entrepreneurial Studies (52.0701)	17	71%	\$33,579	60%	\$40,962
Finance, General (52.0801)	54	65%	\$35,242	64%	\$41,339
Insurance (52.1701)	20	90%	\$51,610	80%	\$55,552
Management Information Systems, General (52.1201)	71	82%	\$40,691	71%	\$44,868
Marketing/Marketing Management, General (52.1401)	75	60%	\$32,402	47%	\$39,442
COMMUNICATION & JOURNALISM						
Communication and Media Studies (09.0100)	30	63%	\$32,128	39%	\$46,067
Journalism (09.0401)	37	62%	\$22,539	45%	\$30,000
Public Relations, Advertising, and Applied Commu ((nication 09.0900)	55	75%	\$28,859	51%	\$36,928
COMPUTER & INFORMATION SCIENCES						
Computer and Information Sciences, General (11.0101)	68	78%	\$44,616	67%	\$49,911
EDUCATION						
Elementary Education and Teaching (13.1202)	18	78%	\$34,043	71%	\$34,775
Family and Consumer Sciences/Home Economics Education (13	92%	\$32,044	78%	\$37,268
Junior High/Intermediate/Middle School Education and T ()	eaching 13.1203)	41	80%	\$33,507	66%	\$35,823
Kindergarten/Preschool Education and Teaching (13.1209)	146	86%	\$30,825	70%	\$34,502
Mathematics Teacher Education (:	13.1311)	12	83%	\$25,867	67%	\$31,998
Physical Education Teaching and Coaching (13.1314)	30	87%	\$32,188	62%	\$39,530



	015 and	2016	2016 and 2017	7 First Year Er	nployment Repo	rted in Arkansas
Baccalaureate Degrees	Gradi	uates	% Employed	Average	% Full-Time	Full-Time Avg.
Social Studies Teacher Education (13.	1318)	15	73%	\$23,681	46%	\$30,129
ENGLISH LANGUAGE & LITERATURE						
Creative Writing (23.	1302)	27	59%	\$13,678	27%	\$23,989
English Language and Literature, General (23.	0101)	62	77%	\$22,694	52%	\$28,039
Writing, General (23.	1301)	12	67%	\$24,429	50%	\$34,979
FAMILY & CONSUMER SCIENCES						
Family and Consumer Sciences/Human Sciences, General (19.	0101)	87	75%	\$22,539	54%	\$29,152
Foods, Nutrition, and Wellness Studies, General (19.	0501)	89	69%	\$17,607	40%	\$28,361
FOREIGN LANGUAGES & LINGUISTICS						
Foreign Languages and Literatures, General (16.	0101)	14	79%	\$25,280	45%	\$43,179
Linguistics (16.	0102)	16	31%	\$21,637	20%	\$28,450
HEALTH PROFESSIONS						
Athletic Training/Trainer (51.	0913)	23	61%	\$20,144	18%	\$32,734
Audiology/Audiologist and Speech-Lang Pathology/Pathologist (51.		56	55%	\$15,300	43%	\$29,110
Community Health Services/Liaison/Counseling (51.	1504)	144	65%	\$23,960	46%	\$32,921
Health Professions and Related Clinical Sciences, Other (51.	9999)	140	56%	\$19,638	37%	\$38,398
Medical Radiologic Technology/Science - Radiation Ther (51.	rapist 0907)	34	82%	\$49,071	75%	\$53,397
Registered Nursing/Registered Nurse (51.	3801)	133	88%	\$50,850	78%	\$55,182
Substance Abuse/Addiction Counseling (51.	1501)	33	82%	\$21,646	63%	\$26,573
HISTORY						
History, General (54.	0101)	49	71%	\$25,716	55%	\$31,266
MATHEMATICS & STATISTICS						
Mathematics, General (27.	0101)	32	66%	\$34,365	54%	\$46,241
MULTI/INTERDISCIPLINARY STUDIES						
International/Global Studies (30.	2001)	16	31%	\$19,133	20%	\$27,587



	2015 and 2016 2016 and 2017 First Year Employment Repo			rted in Arkansas	
Baccalaureate Degrees	Graduate	% Employed	d Average	% Full-Time	Full-Time Avg.
NATURAL RESOURCES & CONSERVATION					
Environmental Studies (03	.0103) 20	65%	\$29,168	50%	\$36,587
PARKS, RECREATION, LEISURE & FITNESS					
Kinesiology and Exercise Science (31	.0505) 48	3 77%	\$22,926	60%	\$30,246
PHILOSOPHY & RELIGIOUS STUDIES					
Philosophy (38	.0101) 12	75%	\$23,007	63%	\$27,053
PHYSICAL SCIENCES					
Chemistry, General (40	.0501) 32	2 50%	\$26,900	40%	\$38,991
Physics, General (40	.0801) 25	40%	\$23,545	28%	\$36,784
PSYCHOLOGY					
Psychology, General (42	.0101) 200	71%	\$21,265	51%	\$28,949
PUBLIC ADMIN. & SOCIAL SERVICE					
Public Administration (44	.0401) 13	64%	\$23,784	40%	\$31,939
SOCIAL SCIENCES					
Economics, General (45	.0601) 39	59%	\$34,062	42%	\$45,062
Political Science and Government, General (45	.1001) 27	63%	\$15,170	18%	\$33,800
Sociology (45	.1101) 7	83%	\$24,299	63%	\$32,402
VISUAL & PERFORMING ARTS					
Art/Art Studies, General (50	.0701) 52	71%	\$20,701	49%	\$23,567
Cinematography and Film/Video Production (50	-	63%	\$14,600	29%	\$25,588
Drama and Dramatics/Theatre Arts, General (50	•		\$15,616	28%	\$28,108
Interior Design (50	•		\$28,664	38%	\$37,231
Music Performance, General (50	.0903) 49	69%	\$22,830	43%	\$34,854



		2015 a	and 2016	2016 and 2017	7 First Year Er	nployment Repo	rted in Arkansas
Post-Baccalau	reate Certificates	G	raduates	% Employed	Average	% Full-Time	Full-Time Avg.
EDUCATION	ALL AREAS OF	STUD	20	80%	\$43,936	71%	\$46,893
	Special Education and Teaching, General (13	3.1001) 13	100%	\$46,863	100%	\$48,989



	nd 2016	2016 and 2017 First Year Employment Reported in Arkansas			
Master's Degrees Gi	aduates	% Employed	Average	% Full-Time	Full-Time Avg.
ALL AREAS OF STUDY	1,098	77%	\$46,767	65%	\$51,863
BIOLOGICAL & BIOMEDICAL SCIENCES					
Biology/Biological Sciences, General (26.0101)	21	62%	\$27,424	37%	\$39,201
BUSINESS, MANAGEMENT & MARKETING					
Accounting (52.0301)	16	63%	\$45,186	56%	\$46,918
Business Administration and Management, General (52.0201)	74	55%	\$41,940	42%	\$50,238
COMPUTER & INFORMATION SCIENCES					
Computer Science (11.0701)	20	25%	\$47,993	26%	\$47,993
EDUCATION					
College Student Counseling and Personnel Services (13.1102)	36	33%	\$34,407	33%	\$34,407
Counselor Education/School Counseling and Guidance Services (13.1101)	46	96%	\$47,996	88%	\$49,057
Education, General (13.0101)	28	82%	\$39,509	70%	\$39,193
Educational Administration and Supervision, Other (13.0499)	21	90%	\$52,733	78%	\$54,670
Educational/Instructional Technology (13.0501)	12	100%	\$46,292	75%	\$51,596
Reading Teacher Education (13.1315)	17	94%	\$42,105	77%	\$44,334
Special Education and Teaching, General (13.1001)		92%	\$39,129	83%	\$40,840
Teacher Education and Professional Development, Specific Levels and Methods, Other (13.1299)		88%	\$38,173	72%	\$41,404
ENGLISH LANGUAGE & LITERATURE					
English Language and Literature, General (23.0101)	12	83%	\$38,974	64%	\$38,881
FAMILY & CONSUMER SCIENCES					
Family and Consumer Sciences/Human Sciences, General (19.0101)	51	80%	\$33,949	61%	\$40,522
HEALTH PROFESSIONS					
Audiology/Audiologist and Speech-Language Pathology/Pathologist (51.0204)	55	60%	\$46,691	52%	\$51,615
Community Health Services/Liaison/Counseling (51.1504)	20	45%	\$46,994	39%	\$55,054
Mental Health Counseling/Counselor (51.1508)	13	62%	\$47,515	50%	\$54,153







Full-Time Employment requires Arkansas wages reported in all four quarters of the first year after graduation and total wages of at least \$13,260.

2015 and	2016	2016 and 2017	7 First Year Er	nployment Repo	rted in Arkansas
Grad	duates	% Employed	Average	% Full-Time	Full-Time Avg.
rapy/Therapist (51.2306)	144	83%	\$57,453	69%	\$64,905
egistered Nurse (51.3801)	71	89%	\$82,876	87%	\$84,445
Science, Other (25.9999)	96	91%	\$48,479	82%	\$49,962
matics, General (27.0101)	12	92%	\$38,729	67%	\$45,450
ling Psychology (42.2803)	15	73%	\$41,068	71%	\$44,217
,					
mance, General (50.0903)	23	61%	\$38,254	45%	\$50,455
2015 and	d 201 6	2016 and 2017	7 First Year Er	nployment Repo	rted in Arkansas
Grad	duates	% Employed	Average	% Full-Time	Full-Time Avg.
ALL AREAS OF STUDY	46	89%	\$68,068	73%	\$74,208
Administration (13.0411)	32	94%	\$67,181	75%	\$71,791
	d 2016	2016 and 2017	7 First Year Er	nployment Repo	rted in Arkansas
arship Grad	duates	% Employed	Average	% Full-Time	Full-Time Avg.
ALL AREAS OF STUDY	22	82%	\$52,800	73%	\$58,624
	2016	2016 and 2017	7 First Year Er	mployment Repo	rted in Arkansas
ctice Grad	duates	% Employed	Average	% Full-Time	Full-Time Avg.
ALL AREAS OF STUDY	119	65%	\$67,859	59%	\$70,063
ALL AREAS OF STUDY	119	65%	\$67,859	59%	\$70,063
ALL AREAS OF STUDY Jursing Practice (51.3818)	119 11	65% 45%	\$67,859 \$96,004	59% 45%	\$70,063 \$96,004
	Grapy/Therapist (51.2306) egistered Nurse (51.3801) Science, Other (25.9999) matics, General (27.0101) ling Psychology (42.2803) mance, General (50.0903) 2015 and Grad ALL AREAS OF STUDY Administration (13.0411) arship ALL AREAS OF STUDY ALL AREAS OF STUDY	Graduates 144 144 145	Graduates % Employed	Graduates % Employed Average grapy/Therapist (51.2306) 144 83% \$57,453 gistered Nurse (51.3801) 71 89% \$82,876 Science, Other (25.9999) 96 91% \$48,479 matics, General (27.0101) 12 92% \$38,729 ling Psychology (42.2803) 15 73% \$41,068 mance, General (50.0903) 23 61% \$38,254 2015 and 2016 Graduates Col16 and 2017 First Year English ALL AREAS OF STUDY 46 89% \$68,068 Administration (13.0411) 32 94% \$67,181 ALL AREAS OF STUDY 24 2016 and 2017 First Year English Graduates % Employed Average ALL AREAS OF STUDY 22 82% \$52,800 Actice 2015 and 2016 Graduates 2016 and 2017 First Year English Graduates % Employed Average	Prapy/Therapist (51.2306) 144 83% \$57,453 69% egistered Nurse (51.3801) 71 89% \$82,876 87% Science, Other (25.9999) 96 91% \$48,479 82% matics, General (27.0101) 12 92% \$38,729 67% ling Psychology (42.2803) 15 73% \$41,068 71% mance, General (50.0903) 23 61% \$38,254 45% 2015 and 2016 2016 and 2017 First Year Employment Repo Graduates







References

Approximate costs for the various degrees in Arkansas higher education calculated from: https://www.adhe.edu/institutions/institutional-finance/publications/tuition-and-mandatory-fees

Average Student Loan Debt from the U.S. Department of Education, National Center for Education Statistics, Integrated Postsecondary Education Data System (IPEDS) compiled by The Institute for College Access & Success (TICAS): Project on Student Debt - http://ticas.org/posd/home

Arkansas Living Expenses: http://livingwage.mit.edu/states/05

Real-Life Arkansas, an online tool for students exploring education and career options: https://www.workforce.arkansas.gov/Real-Life/

Arkansas Department of Workforce Services: http://dws.arkansas.gov

Arkansas wage/earnings information provided by Arkansas Department of Workforce Services: http://dws.arkansas.gov

Arkansas state-supported institution information provided by Arkansas Department of Higher Education: http://www.adhe.edu

Arkansas high school graduate information provided by Arkansas Department of Education: http://arkansased.gov

Data analysis and report authoring provided by Arkansas Research Center: http://arc.arkansas.gov





For More Information:

Visit the website of the Arkansas Department of Workforce Services at: dws.arkansas.gov

Report Supervisors:

Director Daryl Bassett, Arkansas DWS

Author:

Dr. Greg Holland, Arkansas Research Center website: arc.arkansas.gov

Special Thanks to:

Arkansas Department of Higher Education Dr. Jake Walker, Arkansas Research Center

This first edition of the 2018 report is from September 28, 2018

The Arkansas Economic Security Report is mandated by Arkansas Act 852 of 2015

Find the latest edition of this report at: www.dws.arkansas.gov/news-info/dws-pub/

