

Resource Allocation: School-level Resources

2020 ADEQUACY / JUNE 9, 2020

Arkansas Code § 10-3-2102:

"Review and continue to evaluate the amount of per-student expenditure necessary to provide an equal educational opportunity and the amount of state funds to be provided to school districts, **based upon the cost of an adequate education**, and monitor the expenditures and distribution of state funds and recommend any necessary changes."

Three main sections of the funding matrix:

- School-level staffing (March)
- District-level resources (April)
- School-level resources (today)

Today's Topics

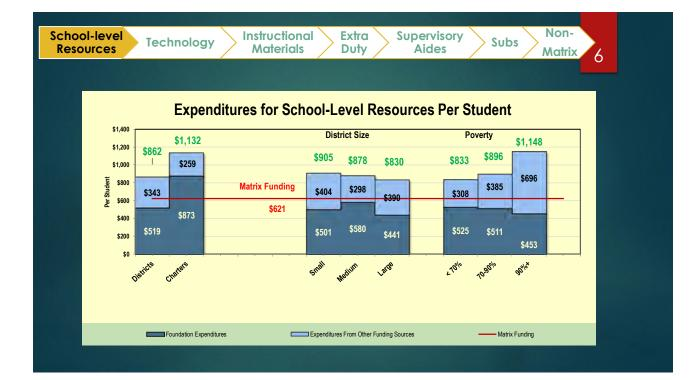
RA: School-level Resources

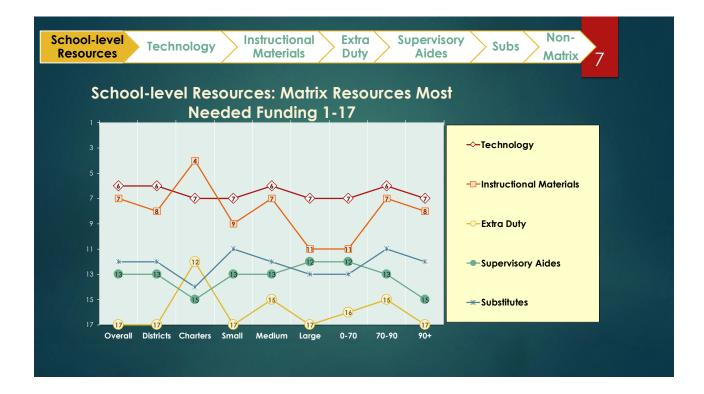
- ► Technology
- Instructional Materials
- **Extra Duty Funds**
- Supervisory Aides
- Substitutes
- Other Nonmatrix

And then...

- District level comparisons
- COVID-19 Technology Survey

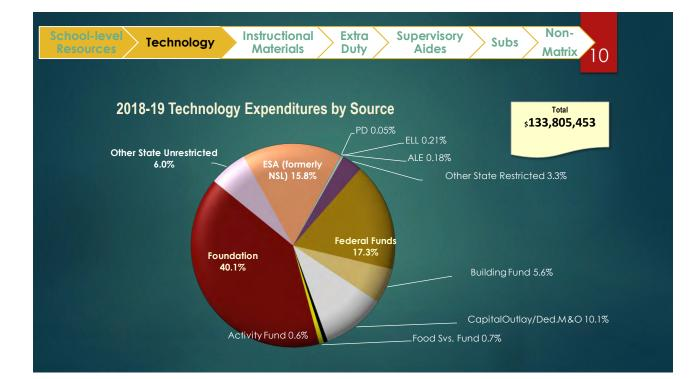
School-level Resources	Per-Student Funding	9.2% of \$6,781
Technology	\$250.00	
Instructional Materials	\$183.10	 8.3% of spending with foundation
Extra Duty Funds	\$66.20	funds
Supervisory Aides	\$50	
Substitutes	\$71.80	

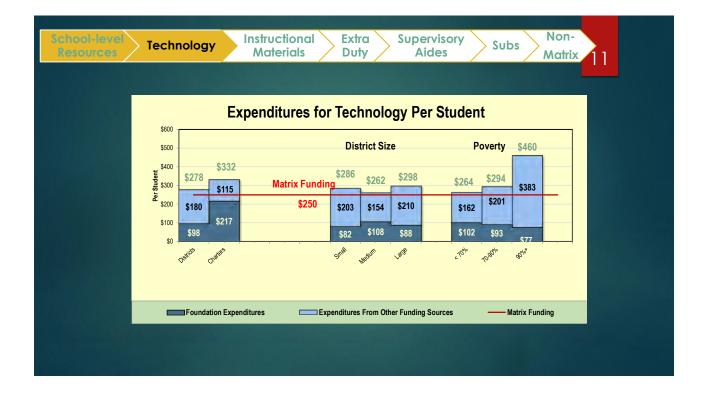




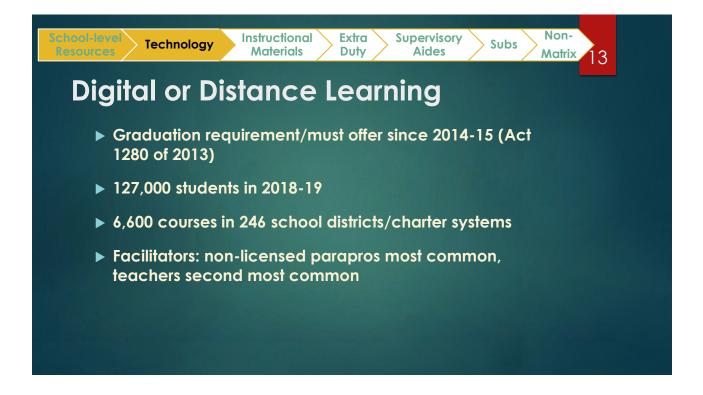
	structional Materials	Extra Duty	Supervisory Aides	Subs	Non- Matrix 8
	2018	2019	2020	2021	
Per-Student Rate	\$250	\$250	\$250	\$250	
% Change	0%	0%	0%	0%	

School-level Resources	Technology Instruct Mater		Aides Subs Non- Matrix 9
Foundatio	Technology on Funding and	45 cents of	
	Funding	Expenditures	every \$1 of foundation funds
2016-17	\$118,157,350	\$47,359,787	\$1.12 from all
2018-19	\$119,399,150	\$48,832,714	funds for every \$1 provided in the matrix





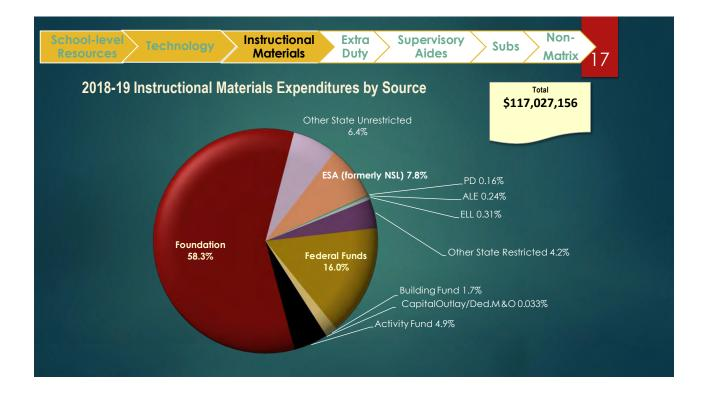
hool-level Technology	Instructional Materials	Extra Superviso Duty Aides	Subs Non- Matrix 12
	Broadband Expenditures	Districts/Charters Reporting Any Broadband Expenditures	
2013-14	\$4,672,085	120	
2014-15	\$7,350,475	189	
2015-16	\$8,987,522	196	
2016-17	\$6,352,333	163	
2017-18	\$5,633,092	141	
2018-19	\$4,457,455	133	

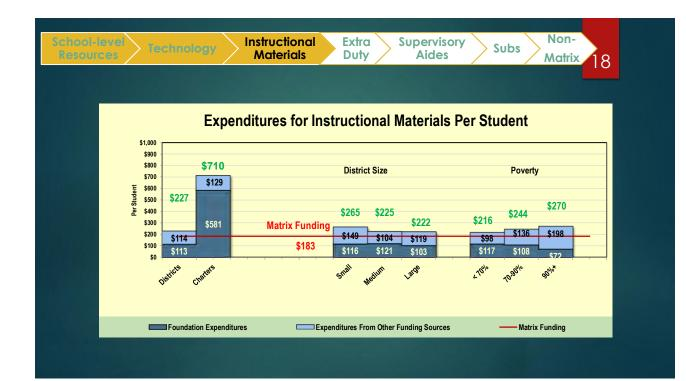




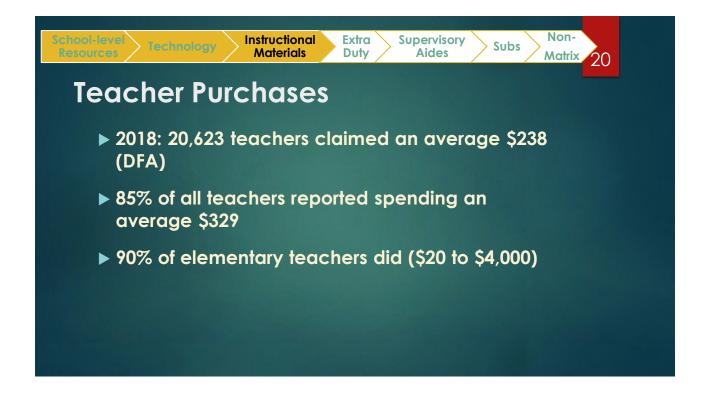
2018201920202021Per-Student\$183.10\$183.10184.2187.9Rate	structional Materials							
		2018	2019	2020	2021			
	Per-Student Rate	\$183.10	\$183.10	184.2	187.9			
% Change 0% 0% .6% 2%		0%	0%	. 6 %	2%			





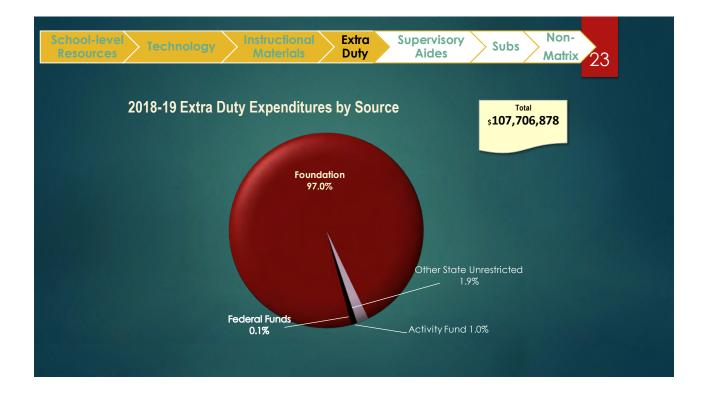


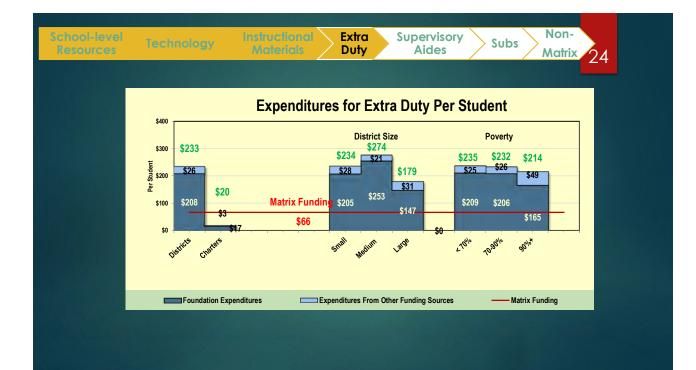
School-level Non-Instructional Extra Supervisory Subs **Materials** Duty Aides Matrix . 19 2016-17 National Center for Education Statistics Rankings Arkansas spent \$409/student on instructional materials and \$49/student on text books Textbooks: **Instructional Supplies:** Arkansas's Rank Arkansas's Rank All States and Washington D.C. (51) 7th highest 23rd highest 3rd highest SREB States (16) 7th highest Surrounding States (7, including AR*) 2nd highest 4th highest



evel Technology	Instruction Materials		Supervisory Aides	Subs Non- Matrix	21		
Extra Duty Funds							
-	2018	2019	2020	2021			
Per-Student Rate	\$65.50	\$66.20	\$66.20	\$66.20			
% Change	1%	1%	0%	0%			

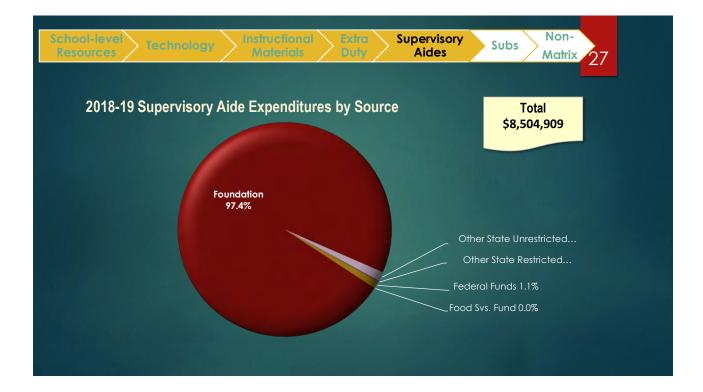


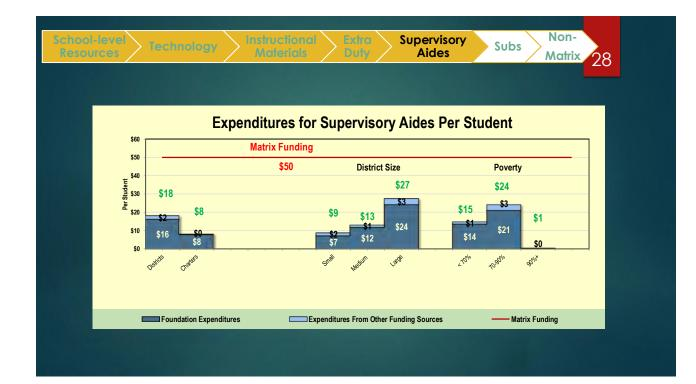




des 2018	2019	2020		
		2020	2021	
\$50	\$50	\$50	\$50	
0%	0%	0%	0%	

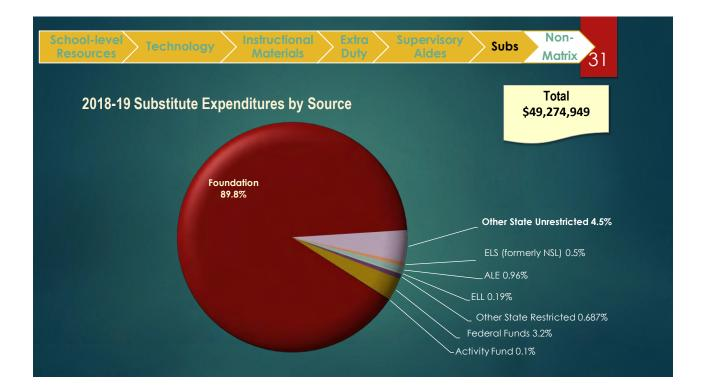


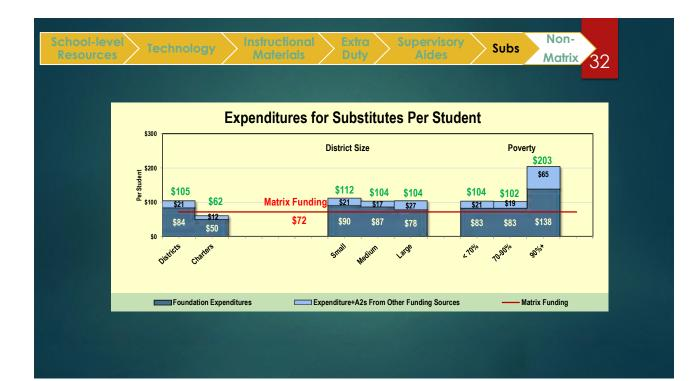




School-level Resources	> Technology >	Instructiona Materials	I Extra Duty	Supervisory Aides	Subs	Non- Natrix 29		
Subs	Substitutes							
		2018	2019	2020	2021			
	Per-Student Rate	\$70.40	\$71.80	\$71.80	\$71.80			
	% Change	2%	2%	0%	0%			

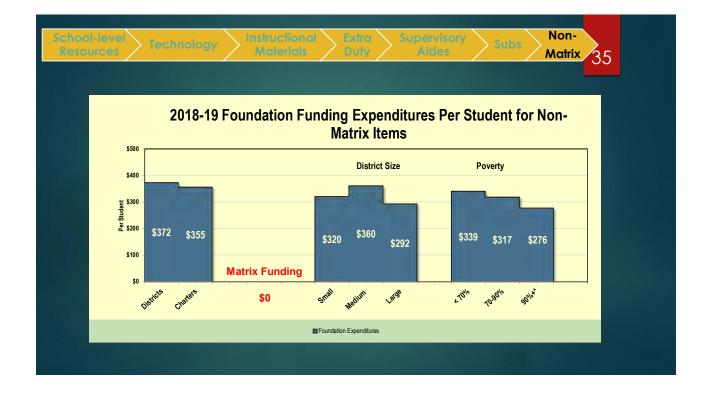
School-level Resources		ctional Extra Superv erials Duty Aid	
Sub	stitutes: Foundati Expendit		
	Funding	Expenditures	\$1.29 for every \$1 of foundation funds
2016-17	\$32,611, 42 9	\$39,007,176	\$1.44 for every \$1 of matrix funds from all funds
2018-19	\$34,291,436	\$39,443,485	



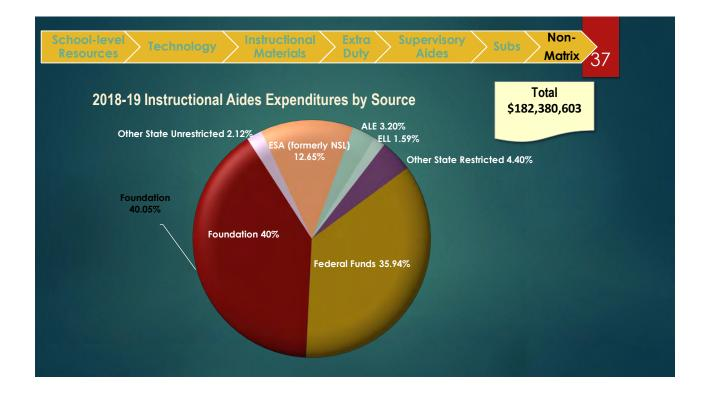


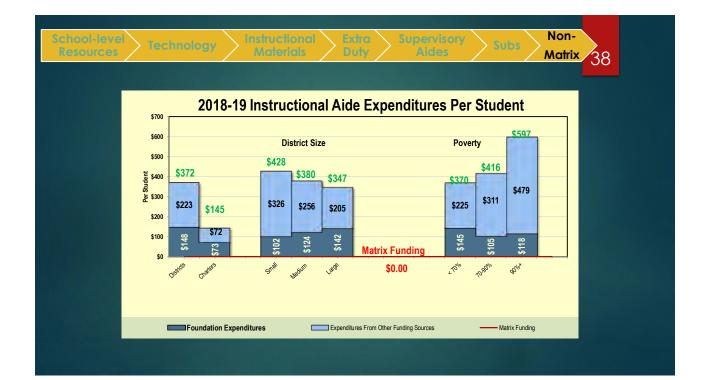
School-level Techn Resources Techn	ology Instructi Materi		Supervisory Aldes Subs	Non- Matrix 33				
	Other Non-Matrix Items: Foundation Funding and Expenditures							
		Funding	Expenditures					
	2015-16	\$0	\$178,726,695					
	2018-19	\$ 0	\$177,464,818					





JICOS 100	Materials Du	ty Aides 3005	Matrix 36
	Instructional Aides: Foundation Funding	Instructional Aides: Foundation Expenditures	
2016-17	\$ 0	\$61,953,273	
2018-19	\$ 0	\$69,502,990	





- Classroom Teachers: \$3,282.65
- Matrix Additional Fund Rank: 1

Per Pupil Expenditures (red = below matrix; green = above matrix)

Fund Source	Regul ar Distric ts	Charter Schools	Small	Medium	Large	Low <70% ESA	Med 70%-90% ESA	High >90%
Foundation Only	\$3,018	\$2,665	\$2,927	\$2,940	\$3,144	\$3,035	\$3,001	\$2,728
All Funds	\$3,655	\$3,015	\$3,704	\$3,444	\$3,925	\$3,657	\$3,639	\$3,958

District Comparisons

40

- Special Education Teachers: \$381.72
- Matrix Additional Fund Rank: 2

Fund Source	Regular Districts	Charter Schools	Small	Medium	Large	Low <70% ESA	Med 70%- 90% ESA	High >90%
Found- ation Only	\$384	\$166	\$304	\$357	\$440	\$401	\$360	\$330
All Funds	\$508	\$272	\$417	\$457	\$599	\$535	\$467	\$470

- ► Instructional Facilitators: \$329.72
- Matrix Additional Fund Rank: 5

Per Pupil Expenditures (red = below matrix; green = above matrix)

Fund Source	Regular Districts	Charter Schools	Small	Medium	Large	Low <70% ESA	Med 70%- 90% ESA	High >90%
Found- ation Only	\$194	\$130	\$62	\$163	\$267	\$203	\$182	\$119
All Funds	\$381	\$268	\$223	\$325	\$495	\$357	\$413	\$554

District Comparisons

42

- Library Media Specialists: \$111.88
- Matrix Additional Fund Rank: 16

Fund Source	Regular Districts	Charter Schools	Small	Medium	Large	Low <70% ESA	Med 70%- 90% ESA	High >90%
Found- ation Only	\$121	\$8	\$136	\$126	\$110	\$118	\$127	\$106
All Funds	\$134	\$9	\$158	\$136	\$126	\$132	\$138	\$131

- ► Counselors: \$146.11
- Matrix Additional Fund Rank: 8

Per Pupil Expenditures (red = below matrix; green = above matrix)

Fund Source	Regular Districts	Charter Schools	Small	Medium	Large	Low <70% ESA	Med 70%- 90% ESA	High >90%
Found- ation Only	\$169	\$79	\$151	\$166	\$178	\$172	\$165	\$132
All Funds	\$202	\$90	\$209	\$194	\$211	\$202	\$201	\$228

District Comparisons

44

- Nurses: \$88.19
- Matrix Additional Fund Rank: 11

Fund Source	Regular Districts	Charter Schools	Small	Medium	Large	Low <70% ESA	Med 70%- 90% ESA	High >90%
Found- ation Only	\$52	\$57	\$59	\$45	\$60	\$65	\$32	\$52
All Funds	\$102	\$74	\$95	\$95	\$112	\$103	\$97	\$159

- ► Other Pupil Support: \$94.77
- Matrix Additional Fund Rank: 10

Per Pupil Expenditures (red = below matrix; green = above matrix)

Fund Source	Regular Districts	Charter Schools	Small	Medium	Large	Low <70% ESA	Med 70%- 90% ESA	High >90%
Found- ation Only	\$61	\$88	\$38	\$45	\$88	\$58	\$67	\$40
All Funds	\$174	\$226	\$155	\$156	\$204	\$162	\$193	\$233

District Comparisons

46

- Principal: \$198.10
- Matrix Additional Fund Rank: 9

Fund Source	Regular Districts	Charter Schools	Small	Medium	Large	Low <70% ESA	Med 70%- 90% ESA	High >90%
Found- ation Only	\$194	\$229	\$276	\$205	\$160	\$185	\$207	\$223
All Funds	\$220	\$239	\$317	\$226	\$188	\$213	\$227	\$289

- ► School-level Secretary: \$81.70
- Matrix Additional Fund Rank: 15

Per Pupil Expenditures (red = below matrix; green = above matrix)

Fund Source	Regular Districts	Charter Schools	Small	Medium	Large	Low <70% ESA	Med 70%- 90% ESA	High >90%
Found- ation Only	\$124	\$156	\$112	\$119	\$134	\$122	\$128	\$108
All Funds	\$141	\$163	\$131	\$129	\$159	\$141	\$142	\$132

District Comparisons

48

- ► Technology: \$250
- Matrix Additional Fund Rank: 5

Fund Source	Regular Districts	Charter Schools	Small	Medium	Large	Low <70% ESA	Med 70%- 90% ESA	High >90%
Found- ation Only	\$98	\$217	\$82	\$108	\$88	\$102	\$93	\$77
All Funds	\$278	\$332	\$286	\$262	\$298	\$264	\$294	\$460

- ► Instructional Materials: \$183.10
- Matrix Additional Fund Rank: 7

Per Pupil Expenditures (red = below matrix; green = above matrix)

Fund Source	Regular Districts	Charter Schools	Small	Medium	Large	Low <70% ESA	Med 70%- 90% ESA	High >90%
Found- ation Only	\$113	\$581	\$116	\$121	\$103	\$117	\$108	\$72
All Funds	\$227	\$710	\$265	\$225	\$222	\$216	\$244	\$270

District Comparisons

50

- **Extra Duty Funds:** \$66.20
- Matrix Additional Fund Rank: 17

Fund Source	Regular Districts	Charter Schools	Small	Medium	Large	Low <70% ESA	Med 70%- 90% ESA	High >90%
Found- ation Only	\$208	\$17	\$205	\$253	\$147	\$209	\$206	\$165
All Funds	\$233	\$20	\$234	\$274	\$179	\$235	\$232	\$214

- ► Supervisory Aides: \$50
- ► Matrix Additional Fund Rank: 13

Per Pupil Expenditures (red = below matrix; green = above matrix)

Fund Source	Regular Districts	Charter Schools	Small	Medium	Large	Low <70% ESA	Med 70%- 90% ESA	High >90%
Found- ation Only	\$16	\$8	\$7	\$12	\$24	\$14	\$21	\$0
All Funds	\$18	\$8	\$9	\$13	\$27	\$15	\$24	\$1

District Comparisons

52

- **Substitutes:** \$71.80
- Matrix Additional Fund Rank: 12

Fund Source	Regular Districts	Charter Schools	Small	Medium	Large	Low <70% ESA	Med 70%- 90% ESA	High >90%
Found- ation Only	\$84	\$50	\$90	\$87	\$78	\$83	\$83	\$138
All Funds	\$105	\$62	\$112	\$104	\$104	\$104	\$102	\$203

- ► Operations & Maintenance: \$685
- Matrix Additional Fund Rank: 3

Per Pupil Expenditures (red = below matrix; green = above matrix)

Fund Source	Regular Districts	Charter Schools	Small	Medium	Large	Low <70% ESA	Med 70%- 90% ESA	High >90%
Found- ation Only	\$859	\$822	\$926	\$879	\$816	\$815	\$918	\$1,109
All Funds	\$1,059	\$1,456	\$1,242	\$1,055	\$1,020	\$1,016	\$1,109	\$1,531

District Comparisons

54

- ► Central Office: \$438.80
- Matrix Additional Fund Rank: 14

Fund Source	Regular Districts	Charter Schools	Small	Medium	Large	Low <70% ESA	Med 70%- 90% ESA	High >90%
Found- ation Only	\$374	\$843	\$532	\$407	\$292	\$357	\$393	\$620
All Funds	\$528	\$961	\$738	\$523	\$484	\$521	\$522	\$1,007

- ► Transportation: \$321.20
- Matrix Additional Fund Rank: 4

Per Pupil Expenditures (red = below matrix; green = above matrix)

Fund Source	Regular Districts	Charter Schools	Small	Medium	Large	Low <70% ESA	Med 70%- 90% ESA	High >90%
Found- ation Only	\$327	\$69	\$353	\$344	\$297	\$320	\$335	\$392
All Funds	\$418	\$113	\$512	\$422	\$390	\$412	\$420	\$593

District Comparisons

All Matrix Items: \$6,780.30

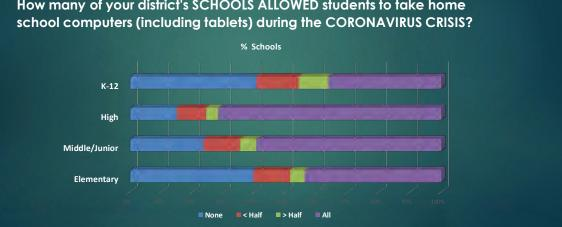
Per Pupil Expenditures (red = below matrix; green = above matrix)

Fund Source	Regular Districts	Charter Schools	Small	Medium	Large	Low <70% ESA	Med 70%- 90% ESA	High >90%
Found- ation Only	\$6,486	\$6,185	\$6,376	\$6,377	\$6,426	\$6,376	\$6,426	\$6,408
All Funds	\$8,383	\$8,018	\$8,807	\$8,040	\$8,743	\$8,285	\$8,464	\$10,433

Rate the barriers your district faces in the use of technology during the **CORONAVIRUS CRISIS?**

- ▶ 1. Tech in homes
- 2. Broadband (in community; not schools)
- ▶ 3. Parents expertise

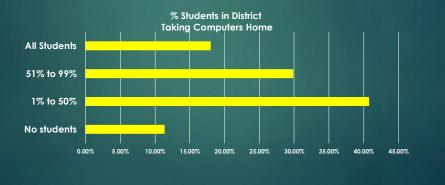
Technology Needs: COVID-19

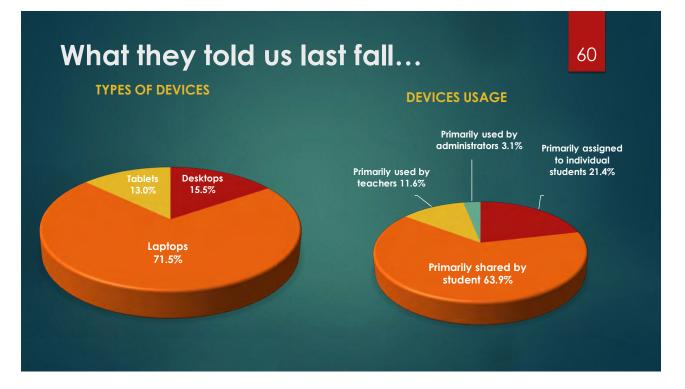


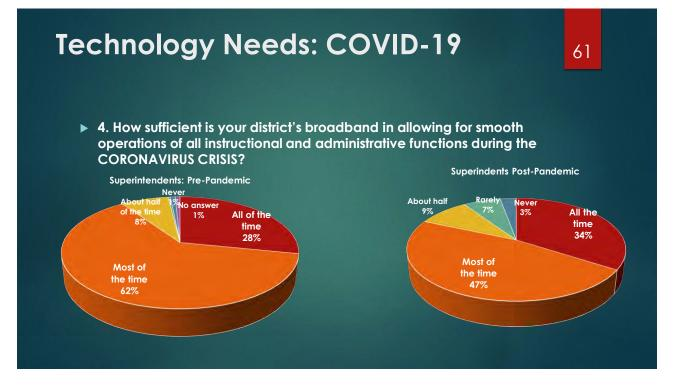
How many of your district's SCHOOLS ALLOWED students to take home

57

What proportion of your DISTRICT's students were able to take home school computers for at-home learning during the CORONAVIRUS CRISIS?



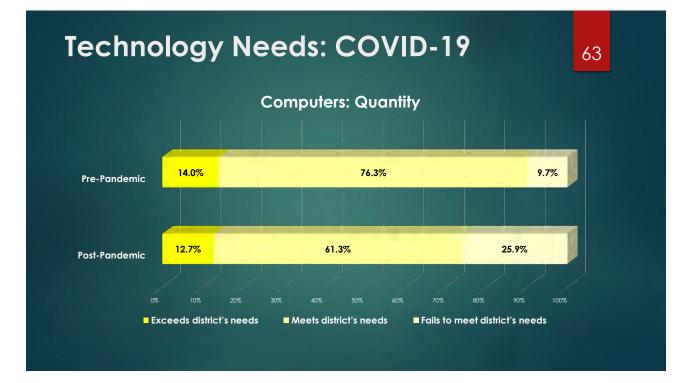


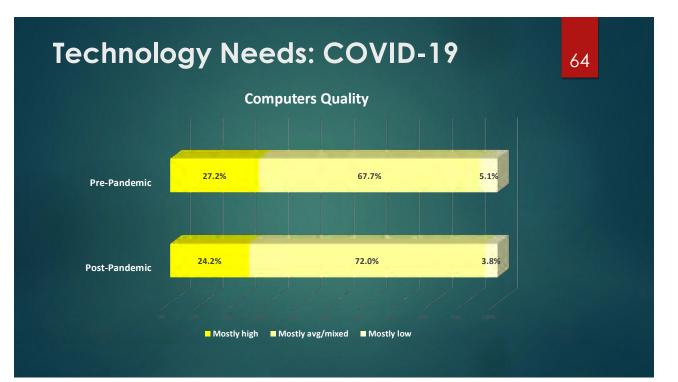


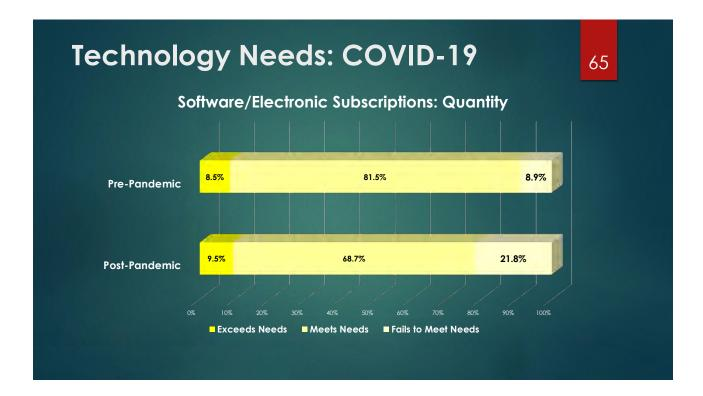
62

"Urban – Rural Divide"

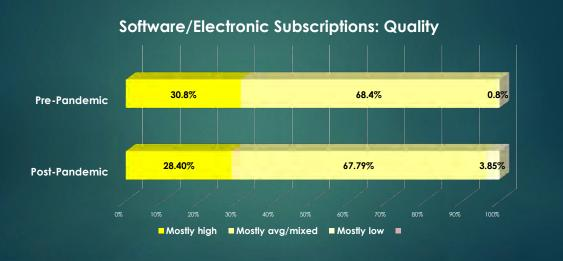
	Average Response: Superintendents									
	Pre-Pandemic	Post-Pandemic								
City	1.7	1.8	1. Sufficient all the time							
Suburb	1.6	1.8	2. Sufficient most of the time							
Town	1.8	2.0	3. Sufficient about $\frac{1}{2}$ the time							
Rural	1.9	2.0	4. Rarely sufficient							
			5. Never sufficient							

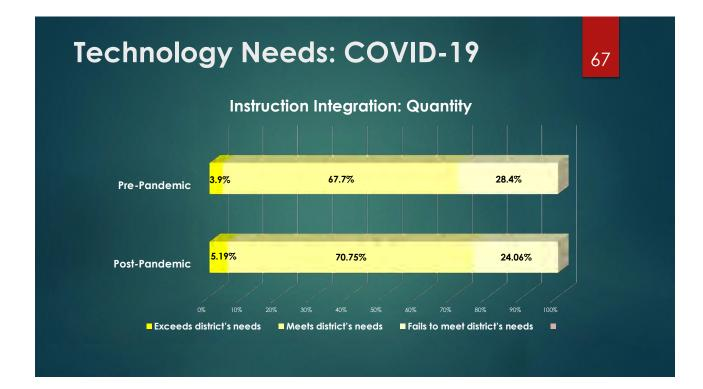


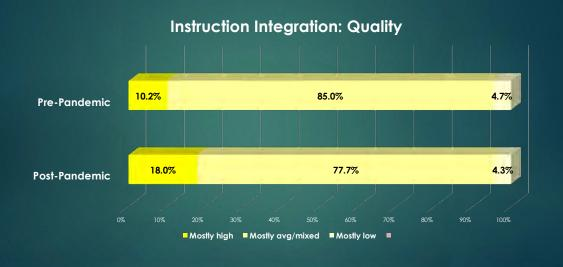


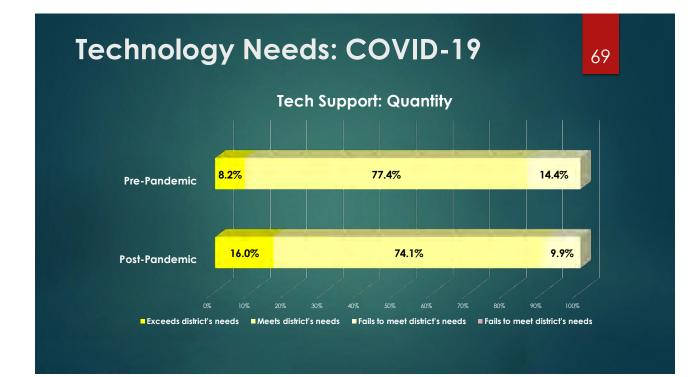


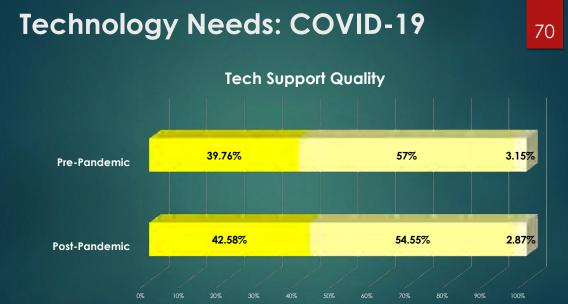




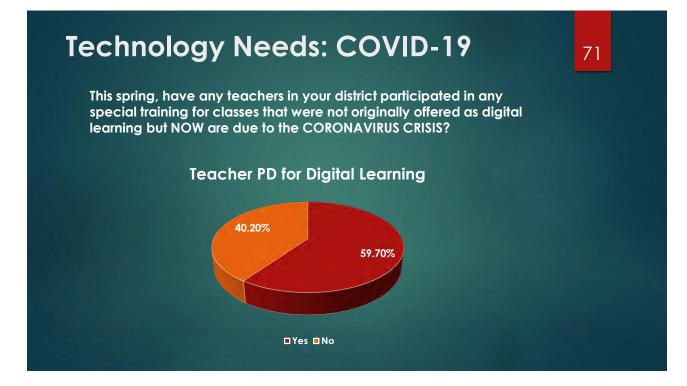








■ Mostly high ■ Mostly avg/mixed ■ Mostly low ■



72

How have digital learning vendor partners assisted during the CORONAVIRUS CRISIS?

FORM OF ASSISTANCE	% DISTRICTS INVOLVED
Vendor provided other support to districts' teachers and students	36.2%
District used more course offerings/online curricula already available by vendor	27.6%
Vendor created new digital learning courses / curricula for use during crisis	12.4%
Vendor provided no additions due to Covid-19	11.0%
We contracted with new vendors to add services during the crisis	4.8%
We have no digital learning vendor partners	7.9%

Has your district spent funds on technology or technology-related needs (Equipment/Devices, Professional Development/Training, Licensing Agreements/Software, other...) strictly to support your effort to educate your students during the coronavirus period of no in-school learning?

- 52% of respondents reported spending \$2.5 million as of May 8
- About \$2 million on equipment
- About \$1.3 million from foundation funds

Questions?

Julie Holt <u>holtj@blr.Arkansas.gov</u> / 501.537.9194