Growing Skills & Jobs in Arkansas with Work Ready Communities

Jasen Jones Regional Manager, Workforce Initiatives (417) 437-9172 jasen.jones@act.org workreadycommunities.org



j @jasencjones



in @jasenjones



How Much Am I Worth?





Workforce Barriers to Local Potential

Candidate Pipeline

Job candidate pools to large or small

Difficult to navigate for employers





Workforce Quality

Skill gaps in underprepared job seekers

Risk to employers from poor selections



Overcoming Poverty

Resources and leaders not fully-integrated

Missed opportunities to connect to pathways



Competing for Growth

Unable to prove value to attract investment

Job loss to stronger labor markets



The Workforce Ecosystem: A Better Approach





Saves Money

Saves Time

Reduces Risk



Educators



Enhances Instruction

Boosts Placement

Improves Compliance



Communities



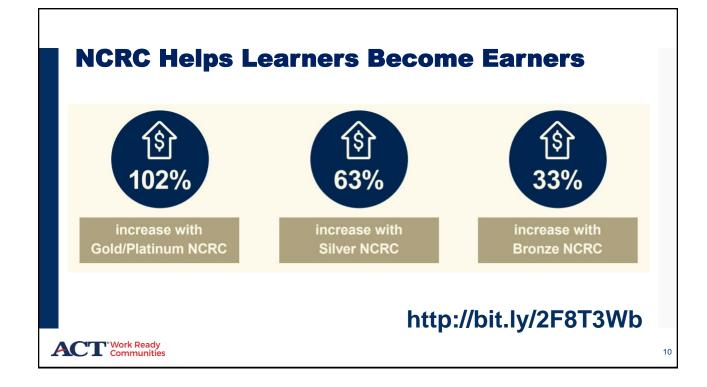
Retain & Grow Jobs

Expand Quality of Life

Boost Community Image

,























ACT Work Ready Communities







http://bit.ly/2EAQJqP

Case **Studies**

Research

Videos


Holistic Framework



Improving Arkansas Economic Development Potential



Build integrated and responsive coalitions



Lower risk and boost ROI for investors




Increase visibility and goodwill



Fulfill demands of Arkansas employers



13



49th

14th

20th

Act 166 creates the Arkansas Small Business Innovation Research Matching Grant Program to stimulate Innovation and growth among the state's technology businesses. Eligible businesses may receive discretionary matching grants of up to 50 percent of the amount of federal Phase I and Phase II SBIR

 A \$50-million tax cut to take effect in 2019 will provide relief to lower income earners who did not benefit from cuts approved in 2015. The relief will apply to incomes of \$21,000

or less. A legislative task force created by the law is to make recommendations on broader tax relief in September 2018.

grants up to \$100,000.

Competing Stronger with WRC

ACT Work Ready Communities

2016 GDP millions of current US\$) \$121,383

Workforce
Rankings
NCRC &
Participating
Counties

Arkansas & Neighboring States



Oklahoma	136,840	1
Tennessee	119,320	21
Missouri	99,396	87
Louisiana	98,279	13
Arkansas	72,423	22
Kansas	30,663	5
Texas	24,916	3

NCRCs

Arkansas 6% Improvement

#23 to #17Ranking Gain



Counties

15

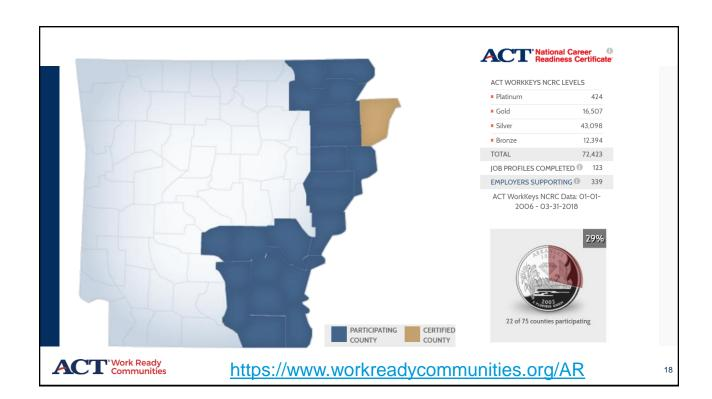
Arkansas Job Growth & Skills



Sampling of In-Demand Jobs/Sectors	Jobs Open	2017 Jobs	2022 Jobs	% Gain	NCRC Level
Heavy and Tractor-Trailer Truck Drivers	3,796	32,233	32,233	4%	Silver
Laborers/Freight Movers	3,578	23,783	25,146	6%	Silver
Customer Service Reps	2,592	16,972	18,944	12%	Silver
Registered Nurses	1,576	23,753	25,668	8%	Gold
Team Assemblers	1,523	12,057	12,438	3%	Silver
Construction Laborers	887	7,416	7,990	8%	Silver
Electricians	790	5,574	6,357	14%	Gold









WRC Boot Camp Training

Little Rock November 7-8 and January 9-10

Other WRC Boot Camp Sessions: Nashville 2018: August 1-2 and October 1-2 Omaha 2019: February 20-21 and April 24-25 Atlanta 2019: May 15-16 and July 18-19 Urging
Arkansas
Counties
to Join
Work Ready
Communities



Speaker Introduction

Brad Patterson, Ed.D.

State Lead-Arkansas & Kansas

501-554-6157

brad.patterson@act.org



,

Today's ACT

Mission-Driven

We create products that genuinely help our customers succeed.



Research-Based

We use data and research to drive policy, product and business decisions.




Nonprofit

We re-invest in research, programs and services to support our mission.







What do my students' test scores really mean?

How do I know if my students are meeting educational standards?


ACT

National Curriculum Survey Page 9

Collects data from almost 10,000 educators every 3 to 5 years about what entering college students should know and be able to do to be ready for college-level coursework in English, math, reading, and science.

- The results inform ongoing efforts to develop, refine, and update common academic standards and to inform policymakers and educators.
- The results help guide development of ACT's curriculum-based assessments—ACT Aspire™ PreACT® and the ACT® test—and ensure that they meet the needs of college and career readiness.

http://www.act.org/content/dam/act/unsecured/documents/NCS_Report_Web.pdf





6

ACT College and Career Readiness Standards Page 10

Empirically derived descriptions of the skills and knowledge students need to be ready for college and career.

These standards give clear meaning to test scores and serve as a link between what students have learned and what they are ready to learn next.

Topics in the flow to	Score 13-	Score Range	Score Range 24–27	Score Range 28–32	Score Range 33–36
(N) 00	N 201, Pur operation computatio	16–19	N 501, Order fractions N 502, Find and use	N 601. Apply number properties involving prime factorization	N 701. Analyze and draw conclusions based on number
	whole name decimals N 202. Re equivalent services to have at least N 203. Loc positive services services of the services of th	N 301. Recognize one-digit factors of a number N 302. Identify a digit's place value N 303. Locate rational numbers on the number line Note: A matrix as a representation of data is treated here	N 665, Prict and combine the best common to the bes	1852. Apply national properties invalidately operated in sectional properties in sectional properties in sectional properties invalidately national properties invalidately problement publication and properties invalidately problement publication and section and other three species in sectional conference of the sectional conference in section and conference in secti	concepts of rational matters and the properties of rational matters and the matters and matters and the matters and the matters and properties of matters and properties and



ACT College and Career Readiness Standards— Page 10 Ideas for Progress

Score Range 16-19

Number and Quantity

- apply elementary number concepts, including identifying patterns pictorially and numerically (e.g., triangular numbers, arithmetic and geometric sequences), ordering integers, and identifying factors of whole numbers
- recognize, identify, and apply basic properties of real numbers (e.g., commutative, associative, identities)
- · describe the distance between zero and a point on the number line
- · measure and describe, with appropriate units, the distance between two points
- · arrange data into meaningful arrays
- · identify the dimensions of a matrix



8

ACT College Readiness Benchmarks

Page 10

Scores on the ACT and PreACT subject-area tests that represent the level of achievement required for students to have a 50% chance of obtaining a B or higher or about a 75% chance of obtaining a C or higher in corresponding credit-bearing first-year college courses.

College Course	ACT-Subject Area Test	The ACT Benchmark
English Composition	English	18
College Algebra	Mathematics	22
Social Sciences	Reading	22
Biology	Science	23



ACT Aspire College Readiness Indicators

Page 11

The ACT Readiness Benchmarks for ACT Aspire are linked to the ACT College Readiness Benchmarks. Students at or above the benchmark are on target to meet the corresponding benchmark in grade 11.

ACT Aspire Readiness Benchmarks								
Subject	Grade 3	Grade 4	Grade 5	Grade 6	Grade 7	Grade 8	Grade 9	Grade 10
English	413	417	419	420	421	422	426	428
Math	413	416	418	420	422	425	428	432
Reading	415	417	420	421	423	424	425	428
Science	418	420	422	423	425	427	430	432
ELA	419	421	422	423	424	425	426	428
STEM	419	422	425	427	429	432	434	437

ACT





FREE Online ACT Test Prep Tool



ACT

