## Regional Mobility Authorities



April 24, 2012

## 2 County Population

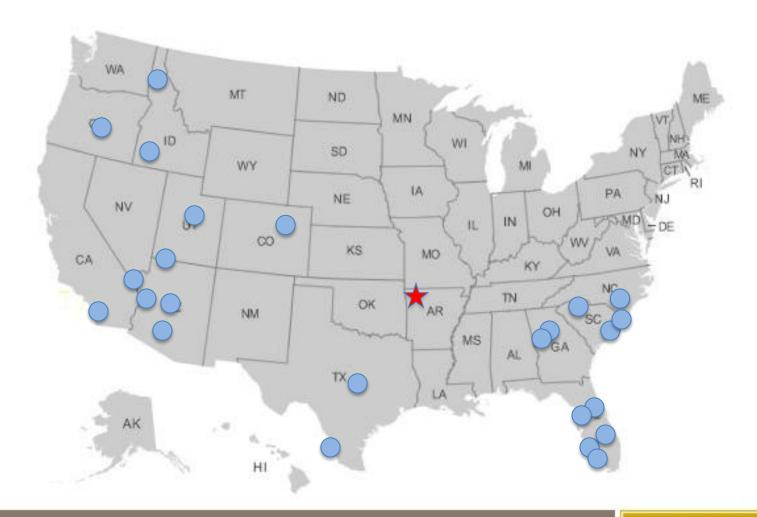
Population	1840	1900	1950	1990	2000	2010
Benton	2,228	31,611	38,076	97,499	153,406	221,339
Washington	7,148	34,256	49,979	113,409	157,715	203,065
Total	9,376	65,867	88,055	210,908	311,121	424,404

UALR's Institute for Economic Advancement in 1993 projected **313,137** residents by 2010. Only missed it by a decade!!

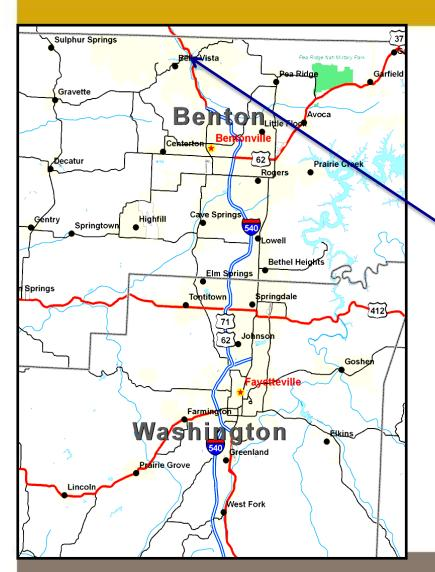



## **Northwest Arkansas**

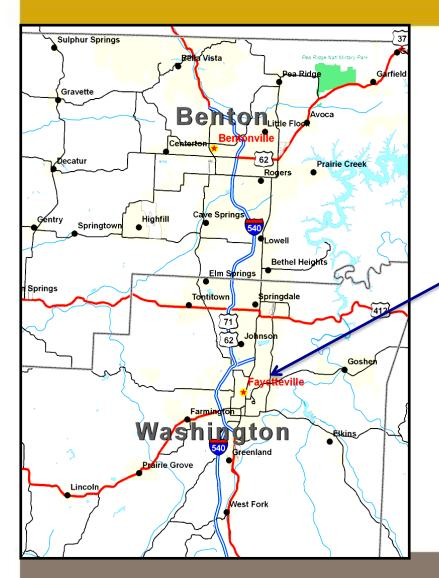
Only region in mid-America with >25% growth since 2000












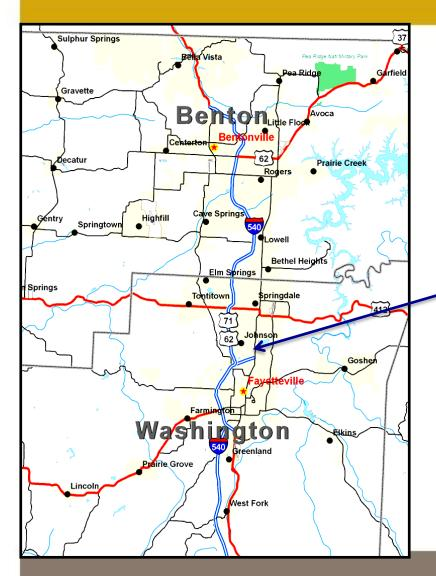




















# **Public-Private Partnerships**

- NWA Council
  - Formation
  - Priorities and Initiatives
- Regional Authorities/Orgs.
  - Airport
  - Transportation (transit & highway orgs. formed)
  - Water (distribution & stewardship orgs. formed)
  - Wastewater
  - Economic Development



### **Thank You!**

- •Questions?? Comments??
- •Please contact me for more information:

Mike Malone
President and CEO

**Northwest Arkansas Council** 

Phone: 479-582-2100

Email: mikemalone@nwacouncil.org

•Thank you!

