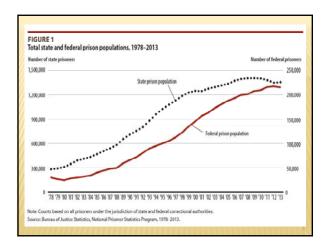
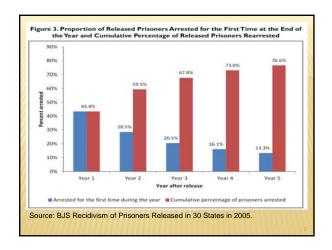
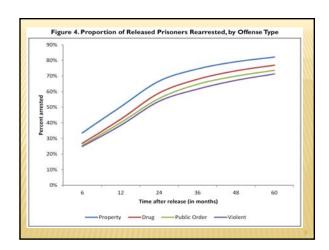
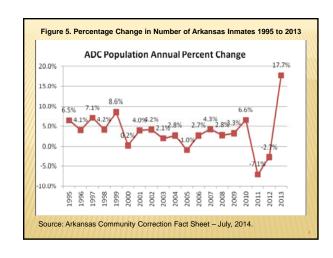
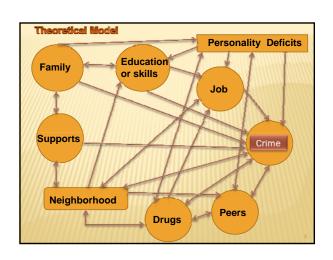
EXHIBIT G.2





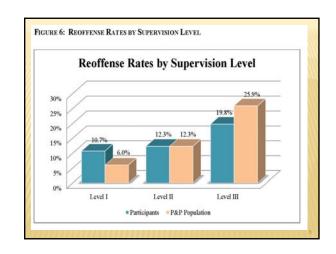


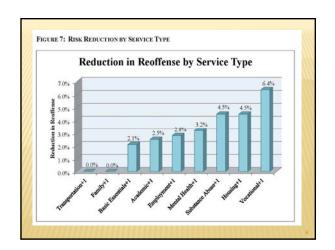


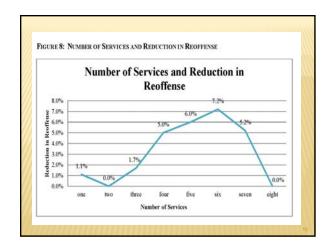


Expenses by Service Category	Amount Spent
asic Essentials	\$ 436,237.39
ousing	\$ 278,058.41
ounseling	\$ 188,136.46
Employment	\$ 104,251.00
ransportation	\$ 75,551.43
Subtotal	\$ 1,082,234.69
Other Expenses	
ersonnel	\$ 580,239.26
ringe	\$ 45,707.44
ravel	\$ 32,864.89
upplies	\$ 29,066.89
quipment	\$ 20,009.21
ubtotal	\$ 707,887.69
Grand Total	\$ 1,790,122.38

Type of Service	Number of Units	Number of Offenders
76		
Transportation	62,079	2,461
Basic Essentials	36,631	2,553
Housing	26,339	557
Substance Abuse	13,831	747
Employment	12,458	1,565
Mental Health	10,526	648
Vocational	3,608	59
Academic	2,276	218







CONTACT INFORMATION

Brent Benda

bendab@blr.arkansas.gov

(501) 537-9146