Waste Tire Disposal Laws in the Southern States

Presentation before the Public Health, Welfare and Labor Committee

Arkansas State Capitol

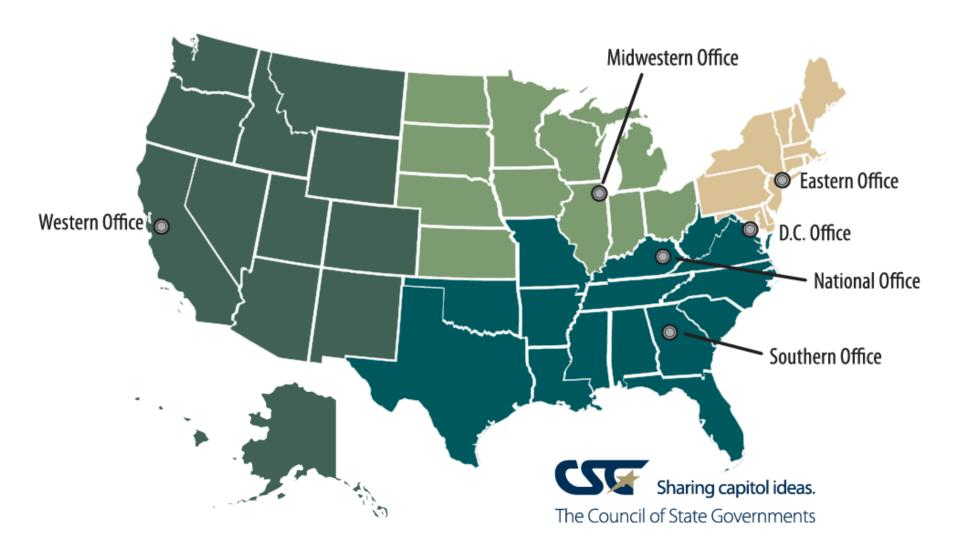
December 7, 2015

Anne Roberts Brody

Policy Analyst

The Council of State Governments' Southern Office
The Southern Legislative Conference (SLC)

Introduction to CSG



Outline

- What are the key criteria contained in the SLC states' waste tire disposal laws and rules?
- What mechanisms have states implemented to enhance compliance?
- What are some "best practices" undertaken by states?

Key Criteria

- Fee Assessment
- Tracking and Compliance
- Collection and Storage
- End Use

Fee Assessment

- Average between \$1.00 \$2.00
- Lowest fees are in Missouri and Virginia at \$0.5 per tire
- Highest in Louisiana at up to \$10 per tire for off-road tires
- No fee in Texas

Alternative Funding Mehcanisms

- North Carolina's privilege tax
- Tiered fee structures in Louisiana, Mississippi,
 Oklahoma
- Fixed fee on new automobile registrations in West Virginia.

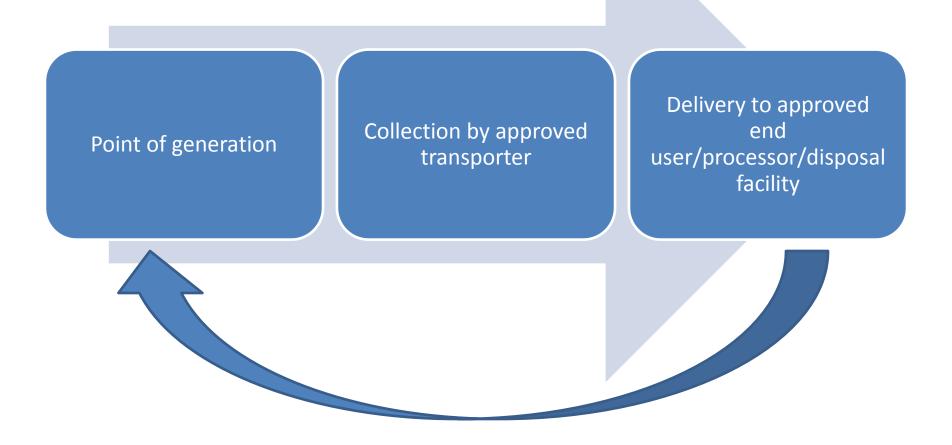
State	Fee		
Alabama	\$1per tire		
Arkansas	\$2 per car tire, \$3 per truck tire		
Florida	\$1per tire		
Georgia	\$1 per tire		
Kentucky	\$1 per tire		
Louisiana	\$2 per passenger tire, \$5 per medium truck tire, \$10 per off-road tire		
Mississippi	\$1 per tire with a rim diameter <24 inches, \$2 per tire with a rim diameter >24 inches		
Missouri	\$.50 per tire		
North Carolina	% privilege tax on each tire with a bead diameter <20 ches, 1% privilege tax on each tire with a bead ameter ≥ 20 inches		
Oklahoma	\$2.50per tire with a rim diameter ≤ 19.5 inches, \$3.50 per tire with a rim diameter > 19.5 inches, \$1 per motorcycle tire		
South Carolina	\$2 per tire		
Tennessee	\$1.35 per tire		
Texas	No fee		
Virginia	\$.50 per tire		
West Virginia	\$5 fee on all new automobile registrations		

Tracking and Compliance

- Manifests
- Reporting

D H F C	SOUTH CAROLINA WASTE TIRE MANIFEST Use for Waste Tires Haufed to a Waste Tire Collection Facility or Landill			
Part I: Certification by Re	tailer or Generator	,		
Retain/Governor:				
Owner's Name:				
House check one. III incorporated III	Limited Liability Company	Chitate Proprietoralis	Cerer poesity:	
Businosa Addresa:				
Olyc	Status	Zip Code:	County:	
Print				
Business License Number:		50 Sales Ton Number:		
Number of thes selected from waste	***** ** **** * ***** *****			
NAMED OF REAL PROPERTY AND PARTY.	Take he when take him the	and series		
Amount of Weste Tines Transported:		Number of Ramonger T	iros	
		Number of Trust Ties		
		Number of ON-Fined Te	no.	
		Total Number of Tree.		
Destination of Waste Tires				
Collection Facility/Landfill:				
Business Address				
	State	Zip Gode:	Coarde	
Princ				
I heavily swritty that the above indicates state ofand				
Signed		Date:		
Paraller or General	to: Authoriped Representatio	4		
Part II: Certification of Re		e Hauler		
Oseor's Marse:				
Business Address:				
ON	State	Zip Gode:	County	
Telephone				
Business License Nambur:		50 Sake Tar Number:		
Woole Tire Registration Number:				
Number of time listed above selected storage address of used time: I besoly cartify that the waste time non-				
	of that the completed and sig	ned marriage will be noticed	ed to the netalleripomerator within 50 days	
Signed: Muste Tiro Haule	r Authorized Representative	Date:		

3 Part Manifest



Reporting

Georgia

 Quarterly reports, paired with a permitting process helps ensure compliance.

Kentucky

KRS 224.50-872 "The cabinet shall report to the General Assembly no later than January 15 each year on the effectiveness of the waste tire program in developing markets for waste tires, the amount of revenue generated and the effectiveness of the fee established in KRS 224.50-868 in funding the cabinet's implementation of the waste tire program, to include any waste tire amnesty program established by the cabinet as provided for in KRS 224.50-880(1)(b), whether the fee should be extended, comparative data on the number of waste tires generated each year, the number disposed of, the number of orphan tire piles, and the cost of tire disposal by counties in the Commonwealth."

Storage

- Specifications on storage
 - Indoor vs. Outdoor storage
- Emergency response plans
- Drainage systems
- Vector control



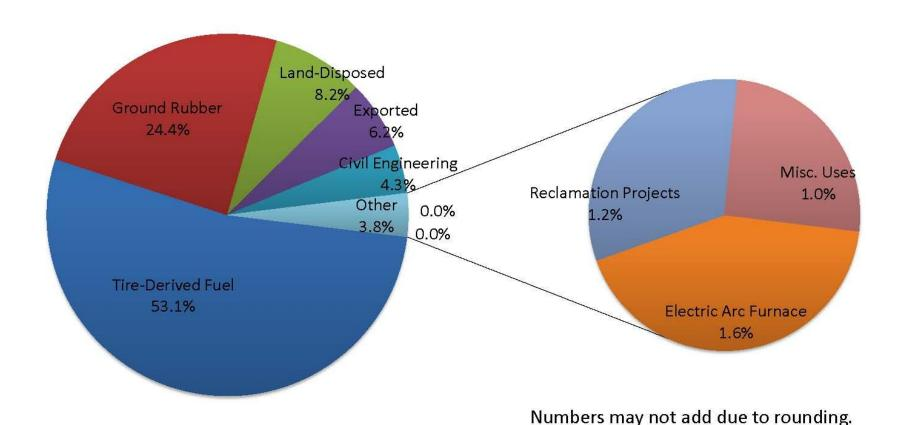
End Use





U.S. Scrap Tire Disposition 2013

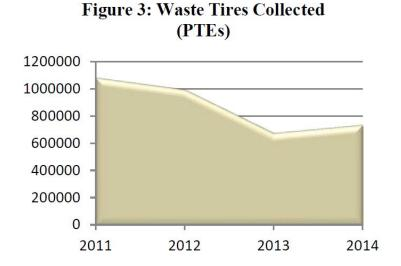
(percent of total tons generated annually)



© Rubber Manufacturers Association, 2014. May not be used, reproduced or cited without proper attribution.

Best Practices

- Manifest systems
- Regular reporting
- Mobile processing
- Amnesty
- Fee caps

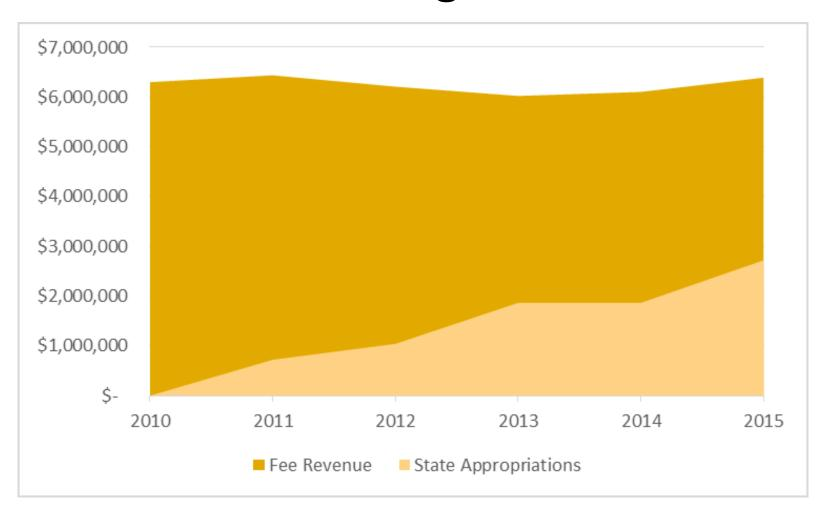


Closing cost estimates and financial assurance

Other Opportunities

- Innovation grants
- Online marketplace
- Measures to protect fund diversions

Fee Revenue vs. Appropriations in Georgia



Source: Georgia Department of Audits and Accounts, Performance Audit Division

Questions?