

Oversight Report Major Ron Stayton Crimes Against Children Division

(OCTOBER - DECEMBER 2015)

Introduction

This report shows the performance of the Arkansas State Police's Crimes Against Children Division (CACD) in the *second quarter* of the Fiscal year 2016.

The CACD is evaluated on six (6) performance indicators of compliance, which were developed during the Angela R. lawsuit in Federal Court in the 1990's. Also, the indicators are a part of the oversight of the agreement with the Arkansas Department of Human Services – Division of Children and Family Services (DCFS).

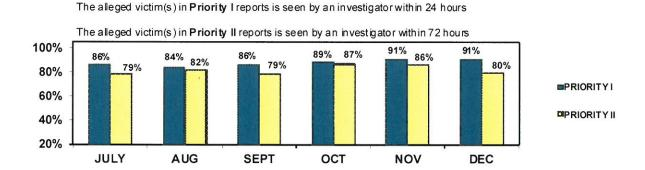
- ✓ Indicator 01b The alleged victim(s) in Priority I reports is seen by an investigator within 24 hours.
- ✓ Indicator 02b The alleged victim(s) in Priority II reports is seen by an investigator within 72 hours.
- ✓ Indicator o3b All children in the home are seen during the investigation.
- ✓ Indicator 04b The victim is interviewed/observed outside the presence of the offender.
- ✓ Indicator o5b Parents/Caretakers are interviewed in all investigations.
- ✓ Indicator o6b Investigations are concluded within 45 days of receipt of the allegation.

This report presents the Crimes Against Children Division's compliance rate with each of the performance indicators, followed by the individual sections' activity. The self-monitored areas are included in the appropriate section; if not previously presented in the performance indicator information.

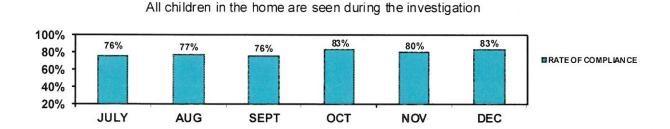
Compliance Rates

By agreement with the Department of Human Services, the Crimes Against Children Division is required to meet a minimum of 85% compliance in each Performance Indicator. The compliance rates reported here are from the monthly Compliance Outcome Report (COR) published by the Division of Children and Family Services.

Performance Indicators 1b and 2b require that victim children are seen within 24 hours in a Priority I and 72 hours in a Priority II allegation, respectively.

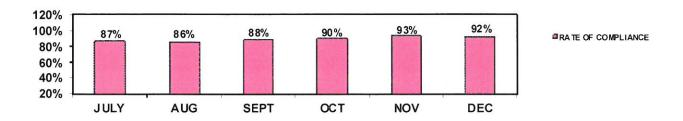


Performance indicators 3b – All children in the home are seen during the investigation.



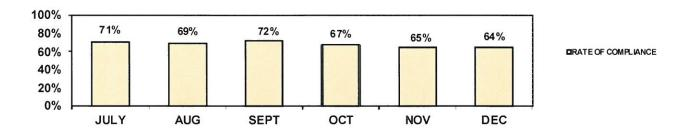
Performance indicator 4b – The child is interviewed (non-verbal children observed) outside the presence of the alleged offender.

The victim is interviewed/oberserved outside the presence of the offender

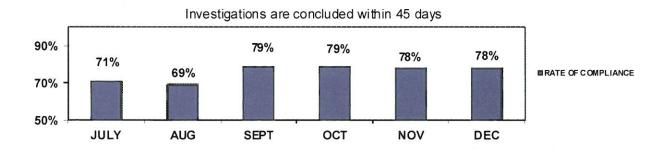


Performance indicators 5b - Parents/Caretakers are interviewed in all cases.

Parents/Caretakers are interviewed in all investigations



Performance indicator 6b – Investigations completed within 45 days of receipt.



Child Abuse Hotline

Hotline activity during the *three* (3) months:

	<u>Calls</u>	Reports
	Received	Accepted
October	5,837	2,909
November	5,099	2,483
December	4,942	2,393
Total	15,878	7,785

The Hotline dispatched 1,471 Priority I cases for investigation by the **CACD** during the three-month period, while **DCFS** was assigned 6,314 Priority II cases.

Investigation Section

As demonstrated in the chart, the 'true' rate averaged 36% for the months of October, November and December.

Month	Opened	Closed	<u>True</u>	Sub Rate	Total Active	Active >45
October	534	647	234	36%	66	268
November	489	539	184	34%	71	226
December	448	<u>498</u>	<u>183</u>	38%	89	278
Total	1,471	1,684	601	36%	226	772

When a Priority I allegation is received, local law enforcement is notified. The local agency has the option of conducting the investigation independently or jointly with CACD, or declining involvement at that point. If local authorities decline to investigate and if the CACD investigator finds sufficient information to suspect that a serious crime has occurred, the investigator shall contact the State Police Criminal Investigation Division (CID) and request that a criminal investigation be conducted.

SECTION II

CRIMES AGAINST CHILDREN DIVISION

SEVERE PHYSICAL & SEXUAL ABUSE ALLEGATIONS REPORTED BY TYPE & CIVILIAN INVESTIGATORS' ACTIVITIES

QUARTERLY REPORT

OCTOBER-DECEMBER 2015

ABUSE ALLEGATIONS REPORTED BY TYPE

OCTOBER 2015		NOVEMBER 2015		DECEMBER 2015	
Allegation Title	# Reported	Allegation Title	# Reported	Allegation Title	# Reported
Bruises, Cuts & Welts	21	Bruises, Cuts & Welts	27	Bruises, Cuts & Welts	17
Abuse with a Deadly Weapon	12	Abuse with a Deadly Weapon	3	Abuse with a Deadly Weapon	9
900 900					
Bone Fractures	15	Bone Fractures	15	Bone Fractures	9
Brain Damage/Skull Fracture	4	Brain Damage/Skull Fracture	4	Brain Damage/Skull Fracture	4
Burns/Scalding	11	Burns/Scalding	13	Burns/Scalding	19
Failure to Protect/Thrive	26/0	Failure to Protect/Thrive	25/0	Failure to Protect/Thrive	37/0
Immersion/DEATH	0/2	Immersion/DEATH	3/6	Immersion/DEATH	5/2
Indecent Exposure	24	Indecent Exposure	15	Indecent Exposure	10
Internal Injuries	0	Internal Injuries	0	Internal Injuries	1
Juvenile Aggressor	46	Juvenile Aggressor	38	Juvenile Aggressor	31
Malnutrition	0	Malnutrition	0	Malnutrition	1
Medical Neglect of Dis. Infant	0	Medical Neglect of Dis. Infant	0	Medical Neglect of Dis. Infant	0
Oral Sex/Mental Injury	23/3	Oral Sex/Mental Injury	23/1	Oral Sex/Mental Injury	34/4
Poison/Noxious	7	Poison/Noxious	4	Poison/Noxious	6
Pornography	13	Pornography	18	Pornography	12
Sexual Contact	284	Sexual Contact	268	Sexual Contact	225
Sexual Exploitation	10	Sexual Exploitation	18	Sexual Exploitation	13
Sexual Penetration	105	Sexual Penetration	105	Sexual Penetration	97
Sexual Solicitation/Voyeurism	4/3	Sexual Solicitation/Voyeurism	3/2	Sexual Solicitation/Voyeurism	4/2
Subdural Hematoma	4	Subdural Hematoma	3	Subdural Hematoma	0
Suffocation	30	Suffocation	23	Suffocation	18
Threat of Harm	13	Threat of Harm	18	Threat of Harm	17
Total for Month	660	Total for Month	635	Total for Month	577

ASP-CACD OCTOBER - DECEMBER 2015

COUNTY	CASES ASSIGNED	ESTIMATED POPULATION (US Census Bureau 2015)
Arkansas	6	18,594
Ashley	7	20,948
Baxter	14	40,857
Benton	111	242,321
Boone	26	37,196
Bradley	6	11,148
Calhoun	1	5,202
Carroll	14	27,744
Chicot	9	11,180
Clark	5	22,576
Clay	8	15,118
Cleburne	18	25,634
Cleveland	1	8,449
Columbia	14	23,933
Conway	6	21,083
Craighead	63	102,518
Crawford	38	61,697
Crittenden	26	49,548
Cross	8	17,227
Dallas	5	7,755
Desha	0	12,264
Drew	8	18,622
Faulkner	45	120,768
Franklin	7	17,805
Fulton	2	12,125
Garland	65	97,322
Grant	10	18,144
Greene	34	43,694
Hempstead	8	22,327
Hot Spring	25	33,368
Howard	6	13,500
Independence	20	36,959
Izard	13	13,486
Jackson	15	17,534
Jefferson		72,297
Johnson	32 15	26,005
Lafayette		7,111
	5 10	16,931
Lawrence		
Lee	0	9,860
Lincoln Little River	5	13,970 12,532

ASP-CACD OCTOBER - DECEMBER 2015

COUNTY	CASES ASSIGNED	ESTIMATED POPULATION (US Census 2015)
Logan	12	21,958
Lonoke	42	71,557
Madison	10	15,740
Marion	14	16,367
Miller	19	43,428
Mississippi	32	44,235
Monroe	6	7,582
Montgomery	5	9,082
Nevada	4	8,723
Newton	5	7,904
Ouachita	10	24,828
Perry	3	10,245
Phillips	14	19,930
Pike	3	11,024
Poinsett	20	24,246
Polk	12	20,225
Pope	34	63,201
Prairie	1	8,304
Pulaski	196	392,702
Randolph	7	17,571
St. Francis	11	26,899
Saline	39	115,719
Scott	4	10,693
Searcy	3	7,929
Sebastian	61	126,776
Sevier	9	17,426
Sharp	6	16,906
Stone	3	12,494
Union	11	40,227
Van Buren	6	16,851
Washington	98	220,792
White	40	78,592
Woodruff	4	6,910
Yell	12	21,951
TOTAL	1,471	

SECTION III

CRIMES AGAINST CHILDREN DIVISION

ALLEGATION TYPES AND ALLEGED VICTIM CHILDREN &

IDENTIFIED ALLEGED OFFENDER RELATIONSHIPS WITH ALLEGED VICTIM CHILDREN

OCTOBER-DECEMBER 2015

CACD Breakdown of the Allegation Types and Alleged Victim Children that were Cited in All Referrals that were Accepted for Investigation **OCTOBER-DECEMBER 2015**

Number of (%) of All Exercising Referrals in Referrals in Referrals in Referrals in Children (%) of All Exercision Referrals in (%) of All Exercision Referrals in Referrals in Referrals in Children (%) of All Exercision Referrals in Refe												
Percentage (%) of All Wictim Allegation was Cited Total Alleged (%) of All Pricting Victim (Cited) Total Alleged (%) of Allegation % (%) of (%		Total of Victim's by Age	Live Sex Acts/Pornography (Permitting)	Live Sex Acts/Pornography (Encouraging)	Live Sex Acts/Pornography (Exposure)	Voyerisum	Indecent Exposure	Sexual Exploitation	Oral Sex	Sexual Penetration	Sexual Contact	ALLEGATION TYPE
Total Alleged Victim Children Children Children Allegation 0 to 1 Years % 2 to 5 Years % 6 to 9 Years % 6 to 9 Years % Years % Years 14 Years and Older Warms % Warms 14 Years and Older Warms % Uknown Allegation 12 0.015 164 0.21 136 0.17 172 0.22 290 0.37 22 796 12 0.015 164 0.21 136 0.17 172 0.22 290 0.37 22 342 3 0.009 51 0.15 32 0.09 65 0.19 187 0.55 4 114 2 0.017 27 0.24 20 0.17 22 0.19 40 0.36 3 337 0 0 5 0.13 7 0.19 11 0.3 13 0.35 1 489 0 0 0 0 0 0 0 0 0 0 0 0 0			5	5	38	11	57	35	108	331	726	Number of Referrals in which Allegation was Cited
0 to 1 Years % 2 to 5 Years % 6 to 9 Years % 10 to 13 Years % 14 Years Years % Age Uknown 12 0.015 164 0.21 136 0.17 172 0.22 290 0.37 22 3 0.009 51 0.15 32 0.09 65 0.19 187 0.55 4 2 0.017 27 0.24 20 0.17 22 0.19 40 0.36 3 0 0 5 0.13 7 0.19 11 0.3 13 0.35 1 0 0 0 0 0 0 4 0.36 4 0.36 3 0.27 0 0 0 0 1 0.24 9 0.18 19 0.36 3 0.27 0 0 0 1 0.24 9 0.18 19 0.39 7 0.14 <td></td> <td></td> <td>0.4</td> <td>0.4</td> <td>3.3</td> <td>1</td> <td>ъ</td> <td>3.1</td> <td>9.4</td> <td>28.9</td> <td>63.4</td> <td>Percentage (%) of All Referrals in which Allegation was Cited</td>			0.4	0.4	3.3	1	ъ	3.1	9.4	28.9	63.4	Percentage (%) of All Referrals in which Allegation was Cited
9 Years % Years % Years 9% I4 Years and Older % Uknown 136 0.17 172 0.22 290 0.37 22 137 0.09 65 0.19 187 0.55 4 20 0.17 22 0.19 40 0.36 3 20 0.17 22 0.19 40 0.36 3 21 0.31 17 0.25 18 3 0.35 1 21 0.36 4 0.36 3 0.27 0 9 0.18 19 0.39 7 0.14 2 1 0.14 1 0.14 2 0.29 1 2 0.33 1 0.17 1 0.17 0 2 0.33 1 0.17 1 0.17 0	*******		6	7	49	11	68	37	114	342	796	Total Alleged Victim Children Involved in Allegation
9 Years % Years % Years 9% I4 Years and Older % Uknown 136 0.17 172 0.22 290 0.37 22 137 0.09 65 0.19 187 0.55 4 20 0.17 22 0.19 40 0.36 3 20 0.17 22 0.19 40 0.36 3 21 0.31 17 0.25 18 3 0.35 1 21 0.36 4 0.36 3 0.27 0 9 0.18 19 0.39 7 0.14 2 1 0.14 1 0.14 2 0.29 1 2 0.33 1 0.17 1 0.17 0 2 0.33 1 0.17 1 0.17 0	A II	17	0	0	0	0	0	0	2	ω	12	0 to 1 Years
9 Years % Years % Years 9% I4 Years and Older % Uknown 136 0.17 172 0.22 290 0.37 22 137 0.09 65 0.19 187 0.55 4 20 0.17 22 0.19 40 0.36 3 20 0.17 22 0.19 40 0.36 3 21 0.31 17 0.25 18 3 0.35 1 21 0.36 4 0.36 3 0.27 0 9 0.18 19 0.39 7 0.14 2 1 0.14 1 0.14 2 0.29 1 2 0.33 1 0.17 1 0.17 0 2 0.33 1 0.17 1 0.17 0			0	0	0	0	0	0	0.017	0.009	0.015	
9 Years % Years % Years 9% I4 Years and Older % Uknown 136 0.17 172 0.22 290 0.37 22 137 0.09 65 0.19 187 0.55 4 20 0.17 22 0.19 40 0.36 3 20 0.17 22 0.19 40 0.36 3 21 0.31 17 0.25 18 3 0.35 1 21 0.36 4 0.36 3 0.27 0 9 0.18 19 0.39 7 0.14 2 1 0.14 1 0.14 2 0.29 1 2 0.33 1 0.17 1 0.17 0 2 0.33 1 0.17 1 0.17 0	D C:1.3	272	2	2	12	0	9	5	27	51	164	2 to 5 Years
9 Years % Years % Years 9% I4 Years and Older % Uknown 136 0.17 172 0.22 290 0.37 22 137 0.09 65 0.19 187 0.55 4 20 0.17 22 0.19 40 0.36 3 21 0.31 17 0.25 18 3 0.35 1 21 0.36 4 0.36 3 0.27 0 9 0.18 19 0.39 7 0.14 2 1 0.14 1 0.14 2 0.29 1 2 0.33 1 0.17 1 0.17 0 2 0.33 1 0.17 1 0.17 0	,		0.33	0.29	0.24	0	0.13	0.13	0.24	0.15	0.21	%
% 10 to 13 Years % 14 Years and Older % Age Uknown 0.17 172 0.22 290 0.37 22 0.09 65 0.19 187 0.55 4 0.17 22 0.19 40 0.36 3 0.19 11 0.3 13 0.35 1 0.31 17 0.25 18 3 3 0.36 4 0.36 3 0.27 0 0.18 19 0.39 7 0.14 2 0.14 1 0.14 2 0.29 1 0.33 1 0.17 1 0.17 0 312 561 36	. n.e.	232	2	1	9	4	21	7	20	32	136	6 to 9 Years
% 14 Years % Uknown 0.22 290 0.37 22 0.19 187 0.55 4 0.19 40 0.36 3 0.3 13 0.35 1 0.3 3 3 3 0.3 3 3 3 0.35 1 0 0.14 2 0.29 1 0.17 1 0.17 0			0.33	0.14	0.18	0.36	0.31	0.19	0.17	0.09	0.17	%
14 Years and Older Age Uknown 290 0.37 22 187 0.55 4 40 0.36 3 13 0.35 1 18 3 3 18 3 3 2 0.27 0 2 0.29 1 1 0.17 0 561 36		312	1	ъ	19	4	17	11	22	65	172	10 to 13 Years
Age Wknown 0.37 22 0.37 22 0.55 4 0.55 3 0.36 3 0.35 1 0.37 0 0.14 2 0.17 0 0.17 0 36			0.17	0.14	0.39	0.36	0.25	0.3	0.19	0.19	0.22	%
Age Uknown 22 4 4 3 3 3		561	1	2	7	w	18	13	40	187	290	14 Years and Older
			0.17	0.29	0.14	0.27	ω	0.35	0.36	0.55	0.37	%
0.028 0.012 0.013 0.03 0.044 0.044		36	0	ъ	2	0	ω	1	ω	4	22	Age Uknown
			0	0.14	0.04	0	0.044	0.027	0.03	0.012	0.028	%

*Multiple Allegations Can Be Cited for Each Referral

																						Sexual Contact	ALLEGATION TYPE
					1																	800	Total Number of Relationship Types Cited for Allegation
Student	Foster Father	Day Care	Teacher	Staff Person	StepMother	Neighbor	Guardian	StepFather	Aunt/Uncle	Great Grandparent	Friend	Other Relative	Live-in/Significant Other	No Selection	Grandparent	Cousin	Unknown	Sister	Brother	No Relation	Father	Mother	Type of Relationship that Offender Has with Alleged Victim(s)
1	1	1	6	4	3	9	2	47	59	ω	30	5	34	18	32	45	69	7	62	221	118	23	Number of Referrals in which Relationship Type was Identified
1	0	0	0	0	0	0	0	0	0	0	0	0	0	0	0	0	1	0	2	0	0	0	0 to 9 Years
0	0	0	0	0	0	5	0	0	7	0	17	0	6	2	0	23	0	7	40	76	1	0	10 to 19 Years
0	0	0	1	1	0	2	0	5	18	0	7	1	9	0	0	8	1	0	16	48	25	9	20 to 29 Years
0	0	0	1	2	2	1	0	21	12	0	0	0	7	1	0	0	2	0	0	24	39	11	30 to 39 Years
0	0	1	2	0	1	0	1	10	3	0	0	0	4	1	3	1	2	0	1	13	31	3	40 to 49 Years
0	1	0	0	0	0	0	1	3	2	0	0	0	1	1	11	0	0	0	0	5	10	0	50 to 59 Years
0	0	0	1	0	0	0	0	2	1	0	0	1	0	0	9	0	1	0	0	3	3	0	60 to 69 Years
0	0	0	0	0	0	1	0	0	0	1	0	0	0	0	2	0	0	0	0	2	0	0	70 and Older
0	0	0	1	1	0	0	0	6	16	2	6	3	7	13	7	13	62	0	3	50	9	0	Unknown

		_	_	-	-	-	_		,	-		-	_	_		-	_		
																		Sexual Penetration	ALLEGATION TYPE
																		356	Total Number of Relationship Types Cited for Allegation
Stepmother	Foster Father	Day Care	Teacher	Neighbor	StepFather	Staff Person	Aunt/Uncle	Friend	Live-in/Significant Other	No Selection	Grandparent	Cousin	Unknown	Sister	Brother	No Relation	Father	Mother	Type of Relationship that Offender Has with Alleged Victim(s)
1	1	1	5	4	18	3	21	19	21	7	7	19	24	3	28	120	52	2	Number of Referrals in which Relationship Type was Identified
0	0	0	0	0	0	0	0	0	0	0	0	0	0	0	0	0	0	0	0 to 9 Years
0	0	0	0	2	0	0	2	8	5	0	0	10	0	3	19	41	1	0	10 to 19 Years
0	0	0	1	2	1	0	8	8	6	0	0	3	1	0	9	28	11	2	20 to 29 Years
1	0	0	1	0	6	2	4	0	2	0	0	1	2	0	0	12	15	0	30 to 39 Years
0	0	1	2	0	6	0	2	0	3	0	2	0	1	0	0	8	19	0	40 to 49 Years
0	1	0	0	0	3	0	0	0	0	0	2	0	0	0	0	1	3	0	50 to 59 Years
0	0	0	1	0	0	0	1	0	0	0	3	0	0	0	0	1	1	0	60 to 69 Years
0	0	0	0	0	0	0	0	0	0	0	0	0	0	0	0	0	0	0	70 and Older
0	0	0	0	0	2	1	4	3	5	7	0	5	20	0	0	29	2	0	Unknown

-		-		_	2000	_		46111	1110000		The state of the s				-		-	
																	Sex (Oral)	ALLEGATION TYPE
																	113	Total Number of Relationship Types Cited for Allegation
Stepmother	Staff Person (Institution/Facility)	Other Relative	Foster Father	Sister	Teacher	Stepfather	Live-in/Significant Other	No Selection	Grandparent	Aunt/Uncle	Cousin	Unknown	Friend	Brother	No Relation	Father	Mother	Type of Relationship that Offender Has with Alleged Victim(s)
1	1	1	1	2	1	9	1	1	4	15	8	4	4	12	29	13	6	Number of Referrals in which Relationship Type was Identified
0	0	0	0	0	0	0	0	0	0	0	0	0	0	0	0	0	0	0 to 9 Years
0	0	0	0	2	0	0	0	1	0	2	5	0	1	9	10	0	0	10 to 19 Years
0	0	1	0	0	1	1	1	0	0	7	1	0	3	3	6	3	3	20 to 29 Years
1	1	0	0	0	0	2	0	0	0	3	0	0	0	0	3	5	1	30 to 39 Years
0	0	0	0	0	0	4	0	0	1	2	0	ר	0	0	4	5	2	40 to 49 Years
0	0	0	1	0	0	1	0	0	1	0	0	0	0	0	0	0	0	50 to 59 Years
0	0	0	0	0	0	0	0	0	1	0	0	1	0	0	1	0	0	60 to 69 Years
0	0	0	0	0	0	0	0	0	0	0	0	0	0	0	0	0	0	70 and Older
0	0	0	0	0	0	1	0	0	1	1	2	2	0	0	ъ	0	0	Unknown

			0.000	522	100				
								Sexual Exploitation	ALLEGATION TYPE
								37	Total Number of Relationship Types Cited for Allegation
Stepfather	Teacher	Live-in/Significant Other	Grandparent	Unknown	Aunt/Uncle	No Relation	Father	Mother	Type of Relationship that Offender Has with Alleged Victim(s)
4	3	1	3	3	3	7	7	6	Number of Referrals in which Relationship Type was Identified
0	0	0	0	0	0	0	0	0	0 to 9 Years
0	0	0	0	0	0	1	0	0	10 to 19 Years
0	0	1	0	0	0	1	1	2	20 to 29 Years
3	0	0	0	0	1	1	4	3	30 to 39 Years
1	0	0	0	0	ц	1	2	1	40 to 49 Years
0	0	0	3	0	0	1	0	0	50 to 59 Years
0	0	0	0	0	0	1	0	0	60 to 69 Years
0	0	0	0	0	0	0	0	0	70 and Older
0	3	0	0	3	1	1	0	0	Unknown

			Voyeurism	ALLEGATION TYPE													Indecent Exposure	ALLEGATION TYPE
			11	Total Number of Relationship Types Cited for Allegation													59	Total Number of Relationship Types Cited for Allegation
Aunt/Uncle	No Relation	Stepfather	Father	Type of Relationship that Offender Has with Alleged Victim(s)	Grandparent	Stepmother	Sister	Other Relative	Live in/Significant Other	Unknown	Aunt/Uncle	Stepfather	Cousin	Brother	No Relation	Father	Mother	Type of Relationship that Offender Has with Alleged Victim(s)
1	2	3	5	Number of Referrals in which Relationship Type was Identified	2	1	1	1	4	1	3	8	2	9	17	9	1	Number of Referrals in which Relationship Type was Identified
0	0	0	0	0 to 9 Years	0	0	0	0	0	0	0	0	0	0	0	0	0	0 to 9 Years
0	0	0	0	10 to 19 Years	0	0	1	0	0	0	1	0	0	7	5	1	0	10 to 19 Years
1	0	0	0	20 to 29 Years	0	0	0	0	2	0	0	0	0	2	4	1	1	20 to 29 Years
0	1	1	2	30 to 39 Years	0	0	0	1	1	0	0	6	0	0	1	3	0	30 to 39 Years
0	0	0	2	40 to 49 Years	1	1	0	0	1	0	0	1	1	0	0	3	0	40 to 49 Years
0	0	2	1	50 to 59 Years	0	0	0	0	0	0	1	0	0	0	1	1	0	50 to 59 Years
0	0	0	0	60 to 69 Years	1	0	0	0	0	0	0	0	0	0	0	0	0	60 to 69 Years
0	0	0	0	70 and Older	0	0	0	0	0	0	0	0	0	0	0	0	0	70 and Older
0	1	0	0	Unknown	0	0	0	0	0	1	1	1	1	0	6	0	0	Unknown

	Permitting Pornography/Live Sex Acts					Encouraging Pornography/Live Sex Acts											Pornography/Exposure to Live Sex Act	ALLEGATION TYPE
	5					9						0.00					46	Total Number of Relationship Types Cited for Allegation
Aunt/Uncle	Father	Stepfather	Grandparent	Mother	Father	No Selection	Stepmother	Sister	Grandparent	Live-in/Significant Other	Unknown	Stepfather	Aunt/Uncle	Brother	No Relation	Father	Mother	Type of Relationship that Offender Has with Alleged Victim(s)
2	ω	2	2	2	2	1	1	1	2	2	3	3	4	8	6	8	∞	Number of Referrals in which Relationship Type was Identified
0	0	0	0	0	0	0	0	0	0	0	0	0	0	0	0	0	0	0 to 9 Years
0	0	0	0	0	0	0	0	0	0	0	0	0	0	5	2	0	0	10 to 19 Years
1	0	1	0	1	1	0	0	0	0	2	0	0	1	2	0	2	2	20 to 29 Years
0	2	1	0	0	1	0	1	0	0	0	0	2	1	0	2	2	5	30 to 39 Years
0	1	0	0	0	0	1	0	0	1	0	0	0	1	0	0	3	1	40 to 49 Years
0	0	0	0	0	0	0	0	0	0	0	0	0	0	0	1	1	0	50 to 59 Years
0	0	0	0	0	0	0	0	0	0	0	0	0	0	0	0	0	0	60 to 69 Years
0	0	0	0	0	0	0	0	0	0	0	0	0	0	0	0	0	0	70 and Older
1	0	0	2	1	0	0	0	1	1	0	3	1	1	1	1	0	0	Unknown

SECTION IV

CRIMES AGAINST CHILDREN DIVISION

CASES SUBMITTED TO PROSECUTING ATTORNEY

OCTOBER-DECEMBER 2015

ARKANSAS PROSECUTING ATTORNEY'S

Fletcher Long Prosecuting Attorney/1st Judicial Circuit 313 S. Izard Street-P.O. Box 365 Forrest City, AR 72335 (870) 261-1747 FAX (870) 261-1742

Scott Ellington Prosecuting Attorney/2nd Judicial Circuit 511 Union Street, Suite 342 Jonesboro, AR 72401 (870) 972-4779 FAX (870) 972-1700

Henry H. Boyce Prosecuting Attorney/3rd Judicial Circuit Jackson County Courthouse 208 Main Street Suite 31 Newport, AR 72112 (870) 523-7428 FAX (870)523-7433

John Threet Prosecuting Attorney/4th Judicial Circuit 280 North College, Suite 301 Fayetteville, AR 72701 (479) 444-1570 FAX (479) 444-1594

David Gibbons Prosecuting Attorney/5th Judicial Circuit 100 W. Main Street-4th floor Russellville, AR 72801 (479) 968-8600 FAX (479) 967-1086

Larry Jegley Prosecuting Attorney/6th Judicial Circuit 224 South Spring Street Little Rock, AR 72201 (501) 340-8000 FAX (501) 340-8049

Stephen Shirron Prosecuting Attorney/7th Judicial Circuit 215 E. Highland, Suite 4 Malvern, AR 72140 (870) 337-1468 FAX (870) 337-9441

Christy McQueen Prosecuting Attorney/8th North Judicial Circuit P.O. Box 1216 Hope, AR 71802-1216 (870) 777-0900 FAX (870) 722-2904 Carlton Jones Prosecuting Attorney/8th South Judicial Circuit 412 Laurel Ave. #6 Texarkana, AR 71854 (870) 774-1002 FAX (870) 772-9315

Blake Batson Prosecuting Attorney/9th East Judicial Circuit 414 Court Street Arkadelphia, AR 71923 (870) 246-9868 FAX (888) 251-9536

Bryan Chesshir Prosecuting Attorney/9th West Judicial Circuit P.O. Box 158 Ashdown, AR 71582 (870) 845-5030 FAX (870) 845-0268

Thomas Deen Prosecuting Attorney/10th Judicial Circuit 506 South Main Street Monticello, AR 71655 (870) 367-9896 FAX (870) 367-9696

Robert Dittrich Prosecuting Attorney/11th East Judicial Circuit 305 S. College-P.O. Box 845 Stuttgart, AR 72160 (870) 673-3048 FAX (870) 673-4431

Kyle Hunter Prosecuting Attorney/11th West Judicial Circuit 101 West Barraque/P.O. Box 9090 Pine Bluff, AR 71611-9090 (870) 541-5387 FAX (870) 536-3613

Daniel Shue Prosecuting Attorney/12th Judicial Circuit 901 South B Street, Suite 209 Fort Smith, AR 72901 (479) 783-8976 FAX (479) 784-1551

Ian Vickery Prosecuting Attorney/13th Judicial Circuit 307 American Road/Room 114 El Dorado, AR 71730 (870) 864-1960 FAX (870) 864-1964

ARKANSAS PROSECUTING ATTORNEY'S

Ron Kincade Prosecuting Attorney/14th Judicial Circuit 301 East 6th Street, Suite 170 Mt. Home, AR 72653 (870) 425-2595 (870) 425-2596

Tom Tatum II Prosecuting Attorney/15th Judicial Circuit P.O. Box 1599 Dardanelle, AR 72833 (479) 495-4550 FAX (479) 495-7992

Don McSpadden Prosecuting Attorney/16th Judicial Circuit 368 East Main/Suite 300 P.O. Box 2051 Batesville, AR 72503 (870) 793-8825 FAX (870) 793-8870

Chris Raff Prosecuting Attorney/17th Judicial Circuit 411 North Spruce Searcy, AR 72143 (501) 279-6236 FAX (501) 279-2072

Steve Oliver Prosecuting Attorney/18th East Judicial Circuit 501 Ouachita Avenue Hot Springs, AR 71901 (501) 622-3720 FAX (501) 622-3797

Andy Riner Prosecuting Attorney/18th West Judicial Circuit P.O. Box 1721 Mena, AR 71953 (479) 394-1964 FAX (479) 394-6173 Tony Rogers Prosecuting Attorney/19th Judicial Circuit 202 N Springfield/ P.O. Box 536 Berryville, AR 72616 (479) 271-1030 FAX (479) 423-6624

Van Stone
Prosecuting Attorney/ 19th West Judicial Circuit
100 Northeast A Street
Bentonville, AR 72712
(479) 271-1030 FAX (479) 271-1073

Cody Hiland Prosecuting Attorney/ 20th Judicial Circuit P.O. Box 550 / 609 Locust Street Conway, AR 72033 (501) 450-4927 FAX (501) 450-7607

Mare McCune Prosecuting Attorney/ 21st Judicial Circuit 206 South 3rd Street Van Buren, AR 72956 (479) 474-5000 FAX (479) 471-3256

Ken Casady Prosecuting Attorney/22nd Judicial Circuit 102 S. Main/ Saline County Judicial Building Benton, AR 72015 (501) 315-7767 FAX (501) 315-3171

Chuck Graham
Prosecuting Attorney/23rd Judicial Circuit
301 North Center, Suite 301
Lonoke, AR 72086
(501) 676-2807 FAX (501) 676-3044

Cases Summitted to PA (16)	Declined by PA (7)	Charges Filed (5)	Pending (4)
Sexual Abuse/Rape (14)		Rape (2 Charges)	
Abuse (2)		Sexual Assault 1st Degree (3 Charges)	
Judicial District 2			
Cases Summitted to PA (45)	Declined by PA (22)	Charges Filed (16)	Pending (7)
Sexual Abuse/Rape (40)		Rape (4 Charges)	
Abuse (5)		Sexual Assault 2nd Degree (3 Charges)	
		Sexual Assault 4th Degree (5 Charges)	
-		Domestic Battery 3rd Degree (4 Charges)	
Judicial District 3			
Cases Summitted to PA (9)	Declined by PA (3)	Charges Filed (3)	Pending (3
Sexual Abuse/Rape (5)	, ,	Rape	
Abuse (4)		Domestic Battery (2 Charges)	
Judicial District 4 Cases Summitted to PA (21)	Declined by PA (9)	Charges Filed (5)	Pending (7
	Declined by FA (5)		T Chang (7)
Sexual Abuse/Rape (16) Abuse (5)		Rape (2 Charges) Sexual Assault 2nd Degree (2 Charges)	
Abuse (5)		Domestic Battery	
Judicial District 5			
Cases Summitted to PA (10)	Declined by PA (3)	Charges Filed (5)	Pending (2
Sexual Abuse/Rape (8)		Rape (2 Charges)	
Abuse (2)		Sexual Indecency with a Child	
		Sexual Assault 2nd Degree (2 Charges)	
Judicial District 6			
Cases Summitted to PA (26)	Declined by PA (11)	Charges Filed (7)	Pending (8
Sexual Abuse/Rape (18)		Rape (4 Charges)	
Physical Abuse (8)		Sexual Assault 2nd Degree (2 Charges)	
i ilysical Abase (b)		, , ,	5.0 1

Cases Summitted to PA (5)	Declined by PA (1)	Charges Filed (4)	Pending (0)
Sexual Abuse/Rape (3)		Rape (2 Charges)	
Physical Abuse (2)		Sexual Assault (2 Charges)	
Judicial District 8 S			
Cases Summitted to PA (6)	Declined by PA (2)	Charges Filed (1)	Pending (3)
Sexual Abuse/Rape (6)		Rape	
Judicial District 8 N			
Cases Summitted to PA (5)	Declined by PA (1)	Charges Filed (2)	Pending (2)
Sexual Abuse/Rape (4)		Rape	
		Sexual Indecency with a Child	
Judicial District 9 W			790
Cases Summitted to PA (15)	Declined by PA (5)	Charges Filed (6)	Pending (4
Sexual Abuse/Rape (12)		Rape (4 Charges)	
Physical Abuse (3)		Sexual Assault 1st Degree (2 Charges)	
Judicial District 9 E			
Cases Summitted to PA (4)	Declined by PA (0)	Charges Filed (4)	Pending (0)
Sexual Abuse/Rape (4)		Rape (3 Charges)	
Sexual Abuse/Rape (4)		Murder	
Judicial District 10			
Cases Summitted to PA (16)	Declined by PA (6)	Charges Filed (8)	Pending (2
Sexual Abuse/Rape (11)		Rape (3 Charges)	
Physical Abuse (5)		Sexual Assault 1st Degree (3 Charges)	
		Manufacturing Meth (2 Charges)	
Judicial District 11 W			
Cases Summitted to PA (14)	Declined by PA (8)	Charges Filed (5)	Pending (1
Sexual Abuse/Rape (10)		Rape (2 Charges)	
Abuse/Neglect (4)		Sexual Indecency with a Child	
		Domestic Battery 2nd Degree (2 Charges)	
Judicial District 11 E			
Cases Summitted to PA (4)	Declined by PA (3)	Charges Filed (1)	Pending (0)
Abuse/Neglect (1)		Domesti Battery 1st Degree	

Cases Summitted to PA (28)	Declined by PA (10)	Charges Filed (11)	Pending (7)
Sexual Abuse/Rape (23)		Rape (4 Charges)	
Physical Abuse (5)		Sexual Assult 1st Degree (2 Charges)	
		Endagering the Welfare of a Minor	
		Domestic Battery 2nd Degree (3 Charges)	
		Manufacturing Meth	
Judicial District 13			
Cases Summitted to PA (24)	Declined by PA (11)	Charges Filed (11)	Pending (2)
Sexual Abuse/Rape (21)		Rape (3 Charges)	
Physical Abuse (3)		Sexual Assault 2nd Degree (4 Charges)	
		Sexual Indecency with a Child (3 Charges)	
		Domestica Battery 1st Degree	
Judicial District 14			
Cases Summitted to PA (16)	Declined by PA (6)	Charges Filed (5)	Pending (5)
Sexual Abuse/Rape (9)		Rape	
Physical Abuse (7)		Sexual Assault 2nd Degree (3 Charges)	300
		Child Pornography	
Judicial District 15			
Cases Summitted to PA (11)	Declined by PA (5)	Charges Filed (3)	Pending (3)
Sexual Abuse/Rape (6)		Rape (2 Charges)	
Physical Abuse (4)		Domestica Battery 1st Degree	
Judicial District 16			
Cases Summitted to PA (19)	Declined by PA (8)	Charges Filed (6)	Pending (5)
Sexual Abuse/Rape (12)		Rape (2 Charges)	
Physical Abuse (7)		Sexual Indecency with a Child (3 Charges)	
		Domestic Battery 2nd Degree	
Judicial District 17	yeur en		
Cases Summitted to PA (12)	Declined by PA (4)	Charges Filed (6)	Pending (2)
Sexual Abuse (10)		Rape (3 Charges)	
Abuse (2)		Sexual Assault 4th Degree (3 Charges)	
Judicial District 18 E			
Cases Summitted to PA (26)	Declined by PA (13)	Charges Filed (8)	Pending (5)
Sexual Abuse/Rape (18)		Rape (4 Charges)	
Physical Abuse (8)		Sexual Indecency with a Child (2 Charges)	
		1st Degree Murder	
· · · · · · · · · · · · · · · · · · ·	And the second s		

Judicial District 18 W			
Cases Summitted to PA (5)	Declined by PA (1)	Charges Filed (3)	Pending (1)
Sexual Abuse/Rape (4)		Sexual Assault 2nd Degree	
Physical Abuse (1)		Sexual Indecency with a Child	
		Domestic Battery 2nd Degree	
Judicial District 19 W			
Cases Summitted to PA (6)	Declined by PA (2)	Charges Filed (2)	Pending (2
Sexual Abuse/Rape (4)		Rape	
Physical Abuse (2)		Sexual Assault 4th Degree	

Cases Summitted to PA (24)	Declined by PA (11)	Charges Filed (7)	Pending (6)
Sexual Abuse/Rape (17)		Rape (4 Charges)	
Abuse (7)		Sexual Assault 2nd Degree	
		Endangering the Welfare of a Minor	
300 (2007) A 320 (2007)		Domestic Battery	
Judicial District 20			
Cases Summitted to PA (29)	Declined by PA (11)	Charges Filed (12)	Pending (6
Sexual Abuse/Rape (17)		Rape (4 Charges)	
Abuse (12)		Sexual Assalt 2nd Degree (3 Charges	
		Domestic Battery 2nd Degree (4 Charges)	
		Possession of Cocaine	
Judicial District 21			
Cases Summitted to PA (12)	Declined by PA (4)	Charges Filed (4)	Pending (4
Sexual Abuse (8)		Rape (2 Charges)	
Physical Abuse (4)		Sexual Indecency with a Child	
		Domestic Battery 2nd Degree	
Judicial District 22			
Cases Summitted to PA (18)	Declined by PA (7)	Charges Filed (6)	Pending (5
Sexual Abuse (14)		Rape (2 Charges)	
Abuse (4)		Sexual Assult 2nd Degree (2 Charges)	
		Domestic Battery 1st Degree	
		Manufacturing Meth	1
Judicial District 23			
Cases Summitted to PA (20)	Declined by PA (9)	Charges Filed (10)	Pending (1
Sexual Abuse/Rape (14)		Rape (3 Charges)	
Abuse (6)		Endangering the Welfare of a Minor	
		Domestic Battery 2nd Degree (2 Charges)	
		Possession of Meth (2 Charges)	75000000
	 	Child Pornography (2 Charges)	

OCTOBER-DECEMBER 2015

Total Cases Sumitted:

446

Total Charges Declined: 183

41%

Total Charges Filed

166

37%

Total Cases Pending:

97

22%

NOTE: The standard for submitting cases to Prosecuting Attorneys is different than the standard used to determine what cases will actually be prosecuted. The decision to submit a case is made using a preponderance of the evidence standard, the same as is used in civil cases. The decision to actually charge criminally is made using a beyond a reasonable doubt standard; an evaluation which requires significantly more probative evidence than any other standard of proof used in the law.