

Oversight Report Major Ron Stayton Crimes Against Children Division

(JANUARY - MARCH 2016)

Introduction

This report shows the performance of the Arkansas State Police's Crimes Against Children Division (CACD) in the *third quarter* of the Fiscal year 2016.

The CACD is evaluated on six (6) performance indicators of compliance, which were developed during the Angela R. lawsuit in Federal Court in the 1990's. Also, the indicators are a part of the oversight of the agreement with the Arkansas Department of Human Services – Division of Children and Family Services (DCFS).

- ✓ Indicator 01b The alleged victim(s) in Priority I reports is seen by an investigator within 24 hours.
- ✓ Indicator o2b The alleged victim(s) in Priority II reports is seen by an investigator within 72 hours.
- \checkmark Indicator o3b All children in the home are seen during the investigation.
- ✓ Indicator 04b The victim is interviewed/observed outside the presence of the offender.
- $\checkmark \;$ Indicator o5b Parents/Caretakers are interviewed in all investigations.
- ✓ Indicator o6b Investigations are concluded within 45 days of receipt of the allegation.

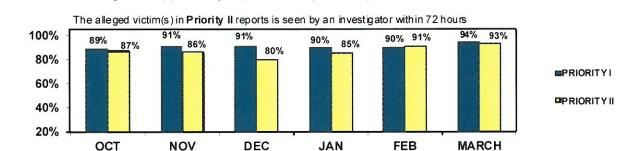
This report presents the Crimes Against Children Division's compliance rate with each of the performance indicators, followed by the individual sections' activity. The self-monitored areas are included in the appropriate section; if not previously presented in the performance indicator information.

Compliance Rates

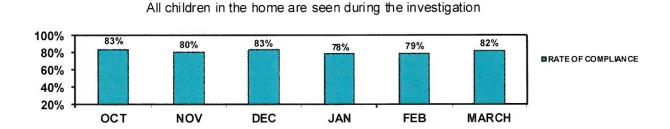
By agreement with the Department of Human Services, the Crimes Against Children Division is required to meet a minimum of 85% compliance in each Performance Indicator. The compliance rates reported here are from the monthly Compliance Outcome Report (COR) published by the Division of Children and Family Services.

Performance Indicators 1b and 2b require that victim children are seen within 24 hours in a Priority I and 72 hours in a Priority II allegation, respectively.

The alleged victim(s) in Priority I reports is seen by an investigator within 24 hours

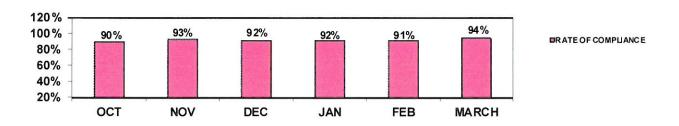


Performance indicators 3b – All children in the home are seen during the investigation.



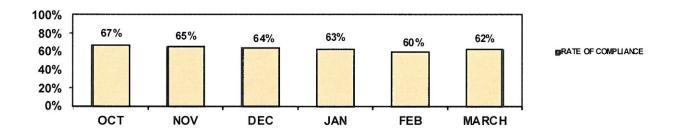
Performance indicator 4b – The child is interviewed (non-verbal children observed) outside the presence of the alleged offender.

The victim is interviewed/oberserved outside the presence of the offender

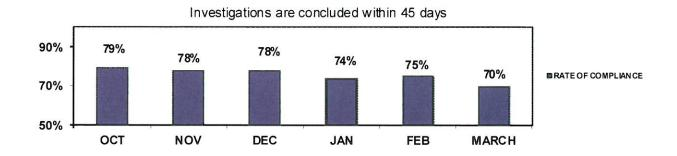


Performance indicators 5b - Parents/Caretakers are interviewed in all cases.

Parents/Caretakers are interviewed in all investigations



Performance indicator 6b – Investigations completed within 45 days of receipt.



Child Abuse Hotline

Hotline activity during the *three* (3) months:

| | <u>Calls</u> | Reports |
|----------|-----------------|-----------------|
| | Received | Accepted |
| January | 4,984 | 2,489 |
| February | 5,608 | 2,873 |
| March | <u>5,677</u> | <u>2,910</u> |
| Total | 16,269 | 8,272 |

The Hotline dispatched 1,603 *Priority I* cases for investigation by the **CACD** during the three-month period, while **DCFS** was assigned 6,669 *Priority II* cases.

Investigation Section

As demonstrated in the chart, the 'true' rate averaged 38% for the months of January, February and March.

| <u>Month</u> | Opened | Closed | <u>True</u> | Sub Rate | Total Active | Active >45 |
|--------------|---------------|--------|-------------|------------|---------------------|-------------|
| January | 479 | 471 | 155 | 33% | 834 | 89 |
| February | 547 | 380 | 164 | 43% | 917 | 83 |
| March | <u>577</u> | 450 | <u>171</u> | <u>38%</u> | 1,108 | <u> 101</u> |
| Total | 1,603 | 1,301 | 490 | 38% | 2,859 | 273 |

When a Priority I allegation is received, local law enforcement is notified. The local agency has the option of conducting the investigation independently or jointly with CACD, or declining involvement at that point. If local authorities decline to investigate and if the CACD investigator finds sufficient information to suspect that a serious crime has occurred, the investigator shall contact the State Police Criminal Investigation Division (CID) and request that a criminal investigation be conducted.

SECTION II

CRIMES AGAINST CHILDREN DIVISION

SEVERE PHYSICAL & SEXUAL ABUSE ALLEGATIONS REPORTED BY TYPE & CIVILIAN INVESTIGATORS' ACTIVITIES

QUARTERLY REPORT

JANUARY – MARCH 2016

| Attorney Ad Litem | 41 |
|--|-------|
| CACD Employee | 90 |
| CASA/Volunteer | 16 |
| Child Advocacy/Child Saftey Center Employee | 76 |
| Child Care Worker or Foster Care Worker | 19 |
| Clergy | 27 |
| Contracted DHS Employee | 0 |
| Counselor/Therapist | 9 |
| Coroner / Medical Examiner | 9 |
| Court Personnel | 1209 |
| Day Care Provider | 169 |
| Dental Hygienst | 1 |
| Dentist | 0 |
| DHS Employee | 443 |
| Domestic Abuse Advocate | 16 |
| Domestic Violence Shelter Employee/Volunteer | 8 |
| FINS Officer | 19 |
| Foster Parent | 41 |
| Hospital Personnel | 186 |
| Judge | 2 |
| Juvenille Probation Officer | 99 |
| Law Enforcement | 1815 |
| Mental Health Professional | 385 |
| Nurse/Other Medical Professional | 695 |
| Physician | 57 |
| Prosecuting Attorney | 6 |
| Rape Crisis Advocate | 4 |
| Resident Intern | 4 |
| School | 866 |
| School Counselor | 1339 |
| School Official | 413 |
| Teacher | 842 |
| Social Worker | 568 |
| Surgeon | 0 |
| Victim Assistance Professional | 23 |
| Victim/Witness Coordinator | 10 |
| MANDATED REPORTERS | 9,507 |

Of the 9,507 reports called into the hotline by mandated reporters, between 01/01/2016 and 03/31/2016, 5,284 (56%) were accepted for an investigation while another 743 (8%) were accepted for differential response.

ASP-CACD JANUARY - MARCH 2016

| COUNTY | CASES ASSIGNED | ESTIMATED POPULATION (US Census Bureau 2015) |
|--------------|----------------|---|
| Arkansas | 10 | 18,594 |
| Ashley | 5 | 20,948 |
| Baxter | 18 | 40,857 |
| Benton | 129 | 242,321 |
| Boone | 25 | 37,196 |
| Bradley | 4 | 11,148 |
| Calhoun | 3 | 5,202 |
| Carroll | 19 | 27,744 |
| Chicot | 8 | 11,180 |
| Clark | 13 | 22,576 |
| Clay | 7 | 15,118 |
| Cleburne | 14 | 25,634 |
| Cleveland | 4 | 8,449 |
| Columbia | 13 | 23,933 |
| Conway | 10 | 21,083 |
| Craighead | 58 | 102,518 |
| Crawford | 34 | 61,697 |
| Crittenden | 23 | 49,548 |
| Cross | 5 | 17,227 |
| Dallas | 11 | 7,755 |
| Desha | 6 | 12,264 |
| Drew | 8 | 18,622 |
| Faulkner | 36 | 120,768 |
| Franklin | 9 | 17,805 |
| Fulton | 5 | 12,125 |
| Garland | 59 | 97,322 |
| Grant | 10 | 18,144 |
| Greene | 41 | 43,694 |
| Hempstead | 21 | 22,327 |
| Hot Spring | 15 | 33,368 |
| Howard | 9 | 13,500 |
| Independence | 23 | 36,959 |
| Izard | 18 | 13,486 |
| Jackson | 7 | 17,534 |
| Jefferson | 38 | 72,297 |
| Johnson | 20 | 26,005 |
| Lafayette | 2 | 7,111 |
| Lawrence | 9 | 16,931 |
| Lee | | 9,860 |
| Lincoln | 5 | 13,970 |
| Little River | 10 | 12,532 |

ASP-CACD JANUARY - MARCH 2016

| COUNTY | CASES ASSIGNED | ESTIMATED POPULATION (US Census 2015) |
|-------------|----------------|---------------------------------------|
| Logan | 7 | 21,958 |
| Lonoke | 43 | 71,557 |
| Madison | 8 | 15,740 |
| Marion | 4 | 16,367 |
| Miller | 23 | 43,428 |
| Mississippi | 30 | 44,235 |
| Monroe | 2 | 7,582 |
| Montgomery | 6 | 9,082 |
| Nevada | 4 | 8,723 |
| Newton | 2 | 7,904 |
| Ouachita | 14 | 24,828 |
| Perry | 4 | 10,245 |
| Phillips | 17 | 19,930 |
| Pike | 7 | 11,024 |
| Poinsett | 12 | 24,246 |
| Polk | 14 | 20,225 |
| Pope | 24 | 63,201 |
| Prairie | 2 | 8,304 |
| Pulaski | 203 | 392,702 |
| Randolph | 15 | 17,571 |
| St. Francis | 17 | 26,899 |
| Saline | 53 | 115,719 |
| Scott | 6 | 10,693 |
| Searcy | 4 | 7,929 |
| Sebastian | 83 | 126,776 |
| Sevier | 8 | 17,426 |
| Sharp | 10 | 16,906 |
| Stone | 7 | 12,494 |
| Union | 13 | 40,227 |
| Van Buren | 12 | 16,851 |
| Washington | 122 | 220,792 |
| White | 42 | 78,592 |
| Woodruff | 2 | 6,910 |
| Yell | 10 | 21,951 |
| TOTAL | 1,603 | |

ABUSE ALLEGATIONS REPORTED BY TYPE

| JANUARY 2016 | | FEBRUARY 2016 | | MARCH 2016 | |
|-----------------------------------|---------------|-----------------------------------|---------------|-----------------------------------|---------------|
| Allegation Title | # Reported | Allegation Title | # Reported | Allegation Title | # Reported |
| Bruises, Cuts & Welts | 16 | Bruises, Cuts & Welts | 16 | Bruises, Cuts & Welts | 18 |
| Abuse with a Deadly Weapon | 4 | Abuse with a Deadly Weapon | 4 | Abuse with a Deadly Weapon | 6 |
| Bone Fractures | 7 | Bone Fractures | 13 | Bone Fractures | 14 |
| Brain Damage/Skull Fracture | 4 | Brain Damage/Skull Fracture | 5 | Brain Damage/Skull Fracture | 3 |
| Burns/Scalding | 16 | Burns/Scalding | 12 | Burns/Scalding | 24 |
| Failure to Protect/Thrive | 25/1 | Failure to Protect/Thrive | 20/0 | Failure to Protect/Thrive | 23/1 |
| Immersion/DEATH | 2/7 | Immersion/DEATH | 1/6 | Immersion/DEATH | 3/6 |
| Indecent Exposure | 18 | Indecent Exposure | 23 | Indecent Exposure | 15 |
| Internal Injuries | 5 | Internal Injuries | 1 | Internal Injuries | 0 |
| Juvenile Aggressor | 33 | Juvenile Aggressor | 28 | Juvenile Aggressor | 33 |
| Malnutrition | 0 | Malnutrition | 0 | Malnutrition | 0 |
| Medical Neglect of Dis. Infant | 1 | Medical Neglect of Dis. Infant | 0 | Medical Neglect of Dis. Infant | 0 |
| Oral Sex/Mental Injury | 24/4 | Oral Sex/Mental Injury | 33/2 | Oral Sex/Mental Injury | 32/1 |
| Poison/Noxious | 7 | Poison/Noxious | 3 | Poison/Noxious | 4 |
| Pornography | 11 | Pornography | 16 | Pornography | 13 |
| Sexual Contact | 246 | Sexual Contact | 300 | Sexual Contact | 340 |
| Sexual Exploitation | 16 | Sexual Exploitation | 10 | Sexual Exploitation | 24 |
| Sexual Penetration | 97 | Sexual Penetration | 117 | Sexual Penetration | 126 |
| Sexual Solicitation/Voyeurism | 10/4 | Sexual Solicitation/Voyeurism | 5/6 | Sexual Solicitation/Voyeurism | 4/6 |
| Subdural Hematoma | 0 | Subdural Hematoma | 5 | Subdural Hematoma | 2 |
| Suffocation | 25 | Suffocation | 16 | Suffocation | 24 |
| Threat of Harm | 21 | Threat of Harm | 21 | Threat of Harm | 20 |
| Total for Month | 604 | Total for Month | 663 | Total for Month | 742 |

SECTION III

CRIMES AGAINST CHILDREN DIVISION

ALLEGATION TYPES AND ALLEGED VICTIM CHILDREN &

IDENTIFIED ALLEGED OFFENDER RELATIONSHIPS WITH ALLEGED VICTIM CHILDREN

JANUARY - MARCH 2016

Alle Victi illdri at w Ditec III Ri als ti rere apter Inversion JANUARY - MARCH 2016 f the gati ypes ACD Ikdo

| ALLEGATION TYPE | Number of Referrals in which Allegation was Cited | Percentage (%) of All Referrals in which Allegation was Cited | Total Alleged Victim Children Involved in Allegation | 0 to 1 Years | % | 2 to 5 Years | % | 6 to 9 Years | % | 10 to 13 Years | % | 14 Years and Older | % | Age Uknown | % |
|--------------------------------------|---|---|--|--------------|-------|--------------|------|--------------|------|-------------------|------|-----------------------|------|---------------|-------|
| Sexual Contact | 836 | 64.2 | 900 | 8 | 0.008 | 173 | 0.19 | 153 | 0.17 | 212 | 0.23 | 342 | 0.38 | 12 | 0.01 |
| Sexual Penetration | 396 | 30.4 | 414 | 3 | 0.007 | 25 | 0.14 | 25 | 0.13 | 85 | 0.2 | 206 | 0.5 | 8 | 0.02 |
| Oral Sex | 128 | 8.6 | 129 | 1 | 0.007 | 21 | 0.16 | 25 | 0.19 | 29 | 0.22 | 52 | 0.4 | 1 | 0.001 |
| Sexual Exploitation | 46 | 3.5 | 54 | 1 | 0.018 | 5 | 60.0 | 10 | 0.18 | 6 | 0.17 | 28 | 0.52 | 1 | 0.018 |
| Indecent Exposure | 58 | 4.5 | 65 | 0 | 0 | 13 | 0.2 | 19 | 0.29 | 15 | 0.23 | 15 | 0.23 | 3 | 0.46 |
| Voyerisum | 18 | 1.4 | 21 | 0 | 0 | 0 | 0 | ю | 0.14 | 11 | 0.52 | 7 | 0.3 | 0 | 0 |
| Live Sex Acts/Pornography (Exposure) | 40 | 3.1 | 52 | 0 | 0 | ∞ | 0.15 | 13 | 0.25 | 17 | 0.33 | 6 | 0.17 | 5 | 0.09 |
| Live Sex Acts/Pornography (Forcing) | 5 | 0.4 | 13 | 0 | 0 | 2 | 0.15 | 9 | 0.46 | 4 | 0.31 | н | 0.07 | 0 | 0 |
| Total of Victim's by Age | | 12 | | 13 | | 6/2 | | 284 | | 382 | | 099 | | 30 | |
| | | | 4.36 34.1 | | , | |] , | | | | | | | | |

*Multiple Allegations Can Be Cited for Each Referral

reak nof den' Rel ship it Al 10th irs h vith ged nCh in, b gat ype

JANUARY - MARCH 2016

| ALLEGATION TYPE | Total Number of Relationship Types Cited for Allegation | Type of Relationship that Offender Has with Alleged Victim(s) | Number of Referrals in which Relationship Type was Identified | 0 to 9 Years | 10 to 19 Years | 20 to 29 Years | 30 to 39 Years | 40 to 49 Years | 50 to 59 Years | 60 to 69 Years | 70 and Older | Unknown |
|-----------------|--|---|--|-----------------|-------------------|-------------------|-------------------|-------------------|-------------------|-------------------|-----------------|---------|
| Sexual Contact | 806 | Mother | 15 | 0 | 0 | 1 | 10 | 2 | 0 | 0 | 0 | 2 |
| | | Father | 125 | 0 | 0 | 22 | 53 | 29 | 13 | 2 | 0 | 9 |
| | | No Relation | 290 | 2 | 121 | 49 | 32 | 16 | 11 | 6 | 2 | 48 |
| | | Brother | 89 | 2 | 43 | 17 | 7 | 1 | 0 | 0 | 0 | 3 |
| | | Sister | 4 | 0 | 3 | 0 | 0 | 0 | 0 | 0 | 0 | 1 |
| | | Unknown | 42 | 0 | 5 | 2 | 0 | 2 | 0 | 0 | 0 | 33 |
| | | Cousin | 28 | 0 | 72 | 19 | 1 | 1 | 1 | 1 | 0 | 8 |
| | | Grandparent | 47 | 0 | 0 | 0 | 0 | 5 | 14 | 11 | 6 | 8 |
| | | No Selection | 17 | 0 | 2 | 2 | 7 | 0 | 0 | 0 | 1 | 10 |
| | Š. | Live-in/Significant Other | 35 | 0 | 3 | 10 | 11 | 1 | 3 | 1 | 0 | 9 |
| | | Other Relative | 6 | 0 | 1 | 0 | 8 | 3 | 0 | 0 | 1 | 1 |
| | | Friend | 40 | 0 | 30 | 4 | 3 | 1 | 0 | 0 | 0 | 2 |
| | | Great Grandparent | 4 | 0 | 0 | 0 | 0 | 0 | 0 | 2 | 2 | 0 |
| | | Aunt/Uncle | 92 | 0 | 16 | 11 | 14 | 7 | 7 | 0 | 0 | 10 |
| | | StepFather | 51 | 0 | 0 | 9 | 21 | 14 | 9 | 1 | 0 | 3 |
| | | Guardian | 1 | 0 | 0 | 0 | 0 | 1 | 0 | 0 | 0 | 0 |
| | | Neighbor | 19 | 0 | 9 | 3 | 1 | 0 | 1 | 2 | 4 | 2 |
| | | StepMother | 1 | 0 | 0 | 0 | 1 | 0 | 0 | 0 | 0 | 0 |
| | | Staff Person | 4 | 0 | 0 | 1 | 3 | 0 | 0 | 0 | 0 | 0 |
| | | Teacher | 12 | 0 | 0 | 3 | 8 | 3 | 1 | 0 | 0 | 2 |
| | | Foster Father | 1 | 0 | 0 | 0 | 1 | 0 | 0 | 0 | 0 | 0 |

ype egat m Cl 3n, t 3ed at Al __ 1 Of __ ars h __ with JANUARY - MARCH 2016 ıshi n of den I Rel real

| ALLEGATION TYPE | Total Number of Relationship Types Cited for Allegation | Type of Relationship that Offender Has with Alleged Victim(s) | Number of Referrals in which Relationship Type was Identified | 0 to 9 Years | 10 to 19 Years | 20 to 29 Years | 30 to 39 Years | 40 to 49 Years | 50 to 59 Years | 60 to 69 Years | 70 and Older | Unknown |
|--------------------|--|---|--|-----------------|-------------------|-------------------|-------------------|-------------------|-------------------|-------------------|-----------------|---------|
| Sexual Penetration | 425 | Mother | 1 | 0 | 0 | 0 | 1 | 0 | 0 | 0 | 0 | 0 |
| | | Father | 49 | 0 | 0 | 7 | 20 | 13 | 5 | Н | 0 | 3 |
| | | No Relation | 160 | 0 | 29 | 34 | 13 | 9 | 2 | m | 1 | 34 |
| | | Brother | 33 | 1 | 18 | 10 | 1 | 1 | 0 | 0 | 0 | 2 |
| | | Sister | 1 | 0 | 0 | 0 | 0 | 0 | 0 | 0 | 0 | 1 |
| | | Unknown | 18 | 0 | 1 | 2 | 0 | 1 | 0 | 0 | 0 | 14 |
| | | Cousin | 21 | 0 | 7 | 6 | 1 | 0 | 0 | 0 | 0 | 4 |
| | | Grandparent | 19 | 0 | 0 | 0 | 0 | 3 | 5 | 4 | 5 | 2 |
| | | No Selection | 10 | 0 | 0 | 2 | 0 | 0 | 0 | 0 | 0 | 8 |
| | | Live-in/Significant Other | 18 | 0 | 3 | 2 | 4 | 0 | 1 | П | 0 | 2 |
| | | Friend | 25 | 0 | 17 | 8 | 3 | 0 | 0 | 0 | 0 | 2 |
| | | Aunt/Uncle | 33 | 0 | 7 | 8 | 9 | 1 | 4 | 0 | 0 | 7 |
| | | Staff Person | 2 | 0 | 0 | 1 | 1 | 0 | 0 | 0 | 0 | 0 |
| | | StepFather | 17 | 0 | 0 | 3 | 9 | 5 | 2 | 1 | 0 | 0 |
| | | Neighbor | 8 | 0 | 2 | 3 | 1 | 0 | 0 | 0 | 1 | 1 |
| | | Teacher | 2 | 0 | 0 | 0 | 2 | 0 | 0 | 0 | 0 | 0 |
| | | Day Care | 1 | 0 | 0 | 0 | 0 | 1 | 0 | 0 | 0 | 0 |
| | | Guardian | 1 | 0 | 0 | 0 | 0 | 1 | 0 | 0 | 0 | 0 |
| | | Other Relative | 4 | 0 | 0 | 0 | 2 | 1 | 0 | 0 | 0 | 1 |
| | | Great Grandparent | 2 | 0 | 0 | 0 | 0 | 0 | 0 | 0 | 2 | 0 |

| ype | |
|-------|-----------------|
| egat | |
| in, b | |
| J) L | |
| ged | |
| with | 16 |
| ırs h | RY - MARCH 2016 |
| 10H | UARY - M |
| ıt Al | JANI |
| ıshiç | |
| Rel | |
| den | |
| n of | |
| reak | |

| ALLEGATION TYPE | Total Number of Relationship Types Cited for Allegation | Type of Relationship that Offender Has with Alleged Victim(s) | Number of Referrals in which Relationship Type was Identified | 0 to 9 Years | 10 to 19 Years | 20 to 29 Years | 30 to 39 Years | 40 to 49 Years | 50 to 59 Years | 60 to 69 Years | 70 and Older | Unknown |
|-----------------|--|---|--|-----------------|-------------------|-------------------|-------------------|-------------------|-------------------|-------------------|-----------------|---------|
| Sex (Oral) | 131 | Mother | 8 | 0 | 0 | 1 | 2 | 0 | 0 | 0 | 0 | 0 |
| | | Father | 16 | 0 | 0 | 2 | 5 | 9 | 3 | 0 | 0 | 0 |
| | | No Relation | 47 | 0 | 25 | 6 | 3 | 4 | 2 | 1 | 0 | 3 |
| | | Brother | 11 | 0 | 7 | 2 | 2 | 0 | 0 | 0 | 0 | 0 |
| | | Friend | 4 | 0 | 8 | 1 | 0 | 0 | 0 | 0 | 0 | 0 |
| | | Unknown | 9 | 0 | 3 | 1 | 0 | 0 | 0 | 0 | 0 | 2 |
| | | Cousin | 7 | 0 | 1 | 4 | 1 | 0 | 0 | 0 | 0 | 1 |
| | | Aunt/Uncle | 11 | 0 | 9 | 1 | 2 | 1 | 0 | 0 | 0 | 1 |
| | | Grandparent | 8 | 0 | 0 | 0 | 0 | 2 | 2 | 2 | 1 | 1 |
| | | No Selection | 2 | 0 | 1 | 0 | 0 | 0 | 0 | 0 | 0 | 1 |
| | | Live-in/Significant Other | 1 | 0 | 0 | 0 | 1 | 0 | 0 | 0 | 0 | 0 |
| | | Stepfather | 8 | 0 | 0 | 2 | 2 | 3 | 1 | 0 | 0 | 0 |
| | | Teacher | 2 | 0 | 0 | 0 | 1 | 1 | 0 | 0 | 0 | 0 |
| | | Staff Person (Institution/Facility) | 2 | 0 | 0 | 1 | 1 | 0 | 0 | 0 | 0 | 0 |
| | | Neighbor | 3 | 0 | 1 | 1 | 0 | 0 | 0 | 0 | 1 | 0 |

ווו רו יוו' ג באמו אאה Sea JANUARY - MARCH 2016 liusi real nor den ikei

| ALLEGATION TYPE | Total Number of Relationship Types Cited for | Type of Relationship that Offender Has with Alleged Victim(s) | Number of Referrals in which Relationship Type | 0 to 9 Years | 10 to 19 Years | 20 to 29 Years | 30 to 39 Years | 40 to 49 Years | 50 to 59 Years | 60 to 69 Years | 70 and Older | Unknown |
|---------------------|--|---|--|-----------------|-------------------|-------------------|-------------------|-------------------|-------------------|-------------------|-----------------|---------|
| | oneganon | | 531111111111111111111111111111111111111 | | | | | | | | | |
| Sexual Exploitation | 49 | Mother | 7 | 0 | 0 | 2 | 4 | 1 | 0 | 0 | 0 | 0 |
| | | Father | 9 | 0 | 0 | 0 | 1 | 1 | 8 | 0 | 1 | 0 |
| | | No Relation | 10 | 0 | 3 | 3 | 3 | 0 | 0 | 0 | 0 | 1 |
| | | Aunt/Uncle | 3 | 0 | 0 | 0 | 2 | 0 | 1 | 0 | 0 | 0 |
| | | Unknown | 2 | 0 | 0 | 0 | 0 | 0 | 0 | 0 | 0 | 2 |
| | | Grandparent | 1 | 0 | 0 | 0 | 0 | 0 | 0 | 0 | 0 | 1 |
| | | Live-in/Significant Other | 3 | 0 | 0 | 0 | 2 | 0 | 1 | 0 | 0 | 0 |
| | | Teacher | 2 | 0 | 0 | 0 | 1 | 0 | 1 | 0 | 0 | 0 |
| | | Stepfather | 4 | 0 | 0 | 0 | 4 | 0 | 0 | 0 | 0 | 0 |
| | | No Selection | 3 | 0 | 0 | 0 | 0 | 0 | 0 | 0 | 0 | 3 |
| | | Stepmother | 2 | 0 | 0 | 1 | 1 | 0 | 0 | 0 | 0 | 0 |
| | | Cousin | 1 | 0 | 0 | 0 | 0 | 0 | 0 | 0 | 0 | 1 |
| | | Guardian | 1 | 0 | 0 | 0 | 0 | 1 | 0 | 0 | 0 | 0 |
| | | Neighbor | 1 | 0 | 0 | 0 | 0 | 0 | 1 | 0 | 0 | 0 |
| | | Other Relative | 1 | 0 | 1 | 0 | 0 | 0 | 0 | 0 | 0 | 0 |
| | | Sister | 1 | 0 | 1 | 0 | 0 | 0 | 0 | 0 | 0 | 0 |
| | | Staff Person | 1 | 0 | 0 | 0 | 0 | 0 | 0 | 1 | 0 | 0 |

Туре ega 3n, k E C ged with JANUARY - MARCH 2016 ars h 000 at Al ıshi 1 Re den n of

real

Unknown Unknown Н 70 and Older 70 and Older 60 to 69 60 to 69 Years Years Н Н 50 to 59 50 to 59 Years Years 40 to 49 40 to 49 Years Years Н 30 to 39 30 to 39 Years Years \vdash 20 to 29 20 to 29 Years Years Н 10 to 19 Years 10 to 19 Years ∞ m Н \vdash Years 0 to 9 Years 0 to 9 Referrals in which Relationship Type Referrals in which Relationship Type was Identified was Identified Live in/Significant Other Type of Relationship that Offender Has with Alleged Offender Has with Alleged Type of Relationship that Other Relative Grandparent Foster Father No Selection No Relation Grandparent Stepmother Aunt/Uncle Stepmother Aunt/Uncle No Relation Neighbor Stepfather Victim(s) Unknown Victim(s) Stepfather Mother Brother Cousin Father Father Relationship Types Cited for Fotal Number of **Fotal Number of** Types Cited for Relationship Allegation Allegation Indecent Exposure ALLEGATION TYPE ALLEGATION TYPE Voyeurism

den IRel iship at Al 10f ars h with ged m Cl ... an, k ... egal Type JANUARY - MARCH 2016 n of real

| ALLEGATION TYPE Typ | Total Number of Relationship Types Cited for Allegation | Type of Relationship that Offender Has with Alleged Victim(s) | Number of Referrals in which Relationship Type was Identified | 0 to 9 Years | 10 to 19 Years | 20 to 29 Years | 30 to 39 Years | 40 to 49 Years | 50 to 59 Years | 60 to 69 Years | 70 and Older | Unknown |
|---|--|---|--|-----------------|-------------------|-------------------|-------------------|-------------------|-------------------|-------------------|-----------------|---------|
| Pornography/Exposure to Live Sex Act | 43 | Mother | 2 | 0 | 0 | 2 | 2 | 0 | 0 | 0 | 0 | 1 |
| | | Father | 12 | 0 | 0 | 1 | 8 | 1 | 1 | 0 | 0 | 1 |
| | | No Relation | 2 | 0 | 1 | 1 | 1 | 0 | 1 | 1 | 0 | 0 |
| | | Brother | 1 | 0 | 0 | 0 | 1 | 0 | 0 | 0 | 0 | 0 |
| | | Aunt/Uncle | 5 | 0 | 1 | 1 | 2 | 0 | 0 | 1 | 0 | 0 |
| | | Stepfather | 1 | 0 | 0 | 0 | 1 | 0 | 0 | 0 | 0 | 0 |
| | | Friend | 9 | 0 | 9 | 0 | 0 | 0 | 0 | 0 | 0 | 0 |
| | | Live-in/Significant Other | 3 | 0 | 0 | 0 | 0 | 2 | 0 | 0 | 0 | 1 |
| | | Grandparent | 1 | 0 | 0 | 0 | 0 | 1 | 0 | 0 | 0 | 0 |
| | | Staff Person | 1 | 0 | 0 | 1 | 0 | 0 | 0 | 0 | 0 | 0 |
| | | Cousin | 1 | 0 | 1 | 0 | 0 | 0 | 0 | 0 | 0 | 0 |
| | | Teacher | 1 | 0 | 0 | 0 | 1 | 0 | 0 | 0 | 0 | 0 |
| | | Other Relative | 1 | 0 | 0 | 0 | 0 | 0 | 0 | 1 | 0 | 0 |

SECTION IV

CRIMES AGAINST CHILDREN DIVISION

CASES SUBMITTED TO PROSECUTING ATTORNEY

JANUARY - MARCH 2016

ARKANSAS PROSECUTING ATTORNEY'S

Fletcher Long Prosecuting Attorney/1st Judicial Circuit 313 S. Izard Street-P.O. Box 365 Forrest City, AR 72335 (870) 261-1747 FAX (870) 261-1742

Scott Ellington Prosecuting Attorney/2nd Judicial Circuit 511 Union Street, Suite 342 Jonesboro, AR 72401 (870) 972-4779 FAX (870) 972-1700

Henry H. Boyce Prosecuting Attorney/3rd Judicial Circuit Jackson County Courthouse 208 Main Street Suite 31 Newport, AR 72112 (870) 523-7428 FAX (870)523-7433

John Threet Prosecuting Attorney/4th Judicial Circuit 280 North College, Suite 301 Fayetteville, AR 72701 (479) 444-1570 FAX (479) 444-1594

David Gibbons
Prosecuting Attorney/5th Judicial Circuit
100 W. Main Street-4th floor
Russellville, AR 72801
(479) 968-8600 FAX (479) 967-1086

Larry Jegley Prosecuting Attorney/6th Judicial Circuit 224 South Spring Street Little Rock, AR 72201 (501) 340-8000 FAX (501) 340-8049

Stephen Shirron Prosecuting Attorney/7th Judicial Circuit 215 E. Highland, Suite 4 Malvern, AR 72140 (870) 337-1468 FAX (870) 337-9441

Christy McQueen Prosecuting Attorney/8th North Judicial Circuit P.O. Box 1216 Hope, AR 71802-1216 (870) 777-0900 FAX (870) 722-2904 Carlton Jones Prosecuting Attorney/8th South Judicial Circuit 412 Laurel Ave. #6 Texarkana, AR 71854 (870) 774-1002 FAX (870) 772-9315

Blake Batson Prosecuting Attorney/9th East Judicial Circuit 414 Court Street Arkadelphia, AR 71923 (870) 246-9868 FAX (888) 251-9536

Bryan Chesshir Prosecuting Attorney/9th West Judicial Circuit P.O. Box 158 Ashdown, AR 71582 (870) 845-5030 FAX (870) 845-0268

Thomas Deen Prosecuting Attorney/10th Judicial Circuit 506 South Main Street Monticello, AR 71655 (870) 367-9896 FAX (870) 367-9696

Robert Dittrich Prosecuting Attorney/11th East Judicial Circuit 305 S. College-P.O. Box 845 Stuttgart, AR 72160 (870) 673-3048 FAX (870) 673-4431

Kyle Hunter Prosecuting Attorney/11th West Judicial Circuit 101 West Barraque/P.O. Box 9090 Pine Bluff, AR 71611-9090 (870) 541-5387 FAX (870) 536-3613

Daniel Shue Prosecuting Attorney/12th Judicial Circuit 901 South B Street, Suite 209 Fort Smith, AR 72901 (479) 783-8976 FAX (479) 784-1551

Ian Vickery
Prosecuting Attorney/13th Judicial Circuit
307 American Road/Room 114
El Dorado, AR 71730
(870) 864-1960 FAX (870) 864-1964

ARKANSAS PROSECUTING ATTORNEY'S

Ron Kincade Prosecuting Attorney/14th Judicial Circuit 301 East 6th Street, Suite 170 Mt. Home, AR 72653 (870) 425-2595 (870) 425-2596

Tom Tatum II Prosecuting Attorney/15th Judicial Circuit P.O. Box 1599 Dardanelle, AR 72833 (479) 495-4550 FAX (479) 495-7992

Don McSpadden Prosecuting Attorney/16th Judicial Circuit 368 East Main/Suite 300 P.O. Box 2051 Batesville, AR 72503 (870) 793-8825 FAX (870) 793-8870

Chris Raff Prosecuting Attorney/17th Judicial Circuit 411 North Spruce Searcy, AR 72143 (501) 279-6236 FAX (501) 279-2072

Steve Oliver Prosecuting Attorney/18th East Judicial Circuit 501 Ouachita Avenue Hot Springs, AR 71901 (501) 622-3720 FAX (501) 622-3797

Andy Riner Prosecuting Attorney/18th West Judicial Circuit P.O. Box 1721 Mena, AR 71953 (479) 394-1964 FAX (479) 394-6173 Tony Rogers Prosecuting Attorney/19th Judicial Circuit 202 N Springfield/ P.O. Box 536 Berryville, AR 72616 (479) 271-1030 FAX (479) 423-6624

Van Stone Prosecuting Attorney/ 19th West Judicial Circuit 100 Northeast A Street Bentonville, AR 72712 (479) 271-1030 FAX (479) 271-1073

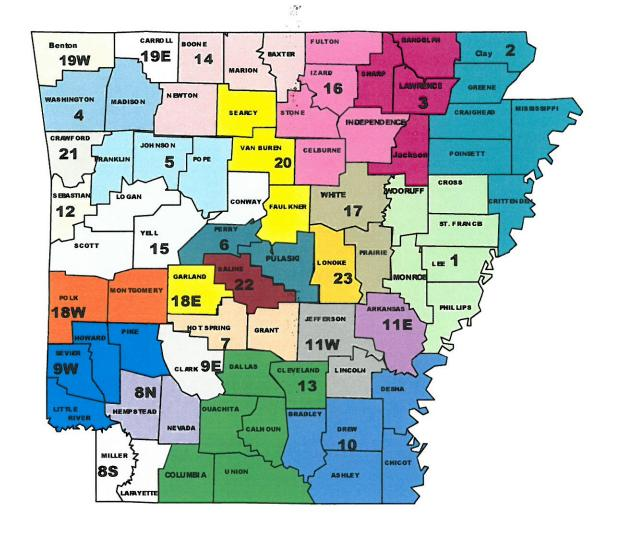
Cody Hiland Prosecuting Attorney/ 20th Judicial Circuit P.O. Box 550 / 609 Locust Street Conway, AR 72033 (501) 450-4927 FAX (501) 450-7607

Mare McCune Prosecuting Attorney/ 21st Judicial Circuit 206 South 3rd Street Van Buren, AR 72956 (479) 474-5000 FAX (479) 471-3256

Ken Casady Prosecuting Attorney/22nd Judicial Circuit 102 S. Main/ Saline County Judicial Building Benton, AR 72015 (501) 315-7767 FAX (501) 315-3171

Chuck Graham
Prosecuting Attorney/23rd Judicial Circuit
301 North Center, Suite 301
Lonoke, AR 72086
(501) 676-2807 FAX (501) 676-3044

Arkansas Judicial Districts



| Cases Summitted to PA (12) | Declined by PA (4) | Charges Filed (6) | Pending (2) |
|--|--|--|---------------------------------------|
| Sexual Abuse/Rape (10) | | Rape (2 Charges) | |
| Abuse (2) | | Sexual Assault 1st Degree (2 Charges) | |
| 1-10 | | Sexual Assault 2nd Degree | |
| | | Domestic Battery 3rd Degree | |
| Judicial District 2 | | | |
| Cases Summitted to PA (42) | Declined by PA (20) | Charges Filed (17) | Pending (5 |
| Sexual Abuse/Rape (39) | | Rape (5 Charges) | |
| Abuse (3) | | Sexual Assault 2nd Degree (4 Charges) | |
| | | Sexual Assault 4th Degree (5 Charges) | |
| | | Domestic Battery 3rd Degree (2 Charges) | |
| | | Domestic Battery 2nd Degree | |
| Judicial District 3 | | | |
| Cases Summitted to PA (5) | Declined by PA (1) | Charges Filed (3) | Pending (1 |
| Sexual Abuse/Rape (2) | | Rape (2 Charges) | |
| Abuse (3) | | Domestic Battery 2nd Degree | |
| Ludinial District A | | | |
| Judicial District 4 Cases Summitted to PA (19) | Declined by PA (5) | Charges Filed (8) | Pending (6 |
| Cases Summitted to PA (19) | Declined by PA (5) | Charges Filed (8) Rape (3 Charges) | Pending (6 |
| Cases Summitted to PA (19) Sexual Abuse/Rape (14) | Declined by PA (5) | Rape (3 Charges) | Pending (6 |
| Cases Summitted to PA (19) | Declined by PA (5) | Rape (3 Charges) Sexual Assault 4th Degree (2 Charges) | Pending (6 |
| Cases Summitted to PA (19) Sexual Abuse/Rape (14) | Declined by PA (5) | Rape (3 Charges) | Pending (6 |
| Cases Summitted to PA (19) Sexual Abuse/Rape (14) | Declined by PA (5) | Rape (3 Charges) Sexual Assault 4th Degree (2 Charges) Domestic Battery 2nd Degree (2 Charges) | Pending (6 |
| Cases Summitted to PA (19) Sexual Abuse/Rape (14) Abuse (5) | Declined by PA (5) Declined by PA (4) | Rape (3 Charges) Sexual Assault 4th Degree (2 Charges) Domestic Battery 2nd Degree (2 Charges) | |
| Cases Summitted to PA (19) Sexual Abuse/Rape (14) Abuse (5) Judicial District 5 | | Rape (3 Charges) Sexual Assault 4th Degree (2 Charges) Domestic Battery 2nd Degree (2 Charges) Manufacturing Meth | |
| Cases Summitted to PA (19) Sexual Abuse/Rape (14) Abuse (5) Judicial District 5 Cases Summitted to PA (13) | | Rape (3 Charges) Sexual Assault 4th Degree (2 Charges) Domestic Battery 2nd Degree (2 Charges) Manufacturing Meth Charges Filed (7) | |
| Cases Summitted to PA (19) Sexual Abuse/Rape (14) Abuse (5) Judicial District 5 Cases Summitted to PA (13) Sexual Abuse/Rape (10) | | Rape (3 Charges) Sexual Assault 4th Degree (2 Charges) Domestic Battery 2nd Degree (2 Charges) Manufacturing Meth Charges Filed (7) Rape (3 Charges) | |
| Cases Summitted to PA (19) Sexual Abuse/Rape (14) Abuse (5) Judicial District 5 Cases Summitted to PA (13) Sexual Abuse/Rape (10) Abuse (3) | | Rape (3 Charges) Sexual Assault 4th Degree (2 Charges) Domestic Battery 2nd Degree (2 Charges) Manufacturing Meth Charges Filed (7) Rape (3 Charges) Child Pornography (2 Charges) | |
| Sexual Abuse/Rape (14) Abuse (5) Judicial District 5 Cases Summitted to PA (13) Sexual Abuse/Rape (10) Abuse (3) Judicial District 6 | Declined by PA (4) | Rape (3 Charges) Sexual Assault 4th Degree (2 Charges) Domestic Battery 2nd Degree (2 Charges) Manufacturing Meth Charges Filed (7) Rape (3 Charges) Child Pornography (2 Charges) Domestic Battery 3rd Degree (2 Charges) | Pending (2 |
| Cases Summitted to PA (19) Sexual Abuse/Rape (14) Abuse (5) Judicial District 5 Cases Summitted to PA (13) Sexual Abuse/Rape (10) Abuse (3) Judicial District 6 Cases Summitted to PA (20) | | Rape (3 Charges) Sexual Assault 4th Degree (2 Charges) Domestic Battery 2nd Degree (2 Charges) Manufacturing Meth Charges Filed (7) Rape (3 Charges) Child Pornography (2 Charges) Domestic Battery 3rd Degree (2 Charges) Charges Filed (9) | Pending (2 |
| Sexual Abuse/Rape (14) Abuse (5) Judicial District 5 Cases Summitted to PA (13) Sexual Abuse/Rape (10) Abuse (3) Judicial District 6 | Declined by PA (4) | Rape (3 Charges) Sexual Assault 4th Degree (2 Charges) Domestic Battery 2nd Degree (2 Charges) Manufacturing Meth Charges Filed (7) Rape (3 Charges) Child Pornography (2 Charges) Domestic Battery 3rd Degree (2 Charges) | Pending (6) Pending (2) Pending (1) |

| Cases Summitted to PA (8) | Declined by PA (3) | Charges Filed (3) | Pending (2) |
|---|--------------------|---|-------------|
| Sexual Abuse/Rape (5) | | Rape | |
| Physical Abuse (3) | | Sexual Assualt 2nd Degree | |
| | | Domestic Battery | |
| Judicial District 8 S | | | |
| Cases Summitted to PA (9) | Declined by PA (4) | Charges Filed (3) | Pending (2 |
| Sexual Abuse/Rape (5) | | Rape (2 Charges) | |
| Abuse (4) | | Domestic Battery 2nd Degree | |
| Judicial District 8 N | | | |
| Cases Summitted to PA (2) | Declined by PA (1) | Charges Filed (1) | Pending (0 |
| Sexual Abuse/Rape (2) | | Child Pornography | |
| Judicial District 9 W | | | |
| Cases Summitted to PA (13) | Declined by PA (3) | Charges Filed (4) | Pending (6 |
| Sexual Abuse/Rape (9) | | Rape (2 Charges) | |
| Physical Abuse (4) | | Domestic Battery 2nd Degree (2 Charges) | |
| Judicial District 9 E | | | |
| Cases Summitted to PA (2) | Declined by PA (1) | Charges Filed (1) | Pending (0) |
| Sexual Abuse/Rape (2) | | Rape | |
| Judicial District 10 | | | |
| Cases Summitted to PA (12) | Declined by PA (3) | Charges Filed (8) | Pending (1) |
| Sexual Abuse/Rape (9) | | Rape (3 Charges) | |
| Physical Abuse (3) | | Child Pornography (2 Charges) | |
| | | Domestic Battery 1st Degree (2 Charges) | |
| | | Murder | 5 |
| | | | |
| Judicial District 11 W | | | |
| Judicial District 11 W Cases Summitted to PA (15) | Declined by PA (7) | Charges Filed (6) | Pending (2) |
| | Declined by PA (7) | Charges Filed (6) Rape (2 Charges) | Pending (2) |

| Cases Summitted to PA (5) | Declined by PA (1) | Charges Filed (3) | Pending (1) |
|--|---------------------|--|--|
| Sexual Abuse/Rape (3) | | Sexual Indecency with a Child (2 Charges) | |
| Abuse/Neglect (2) | | Domesti Battery 1st Degree | |
| Judicial District 12 | | | |
| Cases Summitted to PA (31) | Declined by PA (13) | Charges Filed (11) | Pending (7) |
| Sexual Abuse/Rape (24) | | Rape (5 Charges) | |
| Physical Abuse (7) | | Sexual Assault 2nd Degree (3 Charges) | |
| | | Domestic Battery 3rd Degree (2 Charges) | |
| | | Murder | |
| Judicial District 13 | | | |
| Cases Summitted to PA (22) | Declined by PA (7) | Charges Filed (11) | Pending (4) |
| Sexual Abuse/Rape (18) | | Rape (4 Charges) | |
| Physical Abuse (4) | | Sexual Assault 1st Degree (2 Charges) | |
| | | Domestic Batteru 2nd Degree (3 Charges) | |
| | | Endangering the Welfare of a Minor (2 Charges) | |
| Judicial District 14 | | | |
| Cases Summitted to PA (19) | Declined by PA (8) | Charges Filed (4) | Pending (7) |
| Sexual Abuse/Rape (11) | | Rape (2 Charges) | |
| Physical Abuse (8) | | Endangering the Welfare of a Minor (2 Charges) | |
| Judicial District 15 | | | |
| Cases Summitted to PA (13) | Declined by PA (6) | Charges Filed (4) | Pending (3) |
| Sexual Abuse/Rape (8) | | Rape (2 Charges) | |
| Physical Abuse (5) | | Domestica Battery 1st Degree (2 Charges) | |
| Judicial District 16 | | | |
| Cases Summitted to PA (22) | Declined by PA (7) | Charges Filed (8) | Pending (7) |
| Sexual Abuse/Rape (14) | | Rape (3 Charges) | |
| Physical Abuse (8) | | Sexual Assault 3rd Degree (2 Charges) | |
| | | Domestic Battery 3rd Degree (2 Charges) | |
| | | Manufacturing Meth | |
| Judicial District 17 | | | |
| Cases Summitted to PA (10) | Declined by PA (3) | Charges Filed (4) | Pending (3) |
| Sexual Abuse (8) | | Rape (2 Charges) | |
| Abuse (2) | | Domestic Battery 2nd Degree | |
| | | Endangering the Welfare of a Minor | |
| Judicial District 18 E | | | |
| Cases Summitted to PA (24) | Declined by PA (11) | Charges Filed (9) | Pending (4) |
| Sexual Abuse/Rape (17) | | Rape (4 Charges) | |
| Physical Abuse (7) | | Sexual Assault 2nd Degree (2 Charges) | |
| | 100000 | Sexual Assault 3rd Degree | 24 A S S S S S S S S S S S S S S S S S S |
| The second of th | | Endangering the Welfare of a Minor (2 Charges) | |

| Judicial District 18 W | | | |
|---------------------------|--------------------|---|-------------|
| Cases Summitted to PA (8) | Declined by PA (3) | Charges Filed (4) | Pending (1) |
| Sexual Abuse/Rape (5) | | Rape | |
| Physical Abuse (3) | | Sexual Assault 4th Degree | |
| | | Domestic Battery 3rd Degree (2 Charges) | |
| Judicial District 19 W | | | |
| Cases Summitted to PA (9) | Declined by PA (3) | Charges Filed (5) | Pending (1) |
| Sexual Abuse/Rape (6) | | Rape (2 Charges) | |
| Physical Abuse (3) | | Sexual Assault 2nd Degree | |

Domestic Battery (2 Charges)

| | | Domestic Battery (2 Charges) | |
|----------------------------|---------------------|--|-------------|
| Judicial District 19 E | | | |
| Cases Summitted to PA (29) | Declined by PA (7) | Charges Filed (13) | Pending (9 |
| Sexual Abuse/Rape (19) | | Rape (4 Charges) | |
| Abuse (10) | | Sexual Assault 2nd Degree (4 Charges) | |
| | | Endangering the Welfare of a Minor (2 Charges) | |
| | | Manufacturing Meth (3 Charges) | |
| Judicial District 20 | | | |
| Cases Summitted to PA (32) | Declined by PA (12) | Charges Filed (13) | Pending (7) |
| Sexual Abuse/Rape (19) | | Rape (5 Charges) | |
| Abuse (13) | | Sexual Assault 1st Degree (3 Charges) | |
| | | Sexual Assault 3rd Degree | |
| | | Manufacturing Meth (2 Charges) | |
| | | Domestic Battery 2nd Degree (2 Charges) | |
| Judicial District 21 | | | |
| Cases Summitted to PA (15) | Declined by PA (6) | Charges Filed (7) | Pending (2) |
| Sexual Abuse (9) | | Rape (2 Charges) | |
| Physical Abuse (6) | | Sexual Assault 3rd Degree (2 Charges) | |
| | | Endangering the Welfare of a Minor | |
| | | Possession of Meth (2 Charges) | |
| Judicial District 22 | | | |
| Cases Summitted to PA (15) | Declined by PA (4) | Charges Filed (5) | Pending (6) |
| Sexual Abuse (12) | | Rape | |
| Abuse (3) | | Domestic Battery 2nd Degree (2 Charges) | |
| | | Endangering the Welfare of a Minor | |
| | | Murder | |

JANUARY - MARCH 2016

| Judicial District 23 | | | |
|----------------------------|---------------------|---|-------------|
| Cases Summitted to PA (24) | Declined by PA (11) | Charges Filed (9) | Pending (4) |
| Sexual Abuse/Rape (18) | | Rape (2 Charges) | |
| Abuse (6) | | Sexual Assault 2nd Degree (3 Charges) | |
| | | Domestic Battery 2nd Degree | |
| | | Domestic Battery 3rd Degree (2 Charges) | |
| | | Possession of Meth | |

Total Cases Sumitted:

450

Total Charges Declined: 168

37.33%

Total Charges Filed

186

41.33%

Total Cases Pending:

96

21.34%

NOTE: The standard for submitting cases to Prosecuting Attorneys is different than the standard used to determine what cases will actually be prosecuted. The decision to submit a case is made using a preponderance of the evidence standard, the same as is used in civil cases. The decision to actually charge criminally is made using a beyond a reasonable doubt standard; an evaluation which requires significantly more probative evidence than any other standard of proof used in the law.