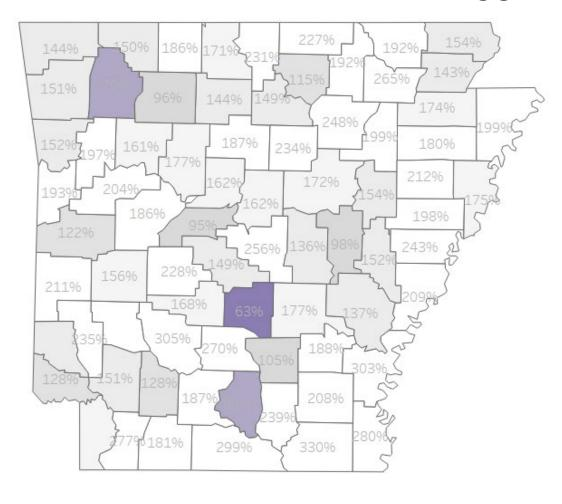
The supply of care for <u>Pre-K</u> children is higher than demand in most counties.

The overall median demand met is 177%.

## **HANDOUT 1**

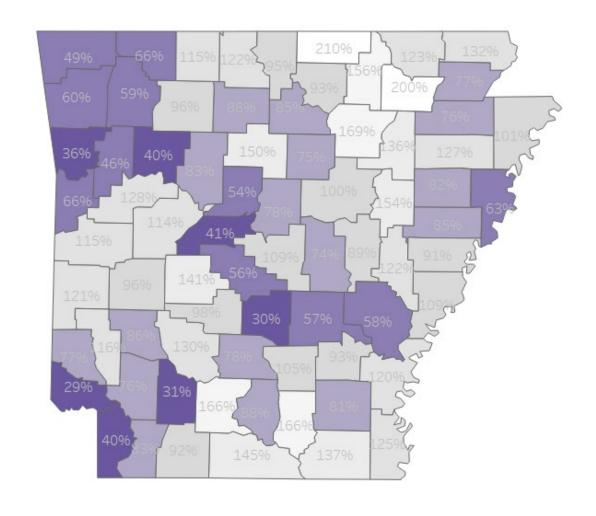


0-24% 25-49% 50-74% 75-99% 100%+

When you consider only high-quality programs (Lv3BB), Pre-K supply & demand are near evenly matched in most counties.

But some counties have significant unmet demand.

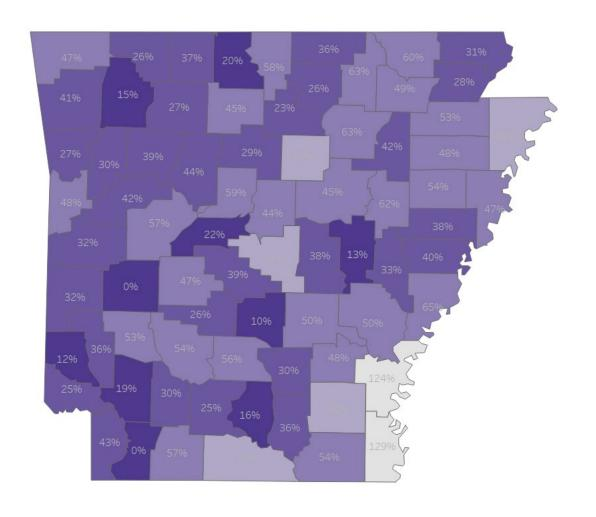
The overall median demand met is 92%.





Only a handful of counties come close to meeting the demand for infant and toddler care.

Statewide, just 4 in 10 working parents can find licensed care.



0-24% 25-49% 50-74% 75-99% 100%+

When you consider only high-quality programs (Lv3BB), no counties come close to meeting demand.

Statewide, just 1 in 10 working parents can find quality, licensed



