## THE POULTRY & EGG INDUSTRY IN ARKANSAS

September 2014 Marvin L. Childers, President The Poultry Federation

## **The Poultry Federation**

- Tri-State Trade Association
- Representing AR, OK, MO
- Promote & Protect the Poultry & Egg Industry
- Over 20 Poultry & Egg Company Members
- Over 300 Allied Company Members



# Arkansas is Home to Major Poultry Integrators

- George's Inc Springdale
- O.K. Foods Ft. Smith
- Ozark Mountain Poultry-Batesville
- Peco Foods Batesville
- Pilgrim's-Batesville & El Dorado
- Simmons Foods Siloam Springs
- Tyson Foods Springdale
- Wayne Farms Danville















## Arkansas is Home to Major Turkey Companies

- Butterball –
  Ozark, Huntsville,
  Jonesboro
- Cargill -Springdale





## Arkansas is Home to Major Breeding Company

 Cobb-Vantress – Siloam Springs




• Aviagen- NWA



# Arkansas is Home to Major Egg Companies

- Cal-Maine –
  Searcy, Green
  Forest & Decatur
- Caldwell Eggs Rose Bud
- England Farms Rison





# Arkansas is Home to Major Hatching Egg Companies

- Keith-Smith Co Hot Springs
- Morris Hatchery now O.K. Foods -Hermitage





## Arkansas is Home to Major Further Processors

- Boars' Head Brand Forrest City
- Ozark Mountain Poultry - Rogers
- Twin River Foods -Fayetteville







Arkansas is ranked in the Top Ten in the Nation For Poultry & Egg Production





What does this mean?



# **Arkansas Broilers**

- One billion/per year
- 6 billion/lbs/per year
- Value \$3.62 billion per year



= \$13,923,000 per day (5 day workweek)

# **Arkansas Turkeys**

- 28 million/year
- 560 million
  lbs/year
- Production value
  \$372 million/year



=\$1.4 million per day

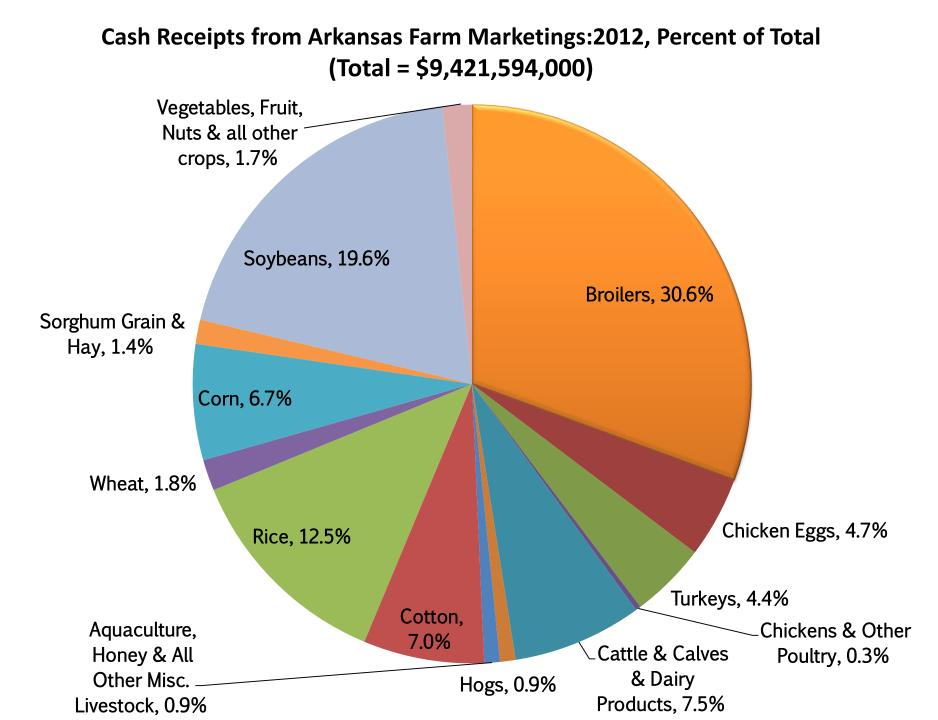
# **Arkansas Eggs**

- 3 billion eggs/year
- 11.5 million eggs per day
- Production value
  \$478 million/year
  - =\$1.8 million per day



### Cash Receipts from Arkansas Farm Marketings: Percent of Total and Total 2008-2012

Year	Crops		Poultry & Eggs		All Other Livestock		Total Cash Receipts from All Commodities
Tear	Thousand Dollars (\$1,000)	Percent of Total	Thousand Dollars (\$1,000)	Percent of Total	Thousand Dollars (\$1,000)	Percent of Total	Thousand Dollars (\$1,000)
2008	3,905,330	46.6	3,728,013	44.5	751,102	8.9	8,384,445
2009	3,313,530	45.5	3,315,600	45.6	647,993	8.9	7,277,123
2010	3,419,476	43.6	3,597,764	45.8	830,725	10.6	784,965
2011	3,767,444	46.3	3,538,227	43.4	838,798	10.3	8,144,469
2012	4,774,403	50.7	3,766,554	40.0	880,637	9.3	9,421,594



#### 2012 Top 6 Arkansas Commodities

Commodity	Value of AR Cash Receipts for Commodity	Percent of AR Total Cash Receipts	Percent of U.S. Total Cash Receipts for Commodity				
- \$1,000 -							
Broilers	\$2,882,450	31%	12%				
Soybeans	\$1,842,690	20%	5%				
Rice	\$1,177,615	13%	42%				
Cattle & Calves	\$686,148	7%	1%				
Cotton	\$658 <i>,</i> 345	7%	8%				
Corn	\$635,724	7%	1%				

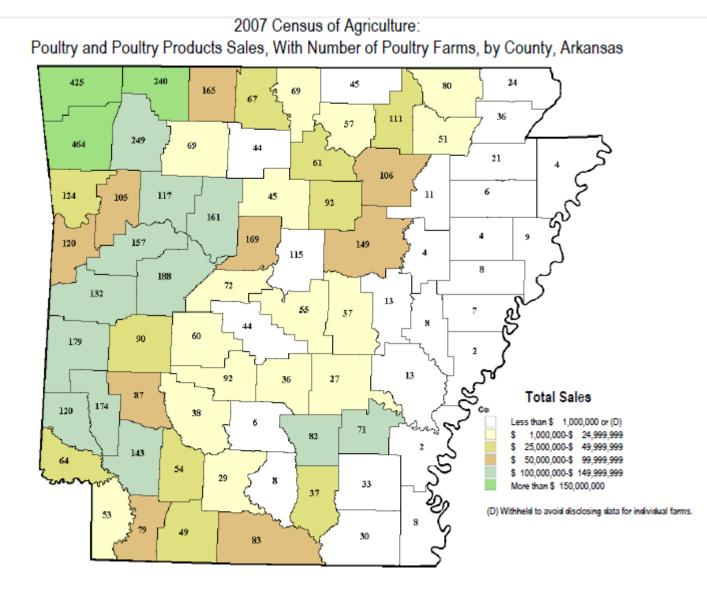
### 5,895 Farms Produce Poultry

• 3,549 Layers

• 2,150 Broilers



• 458 Turkeys



## Largest Broiler-Producing Arkansas Counties

- #1: Benton County (17.8 million birds/year)
- #2: Washington County (14.7 million birds/year)
- #3 Carroll County
- #4 Yell County
- #5 Hempstead County
- #6 Severier
- #7 Logan



Poultry Production Accounts for 1 in 4 Agricultural Jobs

## Nearly 38,000 Arkansans Work Directly for the Poultry Industry



### **Corn Usage in the Poultry Industry**

For Broiler/Chickens in Arkansas

Our industry uses on an annual basis:

- 131,667,152 bushels of corn
- 1,419,870 tons of soybean meal



### **Corn Usage in the Poultry Industry**

#### For Turkeys in Arkansas

Our industry uses on an annual basis:

- 20,160,000 bushels of corn
- 9,408,000 bushels of soybeans



#### **Corn Usage in the Poultry Industry**

#### **For Laying Hens in Arkansas**

#### Our industry uses on an annual basis:

#### • 3,000,000 bushels of corn



### Arkansas Poultry Industry uses a total of: 154,827,152 BUSHELS OF CORN ON AN ANNUAL BASIS!



