## SUMMARY OF 2019 REGULAR SESSION FISCAL LEGISLATION

92<sup>nd</sup> GENERAL ASSEMBLY OF THE STATE OF ARKANSAS

2019

January 14, 2019 - April 24, 2019

•••••



Bureau of Legislative Research May 2019

## TABLE OF CONTENTS

## 2019 Regular Session – Fiscal Legislation

<u>SUBJECT</u>	PAGE NO.
General Revenue	
Estimated General Revenue Impact, FY2020	1
Estimated General Revenue Collection & Distribution Pie Chart, FY2020	
Revenue Stabilization Law Summary	3
Revenue Stabilization Law Allocation Schedule	
Miscellaneous Agencies Allocation Schedule	6
Rainy Day Fund / Development and Enhancement Fund Appropriations	
Rainy Day Fund Summary	7
Executive Development and Enhancement Fund Appropriations Summary	8
Governors Letters	
2019 Governor Letters Submitted to the Joint Budget Committee Summary	25
Personnel Legislation	
State Agency Uniform Classification & Compensation & Pay Plan Schedules	27
Institution of Higher Education Uniform Classification & Compensation &	
Pay Plan Schedules	28
Career Service Recognition Payments	
Authorized Positions Pie Chart	30
Other Legislation / Funding	
Transformation of State Agencies, Boards and Commissions	31
Public School Fund	
Higher Education Institutions State Funding	
Educational Excellence Trust Fund	34
Workforce 2000	35
Agencies, Boards, Commissions and Institutions Appropriation Bill Summaries	
Abstracters' Board, Arkansas	
Accountancy, Arkansas State Board of Public	
Acupuncture and Related Techniques, Arkansas State Board of	
Administrative Office of the Courts	
Aeronautics, Arkansas Department of	
Agriculture Department, Arkansas	
Alcoholism and Drug Abuse Counselors Board	
Appraiser Licensing and Certification Board, Arkansas	
Architects, Landscape Architects, and Interior Designers, Arkansas State Board	
Assessment Coordination Department	
Athletic Training, Arkansas State Board of	
Attorney General, Office of the	
Auctioneers Licensing Board	
Auditor of State	
Bail Bondsman Licensing Board, Professional	
Bank Department, State	39

Barbers Examiners, State Board of	
Beef Council	
Blind, Arkansas School for the	
Capitol Zoning Commission	
Career Education Department-Rehabilitation Services	
Career Education, Department of and Career Ed - Public School Fund	
Catfish Promotion Board	
Chiropractic Examiners Board	
Claims Commission, Arkansas State	
Collection Agencies, State Board of	
Community Correction, Department of	
Contractors Licensing Board	
Corn and Grain Sorghum Promotion Board	
Correction, Department of	
Counseling, Arkansas Board of Examiners in	
Court of Appeals, Arkansas	
Crime Information Center, Arkansas	
Crime Laboratory, State	
Deaf, School for the	
Dental Examiners, Arkansas State Board of	
Development Finance Authority	
Dietetics Licensing Board, Arkansas	
Disability Determination, State Department for Social Security Administration	
Disabled Veterans' Service Office	
Economic Development Commission, Arkansas	
Education, Department of	
Education, Department of - Grants & Aid (Public School Fund)	
Educational Television Commission, Arkansas	
Election Commissioners, State Board of	
Emergency Management	
Environmental Quality, Arkansas Department of	
Ethics Commission, Arkansas	
Fair Housing Commission	45
Finance and Administration, Department of	
Alcoholic Beverage Control	
Alcoholic Beverage Control/Enforcement Division	
Building Authority	
Child Support Enforcement	
Disbursing Officer	
Division of Racing	
Management Services Division	
Office of the Arkansas Lottery	
Revenue Services	
Finance, State Board of	
Fire Protection Licensing Board, Arkansas	
Foresters, Arkansas State Board of Registration of	
Game and Fish Commission, Arkansas State	
Geographic Information Office, Arkansas	
Geological Survey	
Governor, Office of the	
Governor's Mansion Commission, Arkansas	48

Health, Department of	
Health Services Permit Agency	
Hearing Instrument Dispensers, Arkansas Board of	49
Heritage, Department of Arkansas	49
Higher Education, Department of	49
Higher Education Institutions	
Arkansas State University – Beebe	49
Arkansas State University – Jonesboro	50
Arkansas State University - Mountain Home	50
Arkansas State University – Newport	50
Arkansas State University Mid-South	50
Arkansas Tech University	50
Black River Technical College	
College of The Ouachitas	51
Cossatot Community College of the University of Arkansas	51
East Arkansas Community College	51
Henderson State University	51
National Park College	51
North Arkansas College	51
Northeastern College, Arkansas	52
Northwest Arkansas Community College	52
Ozarka College	52
Phillips Community College of the University of Arkansas	52
South Arkansas Community College	52
Southeast Arkansas College	52
Southern Arkansas University	53
Southern Arkansas University – TECH	53
University of Arkansas - Fayetteville and the U of A Division of Agriculture -	
Arkansas Biosciences	53
University of Arkansas at Fort Smith	53
University of Arkansas at Little Rock	54
University of Arkansas at Monticello	54
University of Arkansas at Pine Bluff	54
University of Arkansas – Pulaski Technical College	54
University of Arkansas Community College at Batesville	54
University of Arkansas Community College at Hope-Texarkana	54
University of Arkansas Community College at Morrilton	55
University of Arkansas Community College at Rich Mountain	55
University of Arkansas for Medical Sciences and the UAMS Reynolds Center,	
College of Public Health and Biosciences Institute	55
University of Central Arkansas	55
Home Inspector Registration Board, Arkansas	56
House of Representatives	
Human Services, Department of	56
Director's Office	56
Division of Aging, Adult, and Behavioral Health Services	
Division of Child Care and Early Childhood Education	
Division of Children and Family Services	
Division of County Operations	
Division of Developmental Disabilities Services	
Division of Medical Services	

Division of Provider Services and Quality Assurance	
Division of Services for the Blind	. 58
Division of Youth Services	. 58
Information Systems, Department of	
Insurance Department	
Judicial Discipline and Disability Commission	
Labor, Department of	
Lands, Arkansas Commissioner of State	
Law Enforcement Standards and Training, Arkansas Commission on	
Legislative Audit of the Legislative Joint Auditing Committee	
Legislative Research and the Legislative Council, Bureau of	
Legislative Research Disbursing Officer, Bureau of	
Lieutenant Governor, Office of the	
Liquefied Petroleum Gas Board	. <b>60</b>
Manufactured Home Commission	
Martin Luther King, Jr. Commission	
Medicaid Inspector General, Office of	. 61
Medical Board, Arkansas State	. 61
Military Department	. 61
Minority Health Commission	. <b>61</b>
Motor Vehicle Commission	. <b>62</b>
Natural Resources Commission	. <b>62</b>
Northwest Technical Institute	. <b>62</b>
Nursing Board	. <b>62</b>
Oil and Gas Commission	. <b>62</b>
Opticians, Arkansas Board of Dispensing	. <b>62</b>
Optometry, State Board of	
Parks and Tourism, Department of	. <b>63</b>
Parole Board	. <b>63</b>
Pharmacy, State Board of	. <b>63</b>
Physical Therapy, Arkansas State Board of	. <b>63</b>
Podiatric Medicine, Arkansas Board of	. <b>63</b>
Professional Engineers and Professional Surveyors, State Board of Licensure	. <b>63</b>
Prosecutor Coordinator, Office of the	. <b>63</b>
Psychology Board	
Public Defender Commission	. 64
Public Employees Retirement System, Arkansas	. 64
Public School Academic Facilities and Transportation, Division of	. 64
Public Service Commission	. 64
Real Estate Commission, Arkansas	. 64
Rice Research & Promotion Board	. 64
Riverside Technical Institute	. 65
Secretary of State, Office of the	. 65
Securities Department, State	. <b>65</b>
Senate, Arkansas	. 65
Sentencing Commission	. 65
Social Work Licensing Board	. 65
Soil Classifiers, Arkansas State Board of Registration for Professional	. 65
Soybean Promotion Board, Arkansas	. 65
Speech-Language Pathology and Audiology, Arkansas Board of Examiners in	. 66
Spinal Cord Commission	. 66

State Library, Department of Education – Arkansas	66
State Police, Department of Arkansas	66
Supreme Court	66
Teacher Retirement System, Arkansas	66
Tobacco Control Board, Arkansas	67
Tobacco Settlement Commission	67
Towing and Recovery Board	67
Transportation, Arkansas Department of	67
Treasurer of State, Office of the	67
Treasurer of State - County and Municipal Aid	68
Veterans Affairs, Department of	69
Veterans' Child Welfare Service Office	69
Veterinary Medical Examining Board	69
Waterways Commission	69
Wheat Promotion Board	69
Workers' Compensation Commission	69
Workforce Services, Department of	70

Estimated General Revenue and Total Revenue Impact FY2020 & FY2021

2019			Fiscal Year 2020		Fiscal Year 2021	
Act	Description	Note	General Revenue	Total Revenue	General Revenue	Total Revenue
822	remote sellers; corporate NOL; sales factor; car washes	8	\$21,543,027	\$32,233,963	\$11,076,985	\$26,895,039
705	amend distribution of gas assessment fees		\$2,200,000		\$2,000,000	
457	reduce salary credit for insurance premium tax	4	\$860,000	\$860,000	\$3,900,000	\$3,900,000
-	Casino Amendment	3	-\$38,518,872		-\$38,518,872	
416	provide add'l motor fuel and registration tax; amend casino tax distribution			\$57,580,907		\$86,124,496
182	Tax Competitiveness and Relief Act of 2019 (income tax)	1	-\$25,600,000	-\$25,600,000	-\$74,100,000	-\$74,100,000
201	adopt IRC provisions for Opportunity Zones; provide state tax incentives	2	-\$2,600,000	-\$2,600,000	-\$2,600,000	-\$2,600,000
580	increase cigarette paper tax; raise tobacco age to 21; abolish border zone	5	-\$1,691,000	\$720,000	-\$1,775,000	\$630,000
870	adopt recent changes to the internal revenue code	9	-\$1,500,000	-\$1,500,000	\$320,600	\$320,600
110	amend distribution of security dept fees		-\$1,000,000		-\$1,200,000	
1073	amend the water resource conservation & development incentives act		-\$294,000	-\$294,000	-\$587,000	-\$587,000
583	provide exemption of sales and use tax on certain withdrawals of stock		-\$291,000	-\$486,000	-\$391,311	-\$728,500
772	sales tax refund for machinery used to modify/replace/repair molds & dies	6	-\$78,265	-\$116,667	-\$132,172	-\$206,000
819	AR Tax Reform Act of 2019; reforms sales, income, property & franchise taxes		-\$25,157	-\$37,500	-\$33,542	-\$50,000
1066	provide tax incentives for art projects along designated Hwys		-\$25,000	-\$25,000	-\$25,000	-\$25,000
840	create sales tax exemption for washer-extractors used by a fire department		-\$13,417	-\$20,000	-\$17,028	-\$30,000
825	creates a inc. tax deduction for contributions to disability savings (ABLE) acct		-\$10,000	-\$10,000	-\$10,000	-\$10,000
869	online insurance verification; transfers \$1.5M yearly from Insurance Fund				-\$3,000,000	
1006	extend tourist facilities payments through FY2025				-\$887,908	-\$887,908
188/61	reduce concealed carry license by \$50 and reduce renewal fee			-\$1,400,000		-\$1,400,000
586	increase fee for driving record search by \$1.50			\$1,500,000		\$1,500,000
592	extend sunset date for medical marijuana privilege tax			\$2,500,000		\$2,500,000
660	develop a next generation 911 system; levies phone fees			\$10,100,000		\$10,100,000
808	increase the homestead property tax credit	7		-\$12,500,000		-\$12,800,000
	TOTAL		-\$47,043,684	\$60,905,703	-\$105,980,248	\$38,545,727

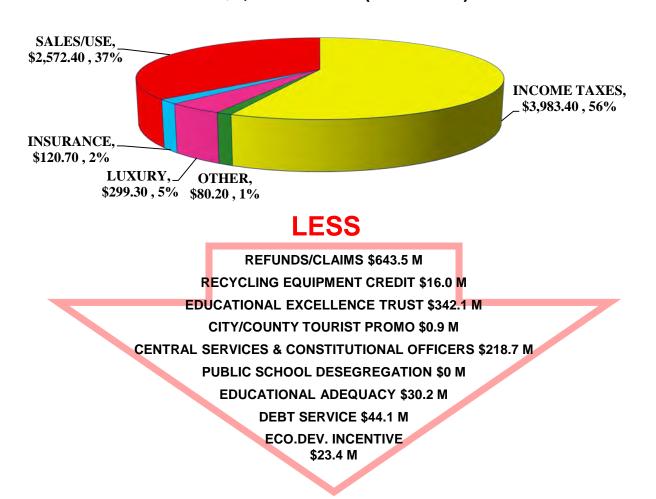
#### Notes:

- 1) FY22 loss of \$97 million
- 2) FY19 loss of \$1M; FY20-26 annual losses of \$2.6M; FY27 gain of \$13M; FY28 gain of \$4.3M
- 3) Reduction in general revenue resulting from transfer of casino taxes
- 4) FY22 gain of \$6.1M, FY23 gain of \$9.9M
- 5) FY22 loss of \$2.3M total (\$4.4M general revenue)
- 6) FY22 loss of \$0.27M total (\$0.16M general revenue), FY23 loss of \$0.36M (\$0.2M general revenue)
- 7) Increase in property tax credits reimbursed from Property Tax Relief Trust Fund
- 8) Estimates include gain from remote sellers collections; FY22 gain of \$7.6M (-\$8.3M general revenue); FY23 loss of \$2.3M (-\$18.2M general revenue); gradually increasing losses afterward
- 9) FY22 gain of \$0.8M

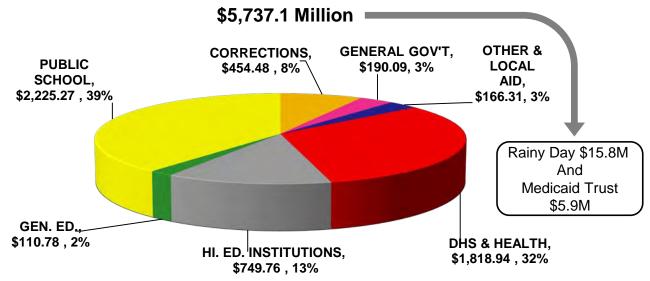
DFA - Economic Analysis & Tax Research - (Reformatted & Casino Amendment GR Reduction (3) added by Bureau of Legislative Research)

### FY2019-20 ESTIMATED GROSS GENERAL REVENUES

\$7,056.0 Million (05/16/2019)



### DISTRIBUTION OF FY2020 "NET AVAILABLE" GENERAL REVENUES<sup>1</sup>



1. Distribution to State Agencies and Institutions: \$5,715.4 Million (RSA A+B+11.4% of C)<sub>Page 2</sub> Bureau of Legislative Research

#### **REVENUE STABILIZATION LAW**

### Act 1024 (HB1876) of 2019 and the Duplicate Identical Act 998 (SB597)

- The Revenue Stabilization Law allocates the amount of General Revenue to be distributed to State
  Agencies and Higher Education Institution. The legislature enacts an amendment to the Revenue
  Stabilization Law every year to prioritize and set the maximum amount of General Revenue to be
  distributed.
  - Sections 2 through 7 are clean up Sections to delete funds established in Arkansas Code but no longer utilized.
- Act 1024 of 2018 establishes the General Revenue Allocations that total \$5.75 billion dollars for Fiscal Year 2020 and prioritizes those distributions with three category listed as "A", "B" and "C".
- Category "A" must be fully funded before general revenues are distributed in Category "B".
  - o "A" allocates \$5.59 billion dollars to Agencies and Institutions, \$15.88 million dollars to the Rainy Day Fund and \$5.9 million dollars for the Arkansas Medicaid Program Trust Fund.
- After Category "A" is fully funded general revenue collections are distributed monthly to Category "B" which totals \$115.6 million dollars.
- After Category "B" is fully funded general revenue collections are distributed monthly to Category "C" for \$14.8 million dollars solely to replenish the Performance Fund.

Entity Funded in Rev. Stabilization		Increase Amount	Purpose of General Revenue Increase
K-12 Education	\$.	30,735,635	Funding recommended for Adequacy.
DHS Grants	\$ 61,623,904		Estimated increases for Medicaid due to enrollment and FMAP.
DHS Behavioral Health	\$	2,500,000	(First there is a decrease of -\$1,668,386 due to reorganization) \$2.5M increase for General Revenue funding for Crisis Stabilization Centers.
Correction Department	\$	7,805,589	After replacing previous one-time funding and previous salary increases the general revenue increase is \$2.6 million. Medical Contract Incremental increases for \$1,897,211 and for 14 new positions and associated costs for \$712,607.
Community Correction Department	\$	5,507,263	After replacing previous one-time funding and previous salary increases the total increase is \$2.4 million. Medical Contract Incremental Increase of \$194,307. Recovery Coaches/Community Based Programs Contract for \$100K. 30 Additional Probation/Parole Officers increase of \$1,651,969 for Salaries and \$232,674 for Operating Expenses. Increase for the Ozark Drug Court in Franklin County to replaced funding provided with Rainy Day Funds for \$143,504. Increase for the Osceola Drug Court to replace discontinued grant funding & for 3 positions for \$143,504.
State Police	\$	5,236,878	24 additional corporal positions over the biennium increase of \$1.1M and additional funding for maintenance and operations of \$1.2M. Additional change level increases to replace funding not built into base.
UA – Agriculture Division	\$	1,130,402	New Funding for general budgeting purposes. New funding was also made available from the Rainy Day fund for a total of \$3 million in new funding.
UAMS	\$	1,556,220	New funding for general budgeting purposes.

# Revenue Stabilization Allocations (RSA) FY2020 Distribution of General Revenue - Act 1024 of 2019

Page 1 of 2 2019-2020 FISCAL YEAR

PUBLIC SCHOOL FUND   S2.156,934,175   S2.156,851,204   S30,818,606   S0   S2.187,669,810   S31,964,955   S31,964,964   S31,964	Page 1 of 2		201	9-2020 FISCAL	YEAR	
September   Substitution   Substit	FUND ACCOUNTS	FY 2018-19	"A"	"B"	"C"	TOTAL
State Library	PUBLIC SCHOOL FUND					
Carteer Education	General Education	\$2,156,934,175	\$2,156,851,204	\$30,818,606	\$0	\$2,187,669,810
Section   Sect	State Library	\$5,641,919	\$5,641,919	\$0	\$0	\$5,641,919
Section   Sect	Career Education	\$31,964,455	\$31,964,521	\$0	\$0	\$31,964,521
Dept of Education	TOTAL - PUBLIC SCHOOL FUND			\$30.818.606	\$0	
Dept. of Education		<u> </u>	<del>+-   </del>	, , ,	, ,	,-,,,,
Educ. Facilities Partnership		\$15.677.561	\$16,298,264	\$0	\$0	\$16,298,264
Academic Facilities & Transportation   \$2,509,256   \$2,617,738   \$0   \$0   \$2,617,738   \$0   \$0   \$2,617,630   \$0   \$0   \$5,465,076   \$0   \$0   \$0   \$5,465,076   \$0   \$0   \$0   \$5,465,076   \$0   \$0   \$0   \$5,465,076   \$0   \$0   \$0   \$5,465,076   \$0   \$0   \$0   \$5,465,076   \$0   \$0   \$0   \$5,234,724   \$0   \$0   \$0   \$5,234,724   \$0   \$0   \$0   \$1,051,853   \$0   \$0   \$1,051,853   \$0   \$0   \$1,051,853   \$0   \$0   \$1,051,853   \$0   \$0   \$1,051,853   \$0   \$0   \$1,051,853   \$0   \$0   \$1,051,853   \$0   \$0   \$1,051,853   \$0   \$0   \$1,051,853   \$0   \$0   \$1,051,853   \$0   \$0   \$1,051,853   \$0   \$0   \$1,052,85,059   \$0   \$0   \$1,052,85,059   \$0   \$0   \$1,052,85,059   \$0   \$0   \$1,052,85,059   \$0   \$0   \$1,052,85,059   \$0   \$0   \$1,052,85,059   \$0   \$0   \$1,052,85,059   \$0   \$0   \$1,052,85,059   \$0   \$0   \$1,052,85,059   \$0   \$0   \$1,052,85,059   \$0   \$0   \$1,052,85,059   \$0   \$0   \$1,052,85,059   \$0   \$0   \$1,052,85,059   \$0   \$0   \$1,052,85,059   \$0   \$0   \$0   \$1,052,85,059   \$0   \$0   \$0   \$1,052,85,059   \$0   \$0   \$0   \$1,052,85,059   \$0   \$0   \$0   \$1,052,85,059   \$0   \$0   \$0   \$1,052,85,059   \$0   \$0   \$0   \$1,052,85,059   \$0   \$0   \$0   \$1,052,85,059   \$0   \$0   \$0   \$1,052,85,059   \$0   \$0   \$0   \$1,052,85,059   \$0   \$0   \$0   \$1,052,85,059   \$0   \$0   \$0   \$1,052,85,059   \$0   \$0   \$0   \$1,052,85,059   \$0   \$0   \$1,052,8						
Educational Television						
School for the Blind   \$7,016,941   \$7,234,724   \$0   \$0   \$7,234,724   \$0   \$0   \$1,234,724   \$0   \$0   \$1,016,735   \$10,142,113   \$10,511,853   \$0   \$0   \$3,015,1572   \$0   \$0   \$3,415,572   \$0   \$0   \$3,415,572   \$0   \$0   \$3,415,572   \$0   \$0   \$3,415,572   \$0   \$0   \$3,416,572   \$0   \$0   \$3,416,572   \$0   \$0   \$3,416,572   \$0   \$0   \$3,416,572   \$0   \$0   \$3,416,572   \$0   \$0   \$0   \$100,285,699   \$0   \$0   \$100,285,699   \$0   \$0   \$2,335,432   \$0   \$0   \$0   \$2,335,432   \$0   \$0   \$0   \$2,335,432   \$0   \$0   \$0   \$2,335,432   \$0   \$0   \$0   \$2,335,432   \$0   \$0   \$0   \$2,335,432   \$0   \$0   \$0   \$2,335,432   \$0   \$0   \$0   \$2,335,432   \$0   \$0   \$0   \$2,335,432   \$0   \$0   \$0   \$2,335,432   \$0   \$0   \$0   \$0   \$0   \$0   \$0   \$						
School for the Deaf   \$10,142,113   \$10,511,853   \$0   \$0   \$10,511,853   \$0   \$2,3514,711   \$3,615,72   \$0   \$0   \$3,402,243   \$0   \$0   \$3,402,243   \$0   \$0   \$3,402,243   \$0   \$0   \$3,402,243   \$0   \$0   \$3,402,243   \$0   \$0   \$3,12,910,633   \$0   \$10,2916,850   \$0   \$10,2950,991   \$0   \$0   \$0   \$0   \$10,2950,999   \$0   \$0   \$0   \$2,2353,487,244   \$0   \$0   \$0   \$0   \$0   \$2,2353,487,244   \$0   \$0   \$0   \$0   \$0   \$0   \$0						
State Library						
Dept of Career Education   S4,790,510   \$4,802,243   \$0   \$0   \$1,040,238   \$0   \$0   \$1,040,238   \$0   \$0   \$12,910,638   \$0   \$0   \$12,910,638   \$0   \$0   \$10,285,059   \$0   \$10,5285,059   \$0   \$10,5285,059   \$0   \$10,5285,059   \$0   \$10,5285,059   \$0   \$10,5285,059   \$0   \$10,5285,059   \$0   \$10,5285,059   \$0   \$10,5285,059   \$0   \$10,5285,059   \$0   \$10,5285,059   \$0   \$10,5285,059   \$0   \$10,5285,059   \$0   \$10,5285,059   \$0   \$10,5285,059   \$0   \$13,148,724   \$0   \$0   \$0   \$13,148,724   \$0   \$0   \$0   \$13,148,724   \$0   \$0   \$0   \$23,343,432   \$0   \$0   \$0   \$23,343,432   \$0   \$0   \$0   \$23,343,432   \$0   \$0   \$0   \$23,343,432   \$0   \$0   \$0   \$23,343,432   \$0   \$0   \$0   \$10,787,215   \$0   \$10,787,215   \$0   \$10,787,215   \$0   \$0   \$0   \$1,787,09   \$0   \$0   \$0   \$0   \$0   \$0   \$0						
Rehabilitation Services						
Subtotal - General Education   \$103,656.010   \$105,285.059   \$0   \$0   \$105,285.059   \$0   \$31,08255.059   \$3.3148,724   \$0   \$3.062,951   \$3.148,724   \$0   \$0   \$3.148,724   \$0   \$0   \$3.148,724   \$0   \$0   \$3.148,724   \$0   \$0   \$3.148,724   \$0   \$0   \$3.148,724   \$0   \$0   \$3.148,724   \$0   \$0   \$3.148,724   \$0   \$0   \$3.148,724   \$0   \$0   \$3.148,724   \$0   \$0   \$3.148,724   \$0   \$0   \$3.148,724   \$0   \$0   \$3.148,724   \$0   \$0   \$3.148,724   \$0   \$0   \$3.148,724   \$0   \$0   \$3.148,724   \$0   \$0   \$3.148,724   \$0   \$0   \$3.148,724   \$0   \$0   \$3.3961,086   \$0   \$0   \$3.3961,086   \$0   \$0   \$3.3961,086   \$0   \$0   \$3.3961,086   \$0   \$0   \$3.3961,086   \$0   \$0   \$3.3961,086   \$0   \$0   \$3.3961,086   \$0   \$0   \$3.3961,086   \$0   \$0   \$3.3961,086   \$0   \$0   \$3.3961,086   \$0   \$0   \$3.3961,086   \$0   \$0   \$3.3961,086   \$0   \$0   \$3.3961,086   \$0   \$0   \$3.3961,086   \$0   \$0   \$3.3961,086   \$0   \$0   \$3.3961,086   \$0   \$0   \$3.3961,086   \$0   \$0   \$3.2961,086   \$0   \$0   \$3.2961,086   \$0   \$0   \$3.2961,086   \$0   \$0   \$3.2961,086   \$0   \$0   \$3.2961,086   \$0   \$0   \$3.2961,086   \$0   \$0   \$3.2961,086   \$0   \$0   \$3.2961,086   \$0   \$0   \$3.2961,086   \$0   \$0   \$3.2961,086   \$0   \$0   \$3.2961,086   \$0   \$0   \$3.2961,086   \$0   \$0   \$3.2961,086   \$0   \$0   \$3.2961,086   \$0   \$0   \$3.2961,086   \$0   \$0   \$3.2961,086   \$0   \$0   \$3.2961,086   \$0   \$0   \$3.2961,086   \$0   \$0   \$3.2961,086   \$0   \$0   \$0   \$3.2961,086   \$0   \$0   \$0   \$0   \$0   \$0   \$0   \$						
Northwest TI \$3,062,951 \$3,148,724 \$0 \$0 \$3,3148,724 \$0 \$0 \$3,3148,724 \$0 \$0 \$0 \$3,3148,724 \$0 \$0 \$0 \$2,353,432 \$0 \$0 \$2,353,432 \$0 \$0 \$2,353,432 \$0 \$0 \$0 \$2,353,432 \$0 \$0 \$0 \$2,353,432 \$0 \$0 \$0 \$0,000 \$0,000 \$0 \$0 \$0 \$0,000 \$0,000 \$0,000 \$0 \$0 \$0 \$0,000						
Subtotal - Technical Inst:s   \$2,296,614   \$2,353,432   \$0   \$0   \$2,353,432   \$10						
Subtotal - Technical Inst.'s   \$5,359,565   \$5,502,156   \$0   \$0   \$5,502,156   \$10,707AL GENERAL ED. FUND   \$109,015,575   \$110,787,215   \$0   \$0   \$110,787,215   \$10,						\$3,148,724 \$3,253,433
No.						\$2,353,432
HUMAN SERVICES FUND   S20,449,298   \$23,961,086   \$0   \$0   \$125,202,457   \$0   \$0   \$125,202,457   \$0   \$0   \$125,202,457   \$0   \$0   \$125,202,457   \$0   \$0   \$125,202,457   \$0   \$0   \$125,202,457   \$0   \$0   \$125,202,457   \$0   \$0   \$125,202,457   \$0   \$0   \$125,202,457   \$0   \$0   \$125,202,457   \$0   \$0   \$125,202,457   \$0   \$0   \$125,202,457   \$0   \$0   \$0   \$2,114,627   \$00   \$0   \$0   \$2,114,627   \$00   \$0   \$0   \$2,114,627   \$00   \$0   \$0   \$2,114,627   \$00   \$0   \$0   \$0   \$48,769,900   \$0   \$0   \$48,769,900   \$0   \$0   \$66,983,723   \$0   \$0   \$66,983,723   \$0   \$0   \$66,983,723   \$0   \$0   \$66,983,723   \$0   \$0   \$66,983,723   \$0   \$0   \$2,337,188   \$0   \$0   \$2,337,188   \$0   \$0   \$2,337,188   \$0   \$0   \$2,337,188   \$0   \$0   \$1,313,215,466   \$0   \$0   \$1,195,502   \$1,251,591,562   \$1,251,591,562   \$1,251,591,562   \$1,251,591,562   \$1,251,591,562   \$1,251,591,562   \$1,255,91,562   \$0   \$0   \$0   \$1,313,215,466   \$0   \$0   \$1,485,562   \$0   \$0   \$0   \$1,313,215,466   \$0   \$0   \$0   \$0   \$1,313,215,466   \$0   \$0   \$0   \$0   \$0   \$0   \$0						
Children & Family Services Children & Family Services Child Care/Early Childhood Ed. S1,022,433 S2,114,627 S0 S0 S48,769,900 S0 S0 S66,983,723 Medical Services S2,182,425 S2,337,188 S0 S0 S1,331,212,466 S1,965,700 S0 S0 S1,965,700 S1 S1,965,700 S1 S1,965,700 S1 S1,965,700 S1 S1,965,700 S0 S0 S1,737,037,166 S1 S1,668,800,679 S1,672,913,262 S64,123,904 S0 S1,737,037,166 S1,746,231 S0 S0 S1,737,037,166 S1,746,231 S0 S0 S1,7,716,231 S0 S0 S		\$109,015,575	\$110,787,215	\$0	\$0	\$110,787,215
Children & Family Services Children & Family Services Child Care/Early Childhood Ed. S1,022,433 S2,114,627 S0 S0 S48,769,900 S0 S0 S66,983,723 Medical Services S2,182,425 S2,337,188 S0 S0 S1,331,212,466 S1,965,700 S0 S0 S1,965,700 S1 S1,965,700 S1 S1,965,700 S1 S1,965,700 S1 S1,965,700 S0 S0 S1,737,037,166 S1 S1,668,800,679 S1,672,913,262 S64,123,904 S0 S1,737,037,166 S1,746,231 S0 S0 S1,737,037,166 S1,746,231 S0 S0 S1,7,716,231 S0 S0 S	DHS-Administration	\$20,449,298	\$23,961,086	\$0	\$0	\$23,961,086
Child Care/Early Childhood Ed.         \$1,062,433         \$2,114,627         \$0         \$0         \$2,114,627           Youth Services         \$48,693,779         \$48,769,900         \$0         \$0         \$48,69,900           Devel. Disab. Services         \$64,839,333         \$66,983,723         \$0         \$0         \$66,983,723           Medical Services         \$2,182,425         \$2,337,188         \$0         \$0         \$2,337,188           DHS-Grants         \$1,251,591,562         \$16,623,904         \$0         \$13,32,15,466           Behavioral Health Services         \$101,604,223         \$96,415,813         \$2,500,000         \$0         \$9,891,5813           Provider Services Rouality         \$4,652,477         \$5,385,624         \$0         \$0         \$5,385,624           Services for the Blind         \$1,866,566         \$1,965,700         \$0         \$0         \$5,385,624           Services for the Blind         \$1,886,566         \$1,965,700         \$0         \$0         \$1,965,700           County Operations         \$47,886,932         \$48,185,582         \$0         \$0         \$1,737,037,166           STATE GENERAL GOVT FUND         \$1,668,800,679         \$1,672,913,262         \$64,123,904         \$0         \$1,737,037,166						
Youth Services         \$48,693,779         \$48,769,900         \$0         \$48,769,900           Devel. Disab. Services         \$64,839,336         \$66,983,723         \$0         \$0         \$66,983,723           Medical Services         \$2,182,425         \$2,337,188         \$0         \$0         \$2,337,188           DHS-Grants         \$1,251,591,562         \$1,251,591,562         \$61,623,904         \$0         \$1,313,215,466           Behavioral Health Services         \$101,604,223         \$96,415,813         \$2,500,000         \$0         \$9,915,813           Provider Services & Quality         \$4,652,477         \$5,385,624         \$0         \$0         \$5,385,624           Services for the Blind         \$1,886,566         \$1,965,700         \$0         \$0         \$1,965,700           County Operations         \$1,886,566         \$1,965,700         \$0         \$0         \$1,965,700           STATE GENERAL GOV'T FUND         \$1,668,800,679         \$1,672,913,262         \$64,123,904         \$0         \$1,737,037,166           Dept. of Apriculture         \$17,298,621         \$17,716,231         \$0         \$0         \$1,737,037,166           Dept. of Higher Education         \$11,328,566         \$14,815,619         \$0         \$0         \$1,401,648						
Devel. Disab. Services   \$64,839,336   \$66,983,723   \$0   \$0   \$66,983,723   \$0   \$0   \$2,337,188   \$0   \$0   \$2,337,188   \$0   \$0   \$2,337,188   \$0   \$0   \$2,337,188   \$0   \$0   \$2,337,188   \$0   \$0   \$2,337,188   \$0   \$0   \$1,313,215,466   \$0   \$0   \$1,15,591,562   \$1,251,591,591,562   \$1,251,591,591,562   \$1,251,591,591,562   \$1,251,591,591,561,591,561,591,561,591,561,591,561,591,561,591,561,591,561,591,561,561,561,561,561,561,561,561,561,56						
Medical Services   \$2,182,425   \$2,337,188   \$0   \$0   \$2,337,188     DHS-Grants   \$1,251,591,562   \$1,251,591,562   \$1,623,904   \$0   \$1,313,215,466     Behavioral Health Services   \$101,604,223   \$96,415,813   \$2,500,000   \$0   \$98,915,813     Provider Services & Quality   \$4,652,477   \$5,385,624   \$0   \$0   \$5,385,624     Services for the Blind   \$1,886,566   \$1,965,700   \$0   \$0   \$1,965,700     County Operations   \$47,886,932   \$48,185,582   \$0   \$0   \$48,185,582     TOTAL HUMAN SERVICES FUND STATE GENERAL GOV'T FUND     Dept. of Ark. Heritage   \$8,056,879   \$1,572,913,262   \$64,123,904   \$0   \$1,737,037,166     Dept. of Itabor   \$3,227,555   \$3,227,813   \$0   \$0   \$1,771,6231     Dept. of Higher Education   \$11,399,182   \$11,401,648   \$0   \$0   \$14,140,648     Dept. of Economic Development   \$11,278,566   \$14,815,619   \$0   \$0   \$14,815,619     Dept. of Correction   \$33,3186,149   \$358,381,920   \$2,609,818   \$0   \$30,4017,466     Dept. of Correction   \$37,910,105   \$9,313,129   \$0   \$0   \$14,815,619     Dept. of Parks & Tourism   \$20,425,108   \$20,775,547   \$0   \$0   \$9,313,129     Dept. of Parks & Tourism   \$20,425,108   \$20,775,547   \$0   \$0   \$3,965,422     Miscellaneous Agencies   \$58,760,822   \$60,393,652   \$954,718   \$0   \$0   \$3,965,422     Miscellaneous Agencies   \$58,760,822   \$60,393,652   \$954,718   \$0   \$0   \$31,298,656     County Jail Reimbursement   \$12,984,053   \$12,984,053   \$12,984,053     Dept. de						
DHS-Grants						
Behavioral Health Services         \$101,604,223         \$96,415,813         \$2,500,000         \$0         \$98,915,813           Provider Services & Quality         \$4,652,477         \$5,385,624         \$0         \$0         \$5,385,624           Services for the Blind         \$1,886,566         \$1,965,700         \$0         \$0         \$1,965,700           County Operations         \$47,886,932         \$48,185,582         \$0         \$0         \$48,185,582           TOTAL HUMAN SERVICES FUND         \$1,668,800,679         \$1,672,913,262         \$64,123,904         \$0         \$1,737,037,166           STATE GENERAL GOV'T FUND         \$8,056,879         \$7,512,712         \$0         \$0         \$17,716,231           Dept. of Ark. Heritage         \$8,056,879         \$7,512,712         \$0         \$0         \$17,716,231           Dept. of Agriculture         \$17,298,621         \$17,716,231         \$0         \$0         \$17,716,231           Dept. of Higher Education         \$11,399,182         \$11,401,448         \$0         \$0         \$11,401,488           Dept. of Economic Development         \$11,278,566         \$14,815,619         \$0         \$0         \$14,815,619           Dept. of Correction         \$353,816,149         \$358,381,920         \$2,609,818         \$0 </td <td></td> <td></td> <td></td> <td></td> <td></td> <td></td>						
Provider Services & Quality         \$4,652,477         \$5,385,624         \$0         \$0         \$5,385,624           Services for the Blind         \$1,886,566         \$1,965,700         \$0         \$0         \$1,965,700           County Operations         \$47,886,932         \$48,185,582         \$0         \$0         \$48,185,582           TOTAL HUMAN SERVICES FUND STATE GENERAL GOV'T FUND         \$1,668,800,679         \$1,672,913,262         \$64,123,904         \$0         \$1,737,037,166           Dept. of Ark. Heritage         \$8,056,879         \$7,512,712         \$0         \$0         \$7,512,712           Dept. of Labor         \$3,227,555         \$3,227,813         \$0         \$0         \$17,716,231           Dept. of Higher Education         \$11,399,182         \$11,401,648         \$0         \$0         \$11,401,648           Dept. of Economic Development         \$11,278,566         \$40,017,466         \$0         \$0         \$40,017,466           Dept. of Correction         \$353,186,149         \$3558,381,920         \$2,609,818         \$0         \$360,991,738           Dept. of Community Correction         \$87,984,370         \$91,025,675         \$2,465,958         \$0         \$93,491,633           State Military Department         \$9,313,129         \$0         \$0						
Services for the Blind   \$1,886,566   \$1,965,700   \$0   \$0   \$1,965,700   \$0   \$48,185,582   \$0   \$0   \$48,185,582   \$0   \$0   \$48,185,582   \$0   \$0   \$48,185,582   \$0   \$0   \$48,185,582   \$0   \$0   \$48,185,582   \$0   \$0   \$48,185,582   \$0   \$0   \$48,185,582   \$0   \$0   \$48,185,582   \$0   \$0   \$1,737,037,166   \$0   \$0   \$1,746,000   \$0   \$1,746,000   \$0   \$1,746,000   \$0   \$0   \$1,746,000   \$0   \$0   \$1,746,000   \$0   \$0   \$0   \$0   \$0   \$0   \$0						
County Operations         \$47,886,932         \$48,185,582         \$0         \$48,185,582           TOTAL HUMAN SERVICES FUND STATE GENERAL GOV'T FUND Dept. of Ark. Heritage         \$1,668,800,679         \$1,672,913,262         \$64,123,904         \$0         \$1,737,037,166           Dept. of Ark. Heritage         \$8,056,879         \$7,512,712         \$0         \$0         \$7,512,712           Dept. of Agriculture         \$17,298,621         \$17,716,231         \$0         \$0         \$3,227,813           Dept. of Labor         \$3,227,555         \$3,227,813         \$0         \$0         \$3,227,813           Dept. of HEGrantls         \$40,017,466         \$40,017,466         \$0         \$0         \$11,401,648           Dept. of Economic Development         \$11,278,566         \$14,815,619         \$0         \$0         \$40,017,466           Dept. of Correction         \$353,186,149         \$358,381,920         \$2,609,818         \$0         \$360,991,738           State Military Department         \$9,310,105         \$9,313,129         \$0         \$0         \$9,313,129           Dept. of Parks & Tourism         \$20,425,108         \$20,775,547         \$0         \$0         \$20,775,547           Dept. of Environmental Quality         \$3,795,216         \$3,965,422         \$0         <						
TOTAL HUMAN SERVICES FUND STATE GENERAL GOV'T FUND         \$1,668,800,679         \$1,672,913,262         \$64,123,904         \$0         \$1,737,037,166           Dept. of Ark. Heritage Dept. of Agriculture         \$8,056,879         \$7,512,712         \$0         \$0         \$7,512,712           Dept. of Labor Dept. of Labor Dept. of Labor Dept. of Higher Education         \$3,227,555         \$3,227,813         \$0         \$0         \$37,271,6231           Dept. of Higher Education Dept. of Economic Development Dept. of Economic Development Dept. of Economic Development Dept. of Economic Development Dept. of Correction         \$11,278,566         \$40,017,466         \$0         \$0         \$14,815,619           Dept. of Correction Dept. of Correction Sa7,984,370         \$9353,186,149         \$358,381,920         \$2,609,818         \$0         \$360,991,738           Dept. of Parks & Tourism Dept. of Parks & Tourism Dept. of Environmental Quality Miscellaneous Agencies Sa8,768,212         \$9,310,105         \$9,313,129         \$0         \$9,313,129         \$0         \$9,313,48,370           TOTAL STATE GENERAL GOV'T County Aid         \$624,740,038         \$638,546,834         \$6,030,494         \$0         \$644,577,38           County Jail Reimbursement Crime Information System Sa7,59,593         \$3,759,593         \$3,759,593         \$3,759,593         \$0         \$3,759,593           Health Department Performance Fund Municipal Aid <td></td> <td></td> <td></td> <td></td> <td></td> <td></td>						
STATE GENERAL GOV'T FUND         \$8,056,879         \$7,512,712         \$0         \$0         \$7,512,712           Dept. of Ark. Heritage         \$17,298,621         \$17,716,231         \$0         \$0         \$17,716,231           Dept. of Labor         \$3,227,555         \$3,227,813         \$0         \$0         \$17,716,231           Dept. of Higher Education         \$11,399,182         \$11,401,648         \$0         \$0         \$11,401,648           Dept. of H.EGrants         \$40,017,466         \$40,017,466         \$0         \$0         \$40,017,466           Dept. of Economic Development         \$11,278,566         \$14,815,619         \$0         \$0         \$14,815,619           Dept. of Correction         \$353,186,149         \$358,381,920         \$2,609,818         \$0         \$360,991,738           Dept. of Community Correction         \$37,984,370         \$91,025,675         \$2,465,958         \$0         \$33,491,633           State Military Department         \$9,310,105         \$9,313,129         \$0         \$0         \$9,313,129           Dept. of Parks & Tourism         \$20,425,108         \$20,775,547         \$0         \$0         \$3,965,422           Miscellaneous Agencies         \$58,760,822         \$60,393,65,422         \$0         \$0         \$				•		
Dept. of Agriculture         \$17,298,621         \$17,716,231         \$0         \$0         \$17,716,231           Dept. of Labor         \$3,227,555         \$3,227,813         \$0         \$0         \$3,227,813           Dept. of Higher Education         \$11,399,182         \$11,401,648         \$0         \$0         \$11,401,648           Dept. of H.EGrants         \$40,017,466         \$40,017,466         \$0         \$0         \$40,017,466           Dept. of Economic Development         \$11,278,566         \$14,815,619         \$0         \$0         \$14,815,619           Dept. of Correction         \$353,186,149         \$358,381,920         \$2,609,818         \$0         \$360,991,738           Dept. of Community Correction         \$87,984,370         \$91,025,675         \$2,465,958         \$0         \$93,491,633           State Military Department         \$9,310,105         \$9,313,129         \$0         \$0         \$9,313,129           Dept. of Environmental Quality         \$3,795,216         \$3,965,422         \$0         \$0         \$3,965,422           Miscellaneous Agencies         \$58,760,822         \$60,393,652         \$954,718         \$0         \$61,348,370           TOTAL STATE GENERAL GOV'T         \$624,740,038         \$638,546,834         \$6,030,494         \$0<		\$1,000,000,079	\$1,072,913,202	\$04,123, <del>9</del> 04	<b>Φ</b> 0	\$1,737,037,100
Dept. of Labor         \$3,227,555         \$3,227,813         \$0         \$0         \$3,227,813           Dept. of Higher Education         \$11,399,182         \$11,401,648         \$0         \$0         \$11,401,648           Dept. of H.EGrants         \$40,017,466         \$40,017,466         \$0         \$0         \$40,017,466           Dept. of Cornection         \$11,278,566         \$14,815,619         \$0         \$0         \$14,815,619           Dept. of Corneunity Correction         \$87,984,370         \$91,025,675         \$2,609,818         \$0         \$360,991,738           Dept. of Community Correction         \$87,984,370         \$91,025,675         \$2,465,958         \$0         \$93,313,129           Dept. of Parks & Tourism         \$9,310,105         \$9,313,129         \$0         \$0         \$9,313,129           Dept. of Environmental Quality         \$3,795,216         \$3,965,422         \$0         \$0         \$3,965,422           Miscellaneous Agencies         \$58,760,822         \$60,393,652         \$954,718         \$0         \$641,348,370           TOTAL STATE GENERAL GOV'T         \$624,740,038         \$638,546,834         \$6,030,494         \$0         \$644,577,328           County Aid         \$21,428,616         \$21,428,616         \$0         \$0		\$8,056,879		\$0	\$0	\$7,512,712
Dept. of Higher Education         \$11,399,182         \$11,401,648         \$0         \$0         \$11,401,648           Dept. of H.EGrants         \$40,017,466         \$40,017,466         \$0         \$0         \$40,017,466           Dept. of Economic Development         \$11,278,566         \$14,815,619         \$0         \$0         \$14,815,619           Dept. of Correction         \$353,186,149         \$358,381,920         \$2,609,818         \$0         \$360,991,738           Dept. of Community Correction         \$87,984,370         \$91,025,675         \$2,465,958         \$0         \$93,491,633           State Military Department         \$9,310,105         \$9,313,129         \$0         \$0         \$93,131,129           Dept. of Parks & Tourism         \$20,425,108         \$20,775,547         \$0         \$0         \$9,313,129           Dept. of Environmental Quality         \$3,795,216         \$3,965,422         \$0         \$0         \$20,775,547           Dept. of Environmental Quality         \$3,795,216         \$3,965,422         \$0         \$0         \$3,965,422           Miscellaneous Agencies         \$58,760,822         \$60,393,652         \$954,718         \$0         \$644,577,328           County Aid         \$21,428,616         \$21,428,616         \$0         \$0 <td>Dept. of Agriculture</td> <td>\$17,298,621</td> <td>\$17,716,231</td> <td>\$0</td> <td>\$0</td> <td>\$17,716,231</td>	Dept. of Agriculture	\$17,298,621	\$17,716,231	\$0	\$0	\$17,716,231
Dept. of Higher Education         \$11,399,182         \$11,401,648         \$0         \$0         \$11,401,648           Dept. of H.EGrants         \$40,017,466         \$40,017,466         \$0         \$0         \$40,017,466           Dept. of Economic Development         \$11,278,566         \$14,815,619         \$0         \$0         \$14,815,619           Dept. of Correction         \$353,186,149         \$358,381,920         \$2,609,818         \$0         \$360,991,738           Dept. of Community Correction         \$87,984,370         \$91,025,675         \$2,465,958         \$0         \$93,491,633           State Military Department         \$9,310,105         \$9,313,129         \$0         \$0         \$93,131,129           Dept. of Parks & Tourism         \$20,425,108         \$20,775,547         \$0         \$0         \$93,313,129           Dept. of Environmental Quality         \$3,795,216         \$3,965,422         \$0         \$0         \$20,775,547           Dept. of Environmental Quality         \$3,795,216         \$3,965,422         \$0         \$0         \$3,965,422           Miscellaneous Agencies         \$58,760,822         \$60,393,652         \$954,718         \$0         \$644,577,328           County Aid         \$21,428,616         \$21,428,616         \$0         \$0 <td></td> <td>\$3,227,555</td> <td>\$3,227,813</td> <td>\$0</td> <td>\$0</td> <td>\$3,227,813</td>		\$3,227,555	\$3,227,813	\$0	\$0	\$3,227,813
Dept. of H.EGrants         \$40,017,466         \$40,017,466         \$0         \$0         \$40,017,466           Dept. of Economic Development         \$11,278,566         \$14,815,619         \$0         \$0         \$14,815,619           Dept. of Correction         \$353,186,149         \$358,381,920         \$2,609,818         \$0         \$360,991,738           Dept. of Community Correction         \$87,984,370         \$91,025,675         \$2,465,958         \$0         \$93,491,633           State Military Department         \$9,310,105         \$9,313,129         \$0         \$0         \$9,313,129           Dept. of Parks & Tourism         \$20,425,108         \$20,775,547         \$0         \$0         \$9,313,129           Dept. of Environmental Quality         \$3,795,216         \$3,965,422         \$0         \$0         \$3,965,422           Miscellaneous Agencies         \$58,760,822         \$60,393,652         \$954,718         \$0         \$644,577,328           County Aid         \$21,428,616         \$21,428,616         \$0         \$0         \$21,428,616           County Jail Reimbursement         \$18,263,607         \$18,263,607         \$0         \$0         \$3,759,593           Child Support Enforcement         \$12,984,053         \$12,984,053         \$0         \$0	Dept. of Higher Education	\$11,399,182	\$11,401,648	\$0	\$0	
Dept. of Economic Development         \$11,278,566         \$14,815,619         \$0         \$0         \$14,815,619           Dept. of Correction         \$353,186,149         \$358,381,920         \$2,609,818         \$0         \$360,991,738           Dept. of Community Correction         \$87,984,370         \$91,025,675         \$2,465,958         \$0         \$93,491,633           State Military Department         \$9,310,105         \$9,313,129         \$0         \$0         \$9,313,129           Dept. of Parks & Tourism         \$20,425,108         \$20,775,547         \$0         \$0         \$9,313,129           Dept. of Environmental Quality         \$3,795,216         \$3,965,422         \$0         \$0         \$3,965,422           Miscellaneous Agencies         \$58,760,822         \$60,393,652         \$954,718         \$0         \$61,348,370           TOTAL STATE GENERAL GOV'T         \$624,740,038         \$638,546,834         \$6,030,494         \$0         \$644,577,328           County Aid         \$21,428,616         \$21,428,616         \$0         \$0         \$21,428,616           County Jail Reimbursement         \$18,263,607         \$18,263,607         \$0         \$0         \$18,263,607           Crime Information System         \$3,759,593         \$3,759,593         \$0 <t< td=""><td></td><td></td><td></td><td>\$0</td><td>\$0</td><td></td></t<>				\$0	\$0	
Dept. of Correction         \$353,186,149         \$358,381,920         \$2,609,818         \$0         \$360,991,738           Dept. of Community Correction         \$87,984,370         \$91,025,675         \$2,465,958         \$0         \$93,491,633           State Military Department         \$9,310,105         \$9,313,129         \$0         \$0         \$9,313,129           Dept. of Parks & Tourism         \$20,425,108         \$20,775,547         \$0         \$0         \$20,775,547           Dept. of Environmental Quality         \$3,795,216         \$3,965,422         \$0         \$0         \$3,965,422           Miscellaneous Agencies         \$58,760,822         \$60,393,652         \$954,718         \$0         \$3,965,422           Miscellaneous Agencies         \$58,760,822         \$60,393,652         \$954,718         \$0         \$3,965,422           Miscellaneous Agencies         \$58,760,822         \$60,393,652         \$954,718         \$0         \$61,348,370           TOTAL STATE GENERAL GOV'T         \$624,740,038         \$638,546,834         \$6,030,494         \$0         \$644,577,328           County Aid         \$21,428,616         \$21,428,616         \$0         \$0         \$21,428,616           County Jail Reimbursement         \$18,263,607         \$18,263,607         \$0						
Dept. of Community Correction         \$87,984,370         \$91,025,675         \$2,465,958         \$0         \$93,491,633           State Military Department         \$9,310,105         \$9,313,129         \$0         \$0         \$9,313,129           Dept. of Parks & Tourism         \$20,425,108         \$20,775,547         \$0         \$0         \$20,775,547           Dept. of Environmental Quality         \$3,795,216         \$3,965,422         \$0         \$0         \$3,965,422           Miscellaneous Agencies         \$58,760,822         \$60,393,652         \$954,718         \$0         \$61,348,370           TOTAL STATE GENERAL GOV'T         \$624,740,038         \$638,546,834         \$6,030,494         \$0         \$644,577,328           County Aid         \$21,428,616         \$21,428,616         \$0         \$0         \$21,428,616           County Jail Reimbursement         \$18,263,607         \$18,263,607         \$0         \$0         \$3,759,593           Crime Information System         \$3,759,593         \$3,759,593         \$0         \$0         \$3,759,593           Child Support Enforcement         \$12,984,053         \$12,984,053         \$0         \$0         \$12,984,053           Health Department         \$78,491,994         \$81,904,015         \$0         \$0						
State Military Department         \$9,310,105         \$9,313,129         \$0         \$0         \$9,313,129           Dept. of Parks & Tourism         \$20,425,108         \$20,775,547         \$0         \$0         \$20,775,547           Dept. of Environmental Quality         \$3,795,216         \$3,965,422         \$0         \$0         \$3,965,422           Miscellaneous Agencies         \$58,760,822         \$60,393,652         \$954,718         \$0         \$61,348,370           TOTAL STATE GENERAL GOV'T         \$624,740,038         \$638,546,834         \$6,030,494         \$0         \$644,577,328           County Aid         \$21,428,616         \$21,428,616         \$0         \$0         \$21,428,616           County Jail Reimbursement         \$18,263,607         \$18,263,607         \$0         \$0         \$18,263,607           Crime Information System         \$3,759,593         \$3,759,593         \$0         \$0         \$3,759,593           Child Support Enforcement         \$12,984,053         \$12,984,053         \$0         \$0         \$12,984,053           Health Department         \$78,491,994         \$81,904,015         \$0         \$0         \$81,904,015           Performance Fund         \$24,000,000         \$3,000,000         \$0         \$14,785,000         \$14,785,						
Dept. of Parks & Tourism         \$20,425,108         \$20,775,547         \$0         \$0         \$20,775,547           Dept. of Environmental Quality         \$3,795,216         \$3,965,422         \$0         \$0         \$3,965,422           Miscellaneous Agencies         \$58,760,822         \$60,393,652         \$954,718         \$0         \$61,348,370           TOTAL STATE GENERAL GOV'T         \$624,740,038         \$638,546,834         \$6,030,494         \$0         \$644,577,328           County Aid         \$21,428,616         \$21,428,616         \$0         \$0         \$21,428,616           County Jail Reimbursement         \$18,263,607         \$18,263,607         \$0         \$0         \$18,263,607           Crime Information System         \$3,759,593         \$3,759,593         \$0         \$0         \$12,984,053           Child Support Enforcement         \$12,984,053         \$12,984,053         \$0         \$0         \$12,984,053           Health Department         \$78,491,994         \$81,904,015         \$0         \$0         \$81,904,015           Performance Fund         \$24,000,000         \$0         \$0         \$14,785,000         \$14,785,000           Motor Vehicle Acquisition         \$3,000,000         \$3,000,000         \$0         \$0         \$29,372,099 <td></td> <td></td> <td></td> <td></td> <td></td> <td></td>						
Dept. of Environmental Quality         \$3,795,216         \$3,965,422         \$0         \$0         \$3,965,422           Miscellaneous Agencies         \$58,760,822         \$60,393,652         \$954,718         \$0         \$61,348,370           TOTAL STATE GENERAL GOV'T         \$624,740,038         \$638,546,834         \$6,030,494         \$0         \$644,577,328           County Aid         \$21,428,616         \$21,428,616         \$0         \$0         \$21,428,616           County Jail Reimbursement         \$18,263,607         \$18,263,607         \$0         \$0         \$18,263,607           Crime Information System         \$3,759,593         \$3,759,593         \$0         \$0         \$12,984,053           Child Support Enforcement         \$12,984,053         \$12,984,053         \$0         \$0         \$12,984,053           Health Department         \$78,491,994         \$81,904,015         \$0         \$0         \$81,904,015           Performance Fund         \$24,000,000         \$0         \$0         \$14,785,000         \$14,785,000           Motor Vehicle Acquisition         \$3,000,000         \$3,000,000         \$0         \$0         \$3,000,000           Municipal Aid         \$29,372,099         \$29,372,099         \$0         \$0         \$29,372,099						
Miscellaneous Agencies         \$58,760,822         \$60,393,652         \$954,718         \$0         \$61,348,370           TOTAL STATE GENERAL GOV'T         \$624,740,038         \$638,546,834         \$6,030,494         \$0         \$644,577,328           County Aid         \$21,428,616         \$21,428,616         \$0         \$0         \$21,428,616           County Jail Reimbursement         \$18,263,607         \$18,263,607         \$0         \$0         \$18,263,607           Crime Information System         \$3,759,593         \$3,759,593         \$0         \$0         \$3,759,593           Child Support Enforcement         \$12,984,053         \$12,984,053         \$0         \$0         \$12,984,053           Health Department         \$78,491,994         \$81,904,015         \$0         \$0         \$81,904,015           Performance Fund         \$24,000,000         \$0         \$0         \$14,785,000         \$14,785,000           Motor Vehicle Acquisition         \$3,000,000         \$3,000,000         \$0         \$0         \$3,000,000           Municipal Aid         \$29,372,099         \$29,372,099         \$0         \$0         \$29,372,099           State Police         \$3,864,840         \$3,864,840         \$0         \$0         \$3,864,840						
TOTAL STATE GENERAL GOV'T         \$624,740,038         \$638,546,834         \$6,030,494         \$0         \$644,577,328           County Aid         \$21,428,616         \$21,428,616         \$0         \$0         \$21,428,616           County Jail Reimbursement         \$18,263,607         \$18,263,607         \$0         \$0         \$18,263,607           Crime Information System         \$3,759,593         \$3,759,593         \$0         \$0         \$3,759,593           Child Support Enforcement         \$12,984,053         \$12,984,053         \$0         \$0         \$12,984,053           Health Department         \$78,491,994         \$81,904,015         \$0         \$0         \$81,904,015           Performance Fund         \$24,000,000         \$0         \$0         \$14,785,000         \$14,785,000           Motor Vehicle Acquisition         \$3,000,000         \$3,000,000         \$0         \$0         \$3,000,000           Municipal Aid         \$29,372,099         \$29,372,099         \$0         \$0         \$29,372,099           State Police         \$66,375,577         \$69,308,454         \$2,304,001         \$0         \$71,612,455           Dept. of Workforce Services         \$3,864,840         \$3,864,840         \$0         \$0         \$3,864,840						
County Aid         \$21,428,616         \$21,428,616         \$0         \$0         \$21,428,616           County Jail Reimbursement         \$18,263,607         \$18,263,607         \$0         \$0         \$18,263,607           Crime Information System         \$3,759,593         \$3,759,593         \$0         \$0         \$3,759,593           Child Support Enforcement         \$12,984,053         \$12,984,053         \$0         \$0         \$12,984,053           Health Department         \$78,491,994         \$81,904,015         \$0         \$0         \$81,904,015           Performance Fund         \$24,000,000         \$0         \$0         \$14,785,000         \$14,785,000           Motor Vehicle Acquisition         \$3,000,000         \$3,000,000         \$0         \$0         \$3,000,000           Municipal Aid         \$29,372,099         \$29,372,099         \$0         \$0         \$29,372,099           State Police         \$66,375,577         \$69,308,454         \$2,304,001         \$0         \$71,612,455           Dept. of Workforce Services         \$3,864,840         \$3,864,840         \$0         \$0         \$3,864,840						
County Jail Reimbursement         \$18,263,607         \$18,263,607         \$0         \$18,263,607           Crime Information System         \$3,759,593         \$3,759,593         \$0         \$0         \$3,759,593           Child Support Enforcement         \$12,984,053         \$12,984,053         \$0         \$0         \$12,984,053           Health Department         \$78,491,994         \$81,904,015         \$0         \$0         \$81,904,015           Performance Fund         \$24,000,000         \$0         \$0         \$14,785,000         \$14,785,000           Motor Vehicle Acquisition         \$3,000,000         \$3,000,000         \$0         \$0         \$3,000,000           Municipal Aid         \$29,372,099         \$29,372,099         \$0         \$0         \$29,372,099           State Police         \$66,375,577         \$69,308,454         \$2,304,001         \$0         \$71,612,455           Dept. of Workforce Services         \$3,864,840         \$3,864,840         \$0         \$0         \$3,864,840						
Crime Information System         \$3,759,593         \$3,759,593         \$0         \$0         \$3,759,593           Child Support Enforcement         \$12,984,053         \$12,984,053         \$0         \$0         \$12,984,053           Health Department         \$78,491,994         \$81,904,015         \$0         \$0         \$81,904,015           Performance Fund         \$24,000,000         \$0         \$0         \$14,785,000         \$14,785,000           Motor Vehicle Acquisition         \$3,000,000         \$3,000,000         \$0         \$0         \$3,000,000           Municipal Aid         \$29,372,099         \$29,372,099         \$0         \$0         \$29,372,099           State Police         \$66,375,577         \$69,308,454         \$2,304,001         \$0         \$71,612,455           Dept. of Workforce Services         \$3,864,840         \$3,864,840         \$0         \$0         \$3,864,840						
Child Support Enforcement         \$12,984,053         \$12,984,053         \$0         \$12,984,053           Health Department         \$78,491,994         \$81,904,015         \$0         \$0         \$81,904,015           Performance Fund         \$24,000,000         \$0         \$0         \$14,785,000         \$14,785,000           Motor Vehicle Acquisition         \$3,000,000         \$3,000,000         \$0         \$0         \$3,000,000           Municipal Aid         \$29,372,099         \$29,372,099         \$0         \$0         \$29,372,099           State Police         \$66,375,577         \$69,308,454         \$2,304,001         \$0         \$71,612,455           Dept. of Workforce Services         \$3,864,840         \$3,864,840         \$0         \$0         \$3,864,840						
Health Department         \$78,491,994         \$81,904,015         \$0         \$0         \$81,904,015           Performance Fund         \$24,000,000         \$0         \$0         \$14,785,000         \$14,785,000           Motor Vehicle Acquisition         \$3,000,000         \$3,000,000         \$0         \$0         \$3,000,000           Municipal Aid         \$29,372,099         \$29,372,099         \$0         \$0         \$29,372,099           State Police         \$66,375,577         \$69,308,454         \$2,304,001         \$0         \$71,612,455           Dept. of Workforce Services         \$3,864,840         \$3,864,840         \$0         \$0         \$3,864,840						
Performance Fund         \$24,000,000         \$0         \$0         \$14,785,000         \$14,785,000           Motor Vehicle Acquisition         \$3,000,000         \$3,000,000         \$0         \$0         \$3,000,000           Municipal Aid         \$29,372,099         \$29,372,099         \$0         \$0         \$29,372,099           State Police         \$66,375,577         \$69,308,454         \$2,304,001         \$0         \$71,612,455           Dept. of Workforce Services         \$3,864,840         \$3,864,840         \$0         \$0         \$3,864,840					·	
Motor Vehicle Acquisition         \$3,000,000         \$3,000,000         \$0         \$3,000,000           Municipal Aid         \$29,372,099         \$29,372,099         \$0         \$0         \$29,372,099           State Police         \$66,375,577         \$69,308,454         \$2,304,001         \$0         \$71,612,455           Dept. of Workforce Services         \$3,864,840         \$3,864,840         \$0         \$0         \$3,864,840						
Municipal Aid         \$29,372,099         \$29,372,099         \$0         \$0         \$29,372,099           State Police         \$66,375,577         \$69,308,454         \$2,304,001         \$0         \$71,612,455           Dept. of Workforce Services         \$3,864,840         \$3,864,840         \$0         \$0         \$3,864,840						
State Police         \$66,375,577         \$69,308,454         \$2,304,001         \$0         \$71,612,455           Dept. of Workforce Services         \$3,864,840         \$3,864,840         \$0         \$0         \$3,864,840	The state of the s					
Dept. of Workforce Services \$3,864,840 \$3,864,840 \$0 \$3,864,840	•					
TOTAL OTHER FUNDS   \$261,540,379   \$243,885,277 \$2,304,001 \$14,785,000   \$260,974,278						
	TOTAL OTHER FUNDS	\$261,540,379	\$243,885,277	\$2,304,001	\$14,785,000	\$260,974,278

Page 2 of 2 2019-2020 FISCAL YEAR

Page 2 of 2			2020 FISCAL YEA		
FUND ACCOUNTS	FY 2018-19	"A"	"B"	"C"	TOTAL
INST'S OF HIGHER EDUCATION					
Four Year Institutions:					
Arkansas State University	\$59,090,991	\$58,876,246	\$0	\$0	\$58,876,246
Arkansas Tech University	\$32,910,223	\$32,538,697	\$271,166	\$0	\$32,809,863
Henderson State University	\$18,971,741	\$18,971,741	\$75,980	\$0	\$19,047,721
Southern Arkansas University	\$16,072,947	\$15,740,826	\$1,801,893	\$0	\$17,542,719
UA-Fayetteville	\$122,494,054	\$118,711,855	\$3,304,143	\$0	\$122,015,998
UA - System	\$3,417,950	\$3,417,950	\$61,523	\$0	\$3,479,473
UA - Archeological Survey	\$2,327,380	\$2,327,380	\$41,893	\$0	\$2,369,273
UA - Agriculture	\$62,800,138	\$62,800,138	\$1,130,402	\$0	\$63,930,540
UA - Clinton School	\$2,295,575	\$2,295,575	\$41,320	\$0	\$2,336,895
UA - Criminal Justice Institute	\$1,825,769	\$1,825,769	\$32,864	\$0	\$1,858,633
UA - Math, Science and Arts School	\$1,113,015	\$1,113,015	\$20,034	\$0	\$1,133,049
U of A - Ft. Smith	\$20,594,615	\$20,574,769	\$0	\$0	\$20,574,769
UA-Little Rock	\$60,755,097	\$60,444,730	\$0	\$0	\$60,444,730
UA-Medical Sciences	\$86,456,661	\$86,456,661	\$1,556,220	\$0	\$88,012,881
UAMS - Child Safety Center	\$720,588	\$720,588	\$12,971	\$0	\$733,559
UAMS - Indigent Care	\$5,342,181	\$5,342,181	\$96,159	\$0	\$5,438,340
UAMS - Child Abuse/Rape/Dom.	\$735,000	\$735,000	\$13,230	\$0	\$748,230
UAMS - Pediatrics/Psychiatric	\$1,950,000	\$1,950,000	\$35,100	\$0	\$1,985,100
UA-Monticello	\$15,946,042	\$15,786,582	\$0	\$0	\$15,786,582
UA-Pine Bluff	\$25,567,663	\$25,567,663	\$279,922	\$0	\$25,847,585
University of Central Arkansas	\$53,710,747	\$53,645,852	\$655,962	\$0	\$54,301,814
Sub-Total Four Year	\$595,098,377	\$589,843,218	\$9,430,782	\$0	\$599,274,000
Two Year Institutions:	, , , , , , , , , , , , , , , , , , , ,	, , ,	, ,		, , , , , , , , , , , , , , , , , , , ,
Arkansas Northeastern College	\$8,577,052	\$8,491,281	\$0	\$0	\$8,491,281
Arkansas State University - Beebe	\$12,901,624	\$11,929,786	\$0	\$0	\$11,929,786
Arkansas State UnivMountain Home	\$3,741,956	\$3,684,591	\$156,235	\$0	\$3,840,826
Arkansas State University - Newport	\$6,721,164	\$6,052,216	\$921,406	\$0	\$6,973,622
Cossatot CC of UA	\$3,716,038	\$3,429,760	\$182,842	\$0	\$3,612,602
East Arkansas Cmty. College	\$8,432,459	\$8,348,134	\$0	\$0	\$8,348,134
Arkansas State University - MidSouth	\$3,938,447	\$3,896,588	\$48,912	\$0	\$3,945,500
ASU - Mid-South - ADTEC	\$1,500,000	\$1,500,000	\$27,000	\$0	\$1,527,000
National Park College	\$9,046,489	\$8,956,024	\$0	\$0	\$8,956,024
North Arkansas College	\$8,006,028	\$7,925,968	\$0	\$0	\$7,925,968
NorthWest Arkansas Cmty. College	\$10,619,202	\$10,619,202	\$787,056	\$0	\$11,406,258
Phillips Cmty. College of the UA	\$9,063,088	\$8,972,457	\$0	\$0	\$8,972,457
U of A - Cmty. College at Rich	\$3,206,869	\$3,174,800	\$0	\$0	\$3,174,800
Southern Ark. University - Tech	\$5,705,511	\$5,648,456	\$0	\$0	\$5,648,456
SAU - Tech - Environmental Control	\$368,404	\$368,404	\$6,631	\$0	\$375,035
SAU - Tech - Fire Training	\$1,651,221	\$1,651,221	\$29,722	\$0	\$1,680,943
South Arkansas Cmty. College	\$6,034,307	\$6,034,307	\$218,484	\$0	\$6,252,791
U of A - Cmty. College at Batesville	\$4,131,061	\$4,131,061	\$64,112	\$0	\$4,195,173
U of A - Cmty. College at Hope-	\$4,555,914	\$4,536,917	\$475,943	\$0	\$5,012,860
U of A - Cmty. College at Morrilton	\$5,022,155	\$4,985,709	\$0	\$0	\$4,985,709
Sub-Total Two Year	\$116,938,989	\$114,336,882	\$2,918,343	\$0	\$117,255,225
Technical Colleges:	Ψ110,730,707	Ψ114,330,002	ΨΖ, / ΙΟ, 343	ΨΟ	Ψ117,233,223
Black River	\$6,113,516	\$6,052,381	\$0	\$0	\$6,052,381
College of the Ouachitas	\$3,559,326	\$3,523,733	\$0 \$0	\$0 \$0	\$3,523,733
Ozarka College	\$3,126,475	\$3,095,210	\$0 \$0	\$0 \$0	\$3,095,210
U of A - Pulaski	\$15,137,437	\$14,986,063	\$0 \$0	\$0 \$0	\$14,986,063
Southeast Arkansas College	\$5,636,798	\$5,580,430	\$0 \$0	\$0 \$0	\$5,580,430
Sub-Total Technical Colleges	\$33,573,552	\$3,300,430	\$0 \$0	\$0 \$0	\$33,237,817
TOTAL INST'S OF HIGHER ED.	\$745,610,918	\$737,417,917	\$12,349,125	\$0 \$0	\$749,767,042
Rainy Day Funds	\$15,877,476	\$15,877,476	\$0	\$0	\$15,877,476
Medicaid Trust Fund	\$5,909,000	\$5,909,000	\$0	\$0	\$5,909,000
GRAND TOTAL	\$5,626,034,615	\$5,619,794,625	\$115,626,130	\$14,785,000	\$5,750,205,755
*Existing Fund Ralances in the Performan	oo Fund will be util	zad aa naadad ta fund	colony obligations	amaatad bu tha Cama	ral Assembly

<sup>\*</sup>Existing Fund Balances in the Performance Fund will be utilized as needed to fund salary obligations enacted by the General Assembly

Fiscal Year 2020 - Miscellaneous Agencies Fund – Allocation in Act 1024 of 2019

FUND ACCOUNTS  AVAILABLE UNDER RSA-FY19  LESS: DFA - State's Contributions  31.472,313  AVAILABLE FUNDING FOR REMAINDER:  \$57,288,509  Distribution to Agencies  PC & E - Commission Expenses  \$3,936  AEDC - Division of Science and Technology  AEDC - By Research Grants  \$1,543,678  AEDC - St Research Grants  \$2,216,647  \$2,316,647  \$3,647  \$3,647		FY19	Ci	scal Year 2020	1
AVAILABLE LINDER RSA-FY19	FUND ACCOUNTS		"Δ"	"R"	TOTAL
AVAILABLE FUNDING FOR EMAINDER:   \$57,288,599   \$58,871,339   \$59,876,057				_	
AVAILABLE FUNDING FOR REMAINDER:   \$57,288,509   Distribution to Agencies					
Distribution to Agencies   S3,936   AEDC - Division of Science and Technology   \$1,254,184   \$0   \$0   \$0   AEDC - Division of Science and Technology   \$1,254,184   \$0   \$0   \$0   \$0   AEDC - Rose actor Grants   \$1,543,678   \$0   \$0   \$0   \$0   AEDC - Rose actor Grants   \$1,543,678   \$0   \$0   \$0   \$0   Assessment Coordination Dept.   \$534,449   \$536,172   \$0   \$536,172   \$0   \$536,172   \$0   \$536,172   \$0   \$536,172   \$0   \$0   \$0   \$0   \$0   \$0   \$0   \$					
P.C. & E. Commission Expenses         \$3,936         \$0         \$0           AEDC - Division of Science and Technology         \$1,254,184         \$0         \$0         \$0           AEDC - Bural Services Division         \$919,120         \$0         \$0         \$0           AEDC - Rural Services Division         \$919,120         \$0         \$0         \$0           ASSESSment Coordination Dept.         \$534,449         \$536,172         \$0         \$36,6172           Capitol Zoning Commission         \$237,002         \$223,2357         \$0         \$23,6172           Crime Laboratory         \$3,764,099         \$9,241,563         \$939,718         \$10,181,281           Dept. of Emergency Management         \$1,883,196         \$2,318,995         \$0         \$2,318,995           Deft. of Veterans Affairs         \$2,316,647         \$2,318,995         \$0         \$2,318,995           DFA - Building Authority Division         \$2,123,383         \$2,115,187         \$0         \$2,318,995           DFA - Deal Dustice Norial Abuse/Violence         \$63,354         \$36,447         \$36,447         \$36,447         \$36,447           DFA - Child Welfare Restructuring         \$273,485         \$273,485         \$0         \$273,485           DFA - Various Grantis & Expenses         \$1		Ψ01/200/007	Ψοσίοι τίσοι	Ψ701,710	ψ07,020,007
AEDC - Division of Science and Technology AEDC - DST Research Grants \$1,543,678 AEDC - Nural Services Division \$191,120 Assessment Coordination Dept. \$534,449 \$536,172 \$0 \$532,470 Crime Laboratory \$8,764,099 \$9,241,563 \$93,97,18 \$10,181,281 Dept. of Femergency Management \$1,883,196 Dept. of Veterans Affairs \$2,316,647 DFA - Alcohol Beverage Control \$2,413,463 DFA - Building Authority Division \$2,413,463 DFA - Building Authority Division \$2,413,463 DFA - Developmental Disabilities Council \$36,447 \$		\$3 936	\$0	\$0	\$0
AEDC - Rural Services Division \$11,543,678 \$0 \$0 \$0 \$0 \$0 AEDC - Rural Services Division \$919,120 \$0 \$0 \$0 \$0 Assessment Coordination Dept. \$534,449 \$536,172 \$0 \$0 \$536,174 \$0 \$0 \$10,149,149 \$0 \$0 \$19,149,149 \$0 \$19,149,14					
AEDEC - Rural Services Division   \$919,120   \$0   \$0   \$0   Assessment Coordination Dept.   \$534,449   \$536,172   \$0   \$536,172   \$0   \$252,357   \$0   \$252,3485   \$0   \$273,485   \$0   \$273					
Assessment Coordination Dept.         \$534 449         \$536,172         \$0         \$336,172           Capitol Zonina Commission         \$237,002         \$252,357         \$0         \$252,357           Crime Laboratory         \$8,764,099         \$9,241,563         \$939,718         \$10,181,281           Dept. of Veterans Affairs         \$2,316,647         \$2,318,985         \$0         \$1,914,924           Dept. of Veterans Affairs         \$2,316,647         \$2,318,985         \$0         \$2,318,985           DFA - Alcohol Beverage Control         \$2,413,463         \$2,984,416         \$0         \$2,984,416           DFA - Building Authority Division         \$2,138,985         \$0         \$2,318,985           DFA - Boulding Authority Division         \$2,134,463         \$2,984,416         \$0         \$2,984,416           DFA - Deptopmental Disabilities Council         \$36,447         \$0         \$2,151,817         \$0         \$2,115,187           DFA - Child Wellare Restructuring         \$273,485         \$0         \$63,554         \$63,554         \$63,554         \$0         \$56,555           DFA - Child Wellare Restructuring         \$273,485         \$0         \$3,497,594         \$3,497,594         \$3,497,594         \$3,497,594         \$3,497,594         \$3,497,594         \$3,497,594 <td></td> <td></td> <td></td> <td></td> <td>·</td>					·
Capitol Zonina Commission         \$237,002         \$252,357         \$0         \$252,357           Crime Laboratory         \$8,764,099         \$9,241,563         \$939,718         \$10,181,281           Dept. of Emergency Management         \$1,883,196         \$1,914,924         \$0         \$1,914,924           Dept. of Veterans Affairs         \$2,316,647         \$2,318,985         \$0         \$2,218,985           DFA - Alcohol Beverage Control         \$2,2413,463         \$2,984,416         \$0         \$2,284,416           DFA - Building Authority Division         \$2,123,838         \$2,115,187         \$0         \$2,115,187           DFA - Developmental Disabilities Council         \$36,447         \$36,447         \$0         \$36,447           DFA - Developmental Disabilities Council         \$36,447         \$36,447         \$0         \$36,454           DFA - Child Welfare Restructuring         \$273,485         \$2,73,485         \$0         \$273,485           DFA - Child Welfare Restructuring         \$273,485         \$3,497,594         \$3         \$3,497,594         \$3         \$3,497,594         \$3         \$3,497,594         \$3         \$3,497,594         \$3         \$3,497,594         \$3         \$3,497,594         \$3         \$3,497,594         \$3         \$3,593,495         \$3,593,495					
Dept. of Emergency Management   \$1,883,196   \$9,241,563   \$939,718   \$10,181,281   Dept. of Veterans Affairs   \$2,316,647   \$2,318,995   \$0   \$2,218,985   DFA - Alcohol Beverage Control   \$2,413,463   \$2,984,416   \$0   \$2,298,416   DFA - Building Authority Division   \$2,123,838   \$2,115,187   \$0   \$2,2115,187   DFA - Developmental Disabilities Council   \$36,447   \$36,447   \$36,447   DFA - UAMS-Child Abuse/Violence   \$63,554   \$63,554   \$0   \$63,554   DFA - Children's Hospital   \$3,497,594   \$3,497,594   \$3,497,594   DFA - Dept Justice Non-Victim Assistance   \$1,000,000   \$1,000,000   \$0   \$3,497,594   DFA - Various Grants & Expenses   \$1,304,045   \$1,254,045   \$0   \$32,218,405   DFA - Victims of Crime Justice Assistance   \$339,196   \$339,277   \$30   \$33,277   DFA - Victims of Crime Justice Assistance   \$339,196   \$33,277   \$30   \$339,277   DFA - Victims of Crime Justice Assistance   \$339,196   \$339,778   \$0   \$339,779   DFA - Racing Commission   \$705,745   \$973,345   \$0   \$973,345   DFA - Racing Commission   \$705,745   \$973,345   \$0   \$973,345   DFA - Racing Commission   \$200,7348   \$2,028,038   \$0   \$2,028,038   Health Services Agency   \$2,007,348   \$2,028,038   \$0   \$2,028,038   Health Services Agency   \$32,2493   \$397,493   \$0   \$397,493   Highway & Trans, Department   \$350,393   \$350,393   \$0   \$397,493   Highway & Trans Department   \$330,394   \$360,393   \$0   \$307,493   Highway & Trans Department   \$31,300,944   \$36,270,29   \$0   \$3,270,29   Martin Luther King, Jr. Commission   \$223,167   \$23,167   \$0   \$397,493   Horrolly - National Resources Commission   \$2,237,474   \$2,237,850   \$0   \$2,237,2692   Sentencing Commission   \$2,237,474   \$2,237,850   \$0   \$2,237,2692					
Dept. of Emergency Management   \$1,883,196   Dept. of Emergency Management   \$2,316,647   S2,318,985   \$30   \$2,2318,985   DFA - Alcohol Beverage Control   \$2,413,463   \$2,984,416   \$30   \$3,647   \$30   \$36,477   \$30   \$36,477   \$30   \$36,477   \$30   \$34,97,594   \$30,974   \$30,9				\$939.718	
Debt. of Veterans Affairs					
DFA - Alcohol Beverage Control         \$2,13,463         \$2,984,416         \$0         \$2,284,416           DFA - Building Authority Division         \$2,123,838         \$2,115,187         \$0         \$2,115,187           DFA - Developmental Disabilities Council         \$36,447         \$36,447         \$36,447         \$36,447           DFA - Child Welfare Restructuring         \$273,485         \$0         \$63,554           DFA - Child Welfare Restructuring         \$273,485         \$0         \$273,485           DFA - Child Welfare Restructuring         \$3,497,594         \$3,497,594         \$0         \$3,497,594           DFA - Dent Justice Non-Victim Assistance         \$1,000,000         \$1,000,000         \$0         \$1,000,000           DFA - Racing Commission         \$1,507,635         \$1,843,071         \$0         \$1,843,071           DFA - Victims of Crime Justice Assistance         \$359,196         \$359,196         \$0         \$1,254,045           DFA - Victims of Crime Justice Assistance         \$359,196         \$359,196         \$0         \$3259,196           DFA - Victims of Crime Justice Assistance         \$359,196         \$359,196         \$0         \$3259,196           DFA - Victims of Crime Justice Assistance         \$359,196         \$352,173,565         \$92,777         \$0         \$32,7156					
DFA - Building Authority Division         \$2,123,838         \$2,115,187         \$0         \$2,115,187           DFA - Developmental Disabilities Council         \$36,447         \$36,447         \$0         \$36,455           DFA - DAMS-Child Abuse/Wicence         \$63,554         \$63,554         \$63,554         \$63,554         \$63,554           DFA - Child Welfare Restructuring         \$273,485         \$273,485         \$0         \$23,497,594           DFA - Children's Hospital         \$3,497,594         \$0         \$3,497,594         \$0         \$3,497,594           DFA - Children's Hospital         \$1,000,000         \$1,000,000         \$1,000,000         \$1,000,000         \$1,000,000           DFA - Various Grants & Expenses         \$1,304,045         \$1,254,045         \$0         \$1,254,045         \$0         \$1,254,045         \$0         \$1,254,045         \$0         \$1,254,045         \$0         \$1,254,045         \$0         \$1,254,045         \$0         \$1,254,045         \$0         \$1,254,045         \$0         \$1,254,045         \$0         \$1,254,045         \$0         \$1,254,045         \$0         \$1,254,045         \$0         \$1,254,045         \$0         \$1,254,045         \$0         \$1,254,045         \$0         \$1,254,045         \$0         \$1,254,045         \$0 <td></td> <td></td> <td></td> <td></td> <td></td>					
DFA - Developmental Disabilities Council         \$36,447         \$36,447         \$0         \$36,554           DFA - Child Welfare Restructuring         \$273,485         \$273,485         \$273,485         \$273,485           DFA - Child Welfare Restructuring         \$273,485         \$273,485         \$273,485         \$273,485           DFA - Children's Hospital         \$3,497,594         \$3,497,594         \$0         \$3,497,594           DFA - Children's Hospital         \$3,497,594         \$3,497,594         \$0         \$3,497,594           DFA - Children's Hospital         \$3,497,594         \$3,497,594         \$0         \$3,497,594           DFA - Children's Hospital         \$1,000,000         \$1,000,000         \$0         \$1,843,071           DFA - Various Grants & Expenses         \$1,304,045         \$1,254,045         \$0         \$1,843,071           DFA - Victims of Crime Justice Assistance         \$359,196         \$0         \$352,145         \$0         \$1,254,045           DFA - Victims of Crime Justice Assistance         \$33,720         \$39,277         \$0         \$33,227           Ethics Commission         \$705,745         \$973,345         \$0         \$973,345           Fair Housing Commission         \$271,565         \$271,565         \$0         \$271,565 <tr< td=""><td></td><td>\$2,123,838</td><td></td><td></td><td></td></tr<>		\$2,123,838			
DFA - UAMS-Child Abuse/Violence         \$63,554         \$63,554         \$63,554         \$0         \$23,5485           DFA - Child Welfare Restructuring         \$273,485         \$273,485         \$0         \$23,485           DFA - Child Welfare Restructuring         \$23,475,594         \$3,497,594         \$3,347,594         \$3,347,594           DFA - Dept Justice Non-Victim Assistance         \$1,000,000         \$1,000,000         \$0         \$1,000,000           DFA - Various Grants & Expenses         \$1,304,045         \$1,254,045         \$0         \$1,254,045           DFA - Victims of Crime Justice Assistance         \$339,196         \$359,196         \$359,196         \$359,196           Disabled Veterans Service Office         \$33,720         \$39,277         \$0         \$39,277           Ethics Commission         \$705,745         \$973,345         \$0         \$973,345           Fair Housing Commission         \$271,565         \$271,565         \$0         \$271,565           Geological Survey         \$2,007,348         \$2,028,038         \$0         \$2,028,038           Health Services Agency         \$330,393         \$350,393         \$350,393         \$350,393         \$350,393         \$0         \$39,274           Juh Discipline & Disability Comm.         \$678,392         \$691,4					
DFA - Child Welfare Restructuring         \$273.485         \$273.485         \$0         \$273.485           DFA - Children's Hospital         \$3.497.594         \$3.3497.594         \$0         \$3.497.594           DFA - Dept Justice Non-Victim Assistance         \$1.000.000         \$0         \$1.000.000           DFA - Various Grants & Expenses         \$1.304.045         \$1.254.045         \$0         \$1,254.045           DFA - Victims of Crime Justice Assistance         \$359.196         \$359.196         \$0         \$359.196           Disabled Veterans Service Office         \$333.720         \$39.277         \$0         \$39.277           Ethics Commission         \$705.745         \$973.345         \$0         \$973.345           Fair Housing Commission         \$270.7348         \$9.208.038         \$0         \$2271.565           Geological Survey         \$2.207.348         \$2.028.038         \$0         \$271.565           Geological Survey         \$322.493         \$39.7493         \$0         \$397.493           Health Services Agency         \$322.493         \$39.7493         \$0         \$397.493           Jud. Discipline & Disability Comm.         \$678.392         \$691.467         \$0         \$691.467           & P - Show Premiums         \$729.272         \$0					
DFA - Children's Hospital         \$3,497,594         \$3,497,594         \$3,497,594           DFA - Dept Justice Non-Victim Assistance         \$1,000,000         \$1,000,000         \$0         \$1,000,000           DFA - Racing Commission         \$1,507,635         \$1,843,071         \$0         \$1,843,071           DFA - Various Grants & Expenses         \$1,304,045         \$1,254,045         \$0         \$1,254,045           DFA - Victims of Crime Justice Assistance         \$359,196         \$359,196         \$0         \$359,196           Disabled Veterans Service Office         \$33,720         \$39,277         \$0         \$39,277           Ethics Commission         \$705,745         \$973,345         \$0         \$973,345           Fair Housing Commission         \$271,565         \$271,565         \$271,565         \$0         \$271,565           Geological Survey         \$2,007,348         \$2,028,038         \$0         \$2,028,038         \$0         \$2,028,038           Health Services Agency         \$322,493         \$30,393         \$350,393         \$350,393         \$350,393         \$350,393         \$3691,467         \$0         \$691,467         \$0         \$691,467         \$0         \$691,467         \$0         \$691,467         \$0         \$691,467         \$0         \$691,4					
DFA - Dept Justice Non-Victim Assistance         \$1,000,000         \$0         \$1,000,000           DFA - Racing Commission         \$1,507,635         \$1,843,071         \$0         \$1,843,071           DFA - Various Grants & Expenses         \$1,304,045         \$0         \$1,254,045         \$0         \$1254,045           DFA - Various Grants & Expenses         \$1,304,045         \$0         \$359,196         \$0         \$359,196           DFA - Various Grants & Expenses         \$1,304,045         \$3359,196         \$0         \$359,196           DFA - Various Grants & Expenses         \$1,304,045         \$1,254,045         \$0         \$359,196           DFA - Various Grants & Expenses         \$1,304,045         \$1,254,045         \$0         \$359,196           DFA - Various Grants & Expenses         \$1,304         \$1,254,045         \$0         \$359,196           DFA - Various Grants & Expenses         \$1,304         \$1,254,045         \$0         \$359,196           DFA - Various Grants & Expenses         \$1,254,045         \$3,297,196         \$359,196         \$0         \$359,196         \$0         \$392,217         \$0         \$373,345         \$0         \$2973,345         \$0         \$2973,345         \$0         \$2973,345         \$0         \$2973,345         \$0         \$298,339<		\$3,497,594			
DFA - Racing Commission         \$1,507,635         \$1,843,071         \$0         \$1,843,071           DFA - Various Grants & Expenses         \$1,304,045         \$1,254,045         \$0         \$1,254,045           DFA - Victims of Crime Justice Assistance         \$359,196         \$359,196         \$0         \$359,196           Disabled Veterans Service Office         \$33,720         \$39,277         \$0         \$39,277           Ethics Commission         \$705,745         \$973,345         \$0         \$973,345           Fair Housing Commission         \$271,565         \$271,565         \$0         \$271,565           Geological Survey         \$2,207,348         \$2,028,038         \$0         \$2,028,038           Health Services Agency         \$322,493         \$397,493         \$0         \$397,493           Jud. Discipline & Disability Comm.         \$678,392         \$691,467         \$0         \$691,467           La P - Show Premiums         \$729,272         \$729,272         \$0         \$3,627,029           Martin Luther King, Jr. Commission         \$233,167         \$3,627,029         \$0         \$3,627,029           Miliary - Nat'I Guard Museum         \$81,558         \$81,558         \$0         \$81,568           Miliary - Halth Commission         \$1,417,869					
DFA - Various Grants & Expenses         \$1,304,045         \$1,254,045         \$0         \$1,254,045           DFA - Victims of Crime Justice Assistance         \$359,196         \$359,196         \$359,196         \$359,196           Disabled Veterans Service Office         \$33,720         \$39,277         \$0         \$39,271,345         \$0         \$20,28,038         \$0         \$2,08,038         \$0         \$2,08,038         \$0         \$2,08,038         \$0         \$2,08,038         \$0         \$2,092,039         \$30,039					
DFA - Victims of Crime Justice Assistance         \$359,196         \$359,196         \$3359,196         \$33,720           Disabled Veterans Service Office         \$33,720         \$39,277         \$0         \$39,277           Ethics Commission         \$705,745         \$973,345         \$0         \$973,345           Fair Housing Commission         \$221,565         \$0         \$271,565         \$0         \$271,565           Geological Survey         \$2,007,348         \$2,028,038         \$0         \$39,277           Health Services Agency         \$322,493         \$397,493         \$0         \$397,493           Highway & Trans. Department         \$350,393         \$350,393         \$0         \$397,493           Jud. Discipline & Disability Comm.         \$678,392         \$691,467         \$0         \$691,467           L & P - Show Premiums         \$729,272         \$729,272         \$3,627,029         \$0         \$3,627,029           Martin Luther King, Jr. Commission         \$233,167         \$263,905         \$15,000         \$278,905           Military - Nat'l Guard Museum         \$1,1558         \$1,147,869         \$1,272,869         \$0         \$1,272,869           Office of Geographic Information         \$1,147,869         \$1,272,869         \$0         \$0         \$0<	DFA - Various Grants & Expenses				
Disabled Veterans Service Office         \$33,720         \$39,277         \$0         \$39,277           Ethics Commission         \$705,745         \$973,345         \$0         \$973,345           Fair Housing Commission         \$271,565         \$271,565         \$0         \$271,565           Geological Survey         \$2,007,348         \$2,028,038         \$0         \$2,028,038           Health Services Agency         \$322,493         \$397,493         \$0         \$397,493           Highway & Trans. Department         \$350,393         \$350,393         \$0         \$350,393           Jud. Discipline & Disability Comm.         \$678,392         \$691,467         \$0         \$691,467           Le P - Show Premiums         \$729,272         \$0         \$3627,029           Martin Luther King, Jr. Commission         \$233,167         \$263,905         \$15,000         \$278,905           Military - Nat'l Guard Museum         \$81,558         \$81,558         \$0         \$81,558           Minority Health Commission         \$198,333         \$219,101         \$0         \$219,101           Office of Geographic Information Technology         \$1,000,000         \$0         \$0         \$0           Office of Health Information Technology         \$1,183,391         \$1,194,475	DFA - Victims of Crime Justice Assistance	\$359,196	\$359,196	\$0	
Ethics Commission					
Secological Survey	Ethics Commission	\$705,745	\$973,345	\$0	
Health Services Agency	Fair Housing Commission	\$271,565	\$271,565	\$0	\$271,565
Highway & Trans. Department	Geological Survey	\$2,007,348	\$2,028,038	\$0	\$2,028,038
Section   Sect	Health Services Agency	\$322,493	\$397,493	\$0	\$397,493
L & P - Show Premiums         \$729,272         \$729,272         \$0         \$729,272           Law Enf. Standards & Trng.         \$3,300,944         \$3,627,029         \$0         \$3,627,029           Martin Luther King, Jr. Commission         \$233,167         \$263,905         \$15,000         \$278,905           Military - Nat'l Guard Museum         \$81,558         \$81,558         \$0         \$81,558           Minority Health Commission         \$198,333         \$219,101         \$0         \$219,101           Office of Geographic Information         \$1,147,869         \$1,272,869         \$0         \$1,272,869           Office of Medicaid Inspector General         \$1,183,391         \$1,194,475         \$0         \$1,194,475           Parole Board         \$2,292,692         \$2,372,692         \$2,372,692         \$2,372,692           Sentencing Commission         \$451,935         \$412,375         \$0         \$412,375           Natural Resources Commission         \$6,440,948         \$6,443,409         \$0         \$6,443,409           Spinal Cord Commission         \$2,237,474         \$2,237,850         \$0         \$2,237,850           State Bd. of Election Commissioners         \$602,859         \$4,709,404         \$0         \$4,709,404           Tobacco Control Board	Highway & Trans. Department	\$350,393	\$350,393	\$0	\$350,393
Law Enf. Standards & Trng.         \$3,300,944         \$3,627,029         \$0         \$3,627,029           Martin Luther King, Jr. Commission         \$233,167         \$263,905         \$15,000         \$278,905           Military - Nat'l Guard Museum         \$81,558         \$81,558         \$0         \$81,558           Minority Health Commission         \$198,333         \$219,101         \$0         \$219,101           Office of Geographic Information         \$1,147,869         \$1,272,869         \$0         \$1,272,869           Office of Health Information Technology         \$1,000,000         \$0         \$0         \$0         \$0           Office of Medicaid Inspector General         \$1,183,391         \$1,194,475         \$0         \$1,194,475           Parole Board         \$2,292,692         \$2,372,692         \$0         \$2,372,692           Sentencing Commission         \$451,935         \$412,375         \$0         \$412,375           Natural Resources Commission         \$6,440,948         \$6,443,409         \$0         \$6,443,409           Spinal Cord Commission         \$22,237,474         \$2,237,850         \$0         \$2,237,850           State Bd. of Election Commissioners         \$602,859         \$4,709,404         \$0         \$4,709,404           Tobacco Co	Jud. Discipline & Disability Comm.				
Martin Luther King, Jr. Commission         \$233,167           Military - Nat'l Guard Museum         \$81,558           Minority Health Commission         \$198,333           Office of Geographic Information         \$1,147,869           Office of Health Information Technology         \$1,000,000           Office of Medicaid Inspector General         \$1,183,391           Parole Board         \$2,292,692           Sentencing Commission         \$451,935           Natural Resources Commission         \$6,440,948           Spinal Cord Commission         \$2,237,474           State Bd. of Election Commissioners         \$602,859           Tobacco Control Board         \$804,770           UAMS - Various Programs         \$825,035           UAMS - AR Center for Health Improvement         \$500,000           Veterans Child Welfare Serv. Off.         \$158,883           Unallocated         \$0           TOTAL AGENCIES         \$57,288,509	L & P - Show Premiums				
Military - Nat'l Guard Museum         \$81,558         \$81,558         \$0         \$81,558           Minority Health Commission         \$198,333         \$219,101         \$0         \$219,101           Office of Geographic Information         \$1,147,869         \$1,272,869         \$0         \$1,272,869           Office of Health Information Technology         \$1,000,000         \$0         \$0         \$0           Office of Medicaid Inspector General         \$1,183,391         \$1,194,475         \$0         \$1,194,475           Parole Board         \$2,292,692         \$2,372,692         \$0         \$2,372,692           Sentencing Commission         \$451,935         \$412,375         \$0         \$412,375           Natural Resources Commission         \$6,440,948         \$6,443,409         \$0         \$6,443,409           Spinal Cord Commission         \$2,237,474         \$2,237,850         \$0         \$2,237,850           State Bd. of Election Commissioners         \$602,859         \$4,709,404         \$0         \$4,709,404           Tobacco Control Board         \$825,035         \$825,035         \$825,035         \$825,035         \$825,035           UAMS - AR Center for Health Improvement         \$500,000         \$0         \$500,000         \$0         \$500,000					
Minority Health Commission         \$198,333         \$219,101         \$0         \$219,101           Office of Geographic Information         \$1,147,869         \$1,272,869         \$0         \$1,272,869           Office of Health Information Technology         \$1,000,000         \$0         \$0         \$0           Office of Medicaid Inspector General         \$1,183,391         \$1,194,475         \$0         \$1,194,475           Parole Board         \$2,292,692         \$2,372,692         \$0         \$2,372,692           Sentencing Commission         \$451,935         \$412,375         \$0         \$412,375           Natural Resources Commission         \$6,440,948         \$6,443,409         \$0         \$6,443,409           Spinal Cord Commission         \$2,237,474         \$2,237,850         \$0         \$2,237,850           State Bd.of Election Commissioners         \$602,859         \$4,709,404         \$0         \$4,709,404           Tobacco Control Board         \$804,770         \$678,889         \$0         \$678,889           UAMS - Various Programs         \$825,035         \$825,035         \$0         \$825,035           UAMS - AR Center for Health Improvement         \$500,000         \$0         \$500,000         \$0         \$500,000           Veterans Child Welfare Ser					
Office of Geographic Information         \$1,147,869         \$1,272,869         \$0         \$1,272,869           Office of Health Information Technology         \$1,000,000         \$0         \$0         \$0           Office of Medicaid Inspector General         \$1,183,391         \$1,194,475         \$0         \$1,194,475           Parole Board         \$2,292,692         \$2,372,692         \$0         \$2,372,692           Sentencing Commission         \$451,935         \$412,375         \$0         \$412,375           Natural Resources Commission         \$6,440,948         \$6,443,409         \$0         \$6,443,409           Spinal Cord Commission         \$2,237,474         \$2,237,850         \$0         \$2,237,850           State Bd.of Election Commissioners         \$602,859         \$4,709,404         \$0         \$4,709,404           Tobacco Control Board         \$804,770         \$678,889         \$0         \$678,889           UAMS - Various Programs         \$825,035         \$825,035         \$825,035         \$0         \$825,035           UAMS - AR Center for Health Improvement         \$500,000         \$500,000         \$0         \$500,000           Veterans Child Welfare Serv. Off.         \$158,883         \$154,747         \$0         \$154,747           Waterways Com					
Office of Health Information Technology         \$1,000,000         \$0         \$0           Office of Medicaid Inspector General         \$1,183,391         \$1,194,475         \$0         \$1,194,475           Parole Board         \$2,292,692         \$2,372,692         \$0         \$2,372,692           Sentencing Commission         \$451,935         \$412,375         \$0         \$412,375           Natural Resources Commission         \$6,440,948         \$6,443,409         \$0         \$6,443,409           Spinal Cord Commission         \$2,237,474         \$2,237,850         \$0         \$2,237,850           State Bd.of Election Commissioners         \$602,859         \$4,709,404         \$0         \$4,709,404           Tobacco Control Board         \$804,770         \$678,889         \$0         \$678,889           UAMS - Various Programs         \$825,035         \$825,035         \$0         \$825,035           UAMS - AR Center for Health Improvement         \$500,000         \$500,000         \$0         \$500,000           Veterans Child Welfare Serv. Off.         \$158,883         \$154,747         \$0         \$154,747           Waterways Commission         \$246,508         \$258,508         \$0         \$258,508           Unallocated         \$0         \$0         \$50,80 </td <td></td> <td></td> <td>\$219,101</td> <td></td> <td>\$219,101</td>			\$219,101		\$219,101
Office of Medicaid Inspector General         \$1,183,391           Parole Board         \$2,292,692           Sentencing Commission         \$451,935           Natural Resources Commission         \$6,440,948           Spinal Cord Commission         \$2,237,474           State Bd. of Election Commissioners         \$602,859           Tobacco Control Board         \$804,770           UAMS - Various Programs         \$825,035           UAMS - AR Center for Health Improvement         \$500,000           Veterans Child Welfare Serv. Off.         \$158,883           Parks and Tourism - WMS Comm.         \$447,647           Waterways Commission         \$246,508           Unallocated         \$0           TOTAL AGENCIES         \$57,288,509					
Parole Board         \$2,292,692         \$2,372,692         \$0         \$2,372,692           Sentencing Commission         \$451,935         \$412,375         \$0         \$412,375           Natural Resources Commission         \$6,440,948         \$6,443,409         \$0         \$6,443,409           Spinal Cord Commission         \$2,237,474         \$2,237,850         \$0         \$2,237,850           State Bd. of Election Commissioners         \$602,859         \$4,709,404         \$0         \$4,709,404           Tobacco Control Board         \$804,770         \$678,889         \$0         \$678,889           UAMS - Various Programs         \$825,035         \$825,035         \$825,035         \$0         \$825,035           UAMS - AR Center for Health Improvement         \$500,000         \$500,000         \$0         \$500,000           Veterans Child Welfare Serv. Off.         \$158,883         \$154,747         \$0         \$154,747           Waterways Commission         \$246,508         \$258,508         \$0         \$258,508           Unallocated         \$0         \$0         \$0         \$59,826,057					
Sentencing Commission         \$451,935         \$412,375         \$0         \$412,375           Natural Resources Commission         \$6,440,948         \$6,443,409         \$0         \$6,443,409           Spinal Cord Commission         \$2,237,474         \$2,237,850         \$0         \$2,237,850           State Bd.of Election Commissioners         \$602,859         \$4,709,404         \$0         \$4,709,404           Tobacco Control Board         \$804,770         \$678,889         \$0         \$678,889           UAMS - Various Programs         \$825,035         \$825,035         \$0         \$825,035           UAMS - AR Center for Health Improvement         \$500,000         \$500,000         \$0         \$500,000           Veterans Child Welfare Serv. Off.         \$158,883         \$154,747         \$0         \$154,747           Parks and Tourism - WMS Comm.         \$447,647         \$447,647         \$0         \$447,647           Waterways Commission         \$246,508         \$0         \$0         \$0           Unallocated         \$0         \$0         \$58,881,339         \$954,718         \$59,826,057					
Natural Resources Commission         \$6,440,948         \$6,443,409         \$0         \$6,443,409           Spinal Cord Commission         \$2,237,474         \$2,237,850         \$0         \$2,237,850           State Bd.of Election Commissioners         \$602,859         \$4,709,404         \$0         \$4,709,404           Tobacco Control Board         \$804,770         \$678,889         \$0         \$678,889           UAMS - Various Programs         \$825,035         \$825,035         \$0         \$825,035           UAMS - AR Center for Health Improvement         \$500,000         \$500,000         \$0         \$500,000           Veterans Child Welfare Serv. Off.         \$158,883         \$154,747         \$0         \$154,747           Parks and Tourism - WMS Comm.         \$447,647         \$447,647         \$447,647         \$0         \$447,647           Waterways Commission         \$246,508         \$0         \$0         \$0         \$0           Unallocated         \$0         \$0         \$58,871,339         \$954,718         \$59,826,057				\$0	
Spinal Cord Commission         \$2,237,474         \$2,237,850         \$0         \$2,237,850           State Bd.of Election Commissioners         \$602,859         \$4,709,404         \$0         \$4,709,404           Tobacco Control Board         \$804,770         \$678,889         \$0         \$678,889           UAMS - Various Programs         \$825,035         \$825,035         \$0         \$825,035           UAMS - AR Center for Health Improvement         \$500,000         \$500,000         \$0         \$500,000           Veterans Child Welfare Serv. Off.         \$158,883         \$154,747         \$0         \$154,747           Parks and Tourism - WMS Comm.         \$447,647         \$447,647         \$0         \$447,647           Waterways Commission         \$246,508         \$258,508         \$0         \$258,508           Unallocated         \$0         \$0         \$0         \$0           TOTAL AGENCIES         \$57,288,509         \$58,871,339         \$954,718         \$59,826,057					
State Bd.of Election Commissioners         \$602,859           Tobacco Control Board         \$804,770           UAMS - Various Programs         \$825,035           UAMS - AR Center for Health Improvement         \$500,000           Veterans Child Welfare Serv. Off.         \$158,883           Parks and Tourism - WMS Comm.         \$447,647           Waterways Commission         \$246,508           Unallocated         \$0           TOTAL AGENCIES         \$57,288,509           \$4,709,404         \$0           \$4,709,404         \$0           \$678,889         \$0           \$825,035         \$0           \$825,035         \$0           \$825,035         \$0           \$500,000         \$0           \$500,000         \$0           \$500,000         \$0           \$500,000         \$0           \$154,747         \$0           \$447,647         \$0           \$258,508         \$0           \$0         \$0           \$58,871,339         \$954,718           \$59,826,057					
Tobacco Control Board         \$804,770         \$678,889         \$0         \$678,889           UAMS - Various Programs         \$825,035         \$825,0					
UAMS - Various Programs         \$825,035         \$825,035         \$0         \$825,035           UAMS - AR Center for Health Improvement         \$500,000         \$500,000         \$0         \$500,000           Veterans Child Welfare Serv. Off.         \$158,883         \$154,747         \$0         \$154,747           Parks and Tourism - WMS Comm.         \$447,647         \$447,647         \$0         \$447,647           Waterways Commission         \$246,508         \$258,508         \$0         \$258,508           Unallocated         \$0         \$0         \$0         \$0           TOTAL AGENCIES         \$57,288,509         \$58,871,339         \$954,718         \$59,826,057					
UAMS - AR Center for Health Improvement       \$500,000         Veterans Child Welfare Serv. Off.       \$158,883         Parks and Tourism - WMS Comm.       \$447,647         Waterways Commission       \$246,508         Unallocated       \$0         TOTAL AGENCIES       \$7,288,509             \$500,000       \$0         \$154,747       \$0         \$447,647       \$447,647         \$258,508       \$0         \$59,826,057					
Veterans Child Welfare Serv. Off.         \$158,883         \$154,747         \$0         \$154,747           Parks and Tourism - WMS Comm.         \$447,647         \$447,647         \$0         \$447,647           Waterways Commission         \$246,508         \$258,508         \$0         \$258,508           Unallocated         \$0         \$0         \$0         \$0           TOTAL AGENCIES         \$57,288,509         \$58,871,339         \$954,718         \$59,826,057	UAMS - Various Programs				
Parks and Tourism - WMS Comm.         \$447,647         \$447,647         \$0         \$447,647           Waterways Commission         \$246,508         \$258,508         \$0         \$258,508           Unallocated         \$0         \$0         \$0         \$0           TOTAL AGENCIES         \$57,288,509         \$58,871,339         \$954,718         \$59,826,057					
Waterways Commission         \$246,508         \$258,508         \$0         \$258,508           Unallocated         \$0         \$0         \$0         \$0           TOTAL AGENCIES         \$57,288,509         \$58,871,339         \$954,718         \$59,826,057					
Unallocated         \$0         \$0         \$0         \$0           TOTAL AGENCIES         \$ 57,288,509         \$ 58,871,339         \$ 954,718         \$ 59,826,057					
TOTAL AGENCIES \$ 57,288,509 \$ 58,871,339 \$ 954,718 \$ \$59,826,057					
			\$0		
GRAND TOTAL DISTRIBUTED \$ 58,760,822   \$60,393,652   \$954,718   \$61,348,370	I OTAL AGENCIES	\$ 57,288,509	\$ 58,871,339	\$ 954,718	\$59,826,057
	GRAND TOTAL DISTRIBUTED	\$ 58,760,822	\$ 60,393,652	\$ 954,718	\$61,348,370

### **RAINY DAY FUND**

### Act 1023 (HB1865) of 2019

• The Rainy Day Fund is funded for the 2019-21 biennium through the following sources:

RAINY DAY FUND INCOME/SOURCE OF REVENUE	
a. General Revenue Allotment Reserve Funds (GAD) Surplus	\$16,750,125
b. FY2018 General Revenue Surplus (GR collected over RSA distributions)	\$37,278,014
c. FY2018 General Revenue Recouped (GR distributed but not spent)	\$14,984,987
d. Old Projects GIF or Rainy Day Recoupment/Refunded	\$250,000
e. FY2019 Unobligated Rainy Day Balance (funds not released in the 17-19 biennium)	TBD
f. FY2019 General Revenue Surplus (GR collected over RSA distributions)	TBD
g. FY2019 General Revenue Recouped (GR distributed but not spent)	TBD
h. FY2020 General Revenue Surplus (GR collected over RSA distributions)	TBD
i. FY2020 General Revenue Recouped (GR distributed but not spent)	TBD

 As the revenues are deposited in the Rainy Day Fund, the first money collected is deposited into sub-funds within the Rainy Day Fund to be held and release as needed for the following "Set-Aside" projects:

Debt Obligations/Priority Rainy Day Set-Aside (Off the Top Projects Fu	nded by the Rainy Day Fund)
Department of Correction Lease Payments	\$10,500,000
Quick Action Closing Fund	\$30,000,000
U of A Agriculture	\$1,869,598
Succeeds Scholarships – Department of Education	\$1,800,000
Youth Challenge Program – Department of Military	\$500,000
UAMS National Cancer Institute Designation Trust Fund	\$10,000,000
TOTAL RAINY DAY SET-ASIDE	\$54,669,598

- Once the Set-Aside projects are fully funded (\$54,669,598) an amount not to exceed \$30 million dollars is deposited into the Rainy Day Fund to be released as needed by the Governor to:
  - Development and Enhancement Fund Appropriations, which are required to be reported to Arkansas Legislative Council or the Joint Budget Committee.
  - Various Appropriations Authorized by the General Assembly, other than
     Development and Enhancement Fund Appropriations, which require prior approval
     by the Arkansas Legislative Council or the Joint Budget Committee.
- Any Rainy Day funds not spent from the previous biennium (are carried forward) and General Revenue allocated in the Revenue Stabilization Act for the Rainy Day Fund shall not count against the \$30 million dollar Rainy Day Fund cap for the 2019-21 biennium.

## **Development and Enhancement Fund Appropriation Acts**

All of the following Development and Enhancement Fund Appropriations are not funded. Actual funding/money may be released to these appropriations from the Rainy Day Fund as need throughout the 2019-2021 Biennium. The total "Amount Authorized" greatly exceeds funding that will be available to allow for flexibility to address unanticipated needs.

<u>Act</u>	<u>Bill</u>	Appropriation Purpose	Amount Authorized
Agric	ulture, De	partment of	
730	SB421	for various maintenance, renovation, equipping, professional services contracts for air tankers, construction, acquisition, improvement, upgrade and repair of real property and facilities of the Arkansas Agriculture Department	\$10,000,000
730	SB421	for various maintenance, renovation, equipping, professional services contracts for air tankers, construction, acquisition, improvement, upgrade, repair of real property and facilities, personal services and operating expenses related to agriculture disasters	\$10,000,000
730	SB421	for construction, renovation, repairs and equipping of new office space, laboratories, and support facilities for the Department of Agriculture	\$6,000,000
730	SB421	for IT software	\$3,000,000
730	SB421	for various maintenance, renovation, equipping, professional services contracts for air tankers, construction, acquisition, improvement, upgrade, and repair of real property and facilities for the Arkansas Forestry Commission	\$1,000,000
730	SB421	for grants for various maintenance, renovation, equipping, construction, acquisition, improvement, upgrade, and repair of real property and facilities relating to Country and District Fairs of the Arkansas Agriculture Department	\$1,046,000
730	SB421	for purchase and replacement of aging and outdated laboratory equipment for the Agriculture Department Laboratory	\$450,000
730	SB421	for grants or low interest loans to pay for the debts associated with the Arkansas Boll Weevil Suppression Eradication	\$13,800,000
730	SB421	for renovations and replacement furnishings for the Arkansas Agriculture Department	\$350,000
		Sub Total	\$45,646,000
Comi	munity Co	rrection, Department of	
409	HB1598	for various maintenance, acquisition, replacement, repair, expansion, construction, equipping, renovation, purchase, improvement and upgrade of real property and facilities of the Department of Community Correction	\$10,000,000
409	HB1598	for replacement of HVAC Actuators and Controllers, and valves for Actuators at CAC in Little Rock	\$72,000
409	HB1598	for replacement of Air Handler Units, Actuators, and Controllers at ECCCC in West Memphis	\$270,000
409	HB1598	for roof replacement at ECCCC in West Memphis	\$350,000
409	HB1598	for Heating Water System (VFD) and Sensor Controllers at Omega in Malvern	\$20,000
409	HB1598	for Air Handler Upgrades at SWACC in Texarkana - Hospital Renovation	\$150,000

409	HB1598	for replacement of Domestic Hot Water Tank and Controllers at NEACC in Osceola	\$16,000
409	HB1598	for repaving/resurfacing parking lot at NEACC in Osceola	\$420,000
409	HB1598	for replacement of HVAC Controls at NWCCC in Fayetteville	\$120,000
409	HB1598	for increasing capacity by 135 beds at Southwest Community Correction Center in Texarkana	\$97,562
409	HB1598	for increasing capacity by adding 100 beds to East Central Community Correction Center in West Memphis	\$74,706
		Sub Total	\$11,590,268
Corre	ection, Dep	partment of	
411	HB1601	for lease payments associated with debt service on a 948-bed institution at Malvern, a 400-bed addition at the Grimes Unit at Newport, and 862-bed Special Needs Unit and addition to Ouachita River Unit at Malvern	\$10,500,000
411	HB1601	for Phase II of III of the Tucker Water Treatment Plant	\$1,093,848
411	HB1601	for lethal fence upgrades at Cummins/Varner	\$580,000
411	HB1601	for fence replacement at Delta/North Central/Wrightsville	\$1,150,000
411	HB1601	for replacement, upgrades and additions to the current security camera systems at Cummins, Varner and Wrightsville	\$2,400,000
411	HB1601	for expansion of Pine Bluff maintenance fabrication shop	\$120,000
411	HB1601	for replacement of existing equipment for the East Arkansas Water Waste Project	\$259,000
411	HB1601	for roof replacement - Pine Bluff/RLW	\$2,800,000
411	HB1601	for replacing cell door control panels at the Grimes Unit	\$400,000
411	HB1601	for additional well to provide drinking water to Cummins & Varner Units	\$900,000
411	HB1601	for Northwest Arkansas Work Release Laundry & Commissary Building	\$250,000
411	HB1601	for repairs and expansion of parking lot at Ouachita River Unit	\$326,362
411	HB1601	for addition to the existing North Central Unit - additional 576 15 beds, additional 30 Administrative Segregation beds and additional 16 Administration and Support Staff offices and program rooms	\$39,283,656
		Sub Total	\$60,062,866
Crim	e Laborato		
352	SB418		\$3,500,000
332	36416	for various maintenance, renovation, equipping, construction, acquisition, improvement, upgrade, and repair of real property and facilities of the State Crime Laboratory	\$3,300,000
352	SB418	for constructing and equipping a forensic laboratory in Northwest Arkansas	\$4,700,000
		Sub Total	\$8,200,000
DFA-	Building A	uthority	
359	SB426	for various maintenance, renovation, equipping, construction, acquisition, improvement, upgrade and repair projects for all state-owned real property and facilities	\$160,000,000
359	SB426	for major maintenance, renovation, repair or construction work to provide contingency appropriation for capital projects	\$50,000,000

359	SB426	for information technology enhancement, innovation, operation, equipping, consolidation, incentive, construction, repair, expansion, major maintenance, improvement, replacement, and/or upgrade to the state's existing technology, as well as the development and implementation of new projects	\$50,000,000
		Sub Total	\$5,000,250
DFA-	Disbursing	g Officer	
358	SB425	for information technology enhancement, innovation, operation, equipping, consolidation, incentive, construction, repair, expansion, major maintenance, improvement, replacement and upgrade to the states existing technology systems as well as the development and implementation of new projects	\$50,000,000
DFA-	Managem	ent Services	
357	SB424	for AASIS implementation modernization costs	\$32,200,000
DHS-	County Op	perations	
355	SB422	for replacement of computer system equipment at field offices	\$510,000
DHS-	Developm	ental Disabilities Services	
401	HB1574	for costs associated with construction, renovation, replacement, upgrade, improvement, addition, and modernization of facilities and equipment for the infirmary at the Conway Human Development Center	\$1,712,800
401	HB1574	for costs associated with construction, renovation, replacement, upgrade, improvement, and addition of facilities and equipment for an eight bed crisis residence at the Jonesboro Human Development Center	\$1,010,000
		Sub Total	\$2,722,800
DHS-	Director's	Office	
414	HB1605	for various maintenance, renovation, equipping, construction, acquisition, improvement, upgrade, and repair of real property and facilities department-wide	\$10,000,000
DHS-	Division of	f Aging, Adult, and Behavioral Health Services	
406	HB1579	for replacement of patient furnishings at the Arkansas State Hospital	\$76,000
406	HB1579	for replacement of kitchen appliances and equipment at the Arkansas State Hospital	\$51,000
406	HB1579	for replacement of exterior awnings at the Arkansas State Hospital	\$50,000
406	HB1579	for replacement of generators and electrical materials and equipment at the Arkansas Health Center	\$800,000
406	HB1579	for costs associated with construction, replacement, renovation, upgrade, and addition of a warehouse distribution building for the Arkansas Health Center	\$1,500,000
406	HB1579	for replacement of the Arkansas Health Center shuttle-bus	\$200,000
		Sub Total	\$2,677,000

DU2-	Youth Serv	vices	
360	SB427	for maintenance of residential facilities	\$1,500,000
360	SB427	for upgrades to surveillance systems at the Harrisburg, Lewisville, Mansfield, Dermott, and Arkansas Juvenile Assessment and Treatment Center facilities	\$3,700,000
360	SB427	for improvements to or replacement of the Sally Port Gate at the Dermott residential facility	\$30,000
360	SB427	for improvements to the road at the Mansfield residential facility	\$50,000
360	SB427	for the purchase of generators for the Harrisburg, Lewisville, Mansfield, Dermott, and Arkansas Juvenile Assessment and Treatment Center facilities	\$480,000
360	SB427	for the removal of buildings at the Mansfield and Arkansas Juvenile 2 Assessment and Treatment Center facilities	\$800,000
		Sub Total	\$6,560,000
Econ	omic Deve	elopment Commission	
494	HB1644	for statewide grants to organizations that provide spay and neuter services for the fiscal year ending June 30, 2020	\$120,000
771	SB429	for grants and/or loans to state agencies, community-based non-profit organizations, fire departments, counties, municipalities or subdivisions thereof, or other eligible entities for operating, construction, improvements, equipment, renovation, and/or maintenance expenses associated with public buildings, public lands, community centers, memorials, parks, amphitheaters, museums, recreation centers, fire protection, law enforcement, libraries, senior centers, and cemeteries	\$30,000,000
771	SB429	for payments on bonds issued for economic development projects authorized under Amendment 82 to the Constitution of the State of Arkansas of 1874	\$7,000,000
771	SB429	for funding for grants and/or loans to state agencies, cities, counties, community-based non-profit organizations and other eligible entities to support economic stimulus activities throughout the state	\$15,000,000
771	SB429	for vital infrastructure needs, programs, grants, and/or loans for public buildings, water treatment systems, environmental concerns, energy needs, telecommunications, sewer systems, and cost-effective energy efficient improvements and technologies	\$22,000,000
771	SB429	for Public Safety Grants to eligible entities for personal services, operating expenses, equipment, maintenance, repair and upgrade associated with the provision of fire protection, search and rescue, security enhancement, telecommunications, emergency medical service, and disaster relief and recovery	\$10,000,000
771	SB429	for community improvement grants for equipment, repair, maintenance, construction, renovation, improvement and upgrade of public buildings and facilities	\$5,000,000
771	SB429	for grant matching funds and/or loans to state agencies, cities, counties, community-based non-profit organizations and other eligible entities applying for consideration with a grant funder that requires matching funds for projects, to maximize contributions, provide cash assistance, or match contributions to ensure grant funding or contract	\$10,000,000

771	SB429	for the purpose of providing grants and/or loans to state agencies, cities, counties, community-based non-profit organizations and other entities determined by the Arkansas Economic Development Commission to be eligible to: (1) undertake public works projects and/or job training efforts which support private sector job creation opportunities; (2) alleviate conditions which constitute a threat to public health and wellbeing; (3) partially defray the cost of providing access to publicly owned industrial parks, and/or technology parks; (4) provide for the expansion of the aircraft and aerospace industry; (5) provide for port, rail and waterway economic development projects; (6) provide for technology based economic development projects; (7) provide for industrial site development costs (including, but not limited to land acquisition, construction, renovation, and equipment acquisition); (8) provide for development of intermodal facilities (including, but not limited to port and/or waterway projects, rail spur construction and/or road and As Engrossed: S3/19/19 SB429 3 03-19-2019 15:34:37 MAH059 highway improvement); (9) pay the costs of environmental mitigation projects; (10) provide for construction and/or improvement of water and sewer systems	\$30,000,000
771	SB429	for funding for an investment in Arkansas's workforce through training incentives for companies located in Arkansas to upgrade skills of their existing workforce, or for a potential new workforce, and to build capacity within Arkansas to supply on-going training needs of Arkansas companies and to increase participation in the State's school-to-work initiatives	\$3,000,000
771	SB429	for a transfer to the Economic Development Incentive Quick Action Closing Fund, for incentives to attract new business and economic development to the state	\$75,000,000
771	SB429	for grants to eligible entities for improvements, construction, renovation, major maintenance, operating expenses and repairs for airports	\$100,000
		Sub Total	\$207,220,000
Educ	ation-Educ	cational Television Division	
346	SB412	for maintenance of state-owned broadcast infrastructure and the network distribution system, and for operating expenses, maintenance and payment of federal and other matching grant requirements by the Department of Education - Educational Television Division	\$4,856,000
Educ	ation-Scho	pol for the Blind	
348	SB414	for various maintenance, renovation, equipping, construction, acquisition, improvement, upgrade, and repair of real property and facilities	\$10,000,000
Educ	ation-Scho	pol for the Deaf	
347	SB413	for various maintenance, renovation, equipping, construction, acquisition, improvement, upgrade, and repair of real property and facilities	\$10,000,000
Envir	onmental	Quality, Department of	
407	HB1580	for state investment for vital infrastructure for public buildings, water treatment systems, environmental concerns, energy needs, telecommunications, water and sewer systems	\$10,000,000
407	HB1580	for construction, renovation, maintenance, equipment, grants, loans, personal services, and operating expenses for projects that protect, enhance, and/or restore the environment	\$40,000,000
		Sub Total	\$50,000,000

Geog	graphic Inf	ormation Office	
354	SB420	for Arkansas Digital Orthophotography Program 2020 update	\$1,300,000
	ogical Surv		¢1 202 000
363	SB444	for repairs and renovations to Education Center/Warehouse Building	\$1,303,989
363	SB444	for repairs and renovations to Administration Building	\$1,253,000
		Sub Total	\$2,556,989
	th Departr		444 000 000
356	SB423	for various maintenance, renovation, equipping, construction, acquisition, improvement, upgrade, and repair of real property and facilities of the Department of Health	\$11,000,000
356	SB423	for grants for education, training, personal services, and other related expenses for epilepsy training and services for the Department of Health	\$75,000
			\$11,075,000
Herit	tage, Depa	rtment of Arkansas	
413	HB1603	for funding for grants and/or loans to state agencies, cities, counties, community-based non-profit organizations and other eligible entities for projects that preserve and promote Arkansas's natural cultural heritage, advance the arts, establish or maintain a natural area, chronicle the social, political, and creative history of the state, and/or chronicle the life and times of the people, traditions, music and art of the state	\$30,000,000
High	er Educati	on, Department of	
350	SB416	for various maintenance, renovation, equipping, construction, acquisition, improvement, upgrade, and repair of real property and facilities for all public four-year institutions, two-year institutions, and technical colleges	\$30,000,000
488	SB491	for grants for scholarships for Historically Black Colleges and Universities and for personal services and operating expenses as determined by the Department of Higher Education for outreach programs to promote awareness of the scholarships for Historically Black Colleges and Universities	\$3,000,000
			\$33,000,000
Inst.	- Arkansas	S Northeastern College	
403	HB1576	for construction, renovation, maintenance, critical maintenance, equipment, security enhancements, technology upgrades/equipment and library resources of a Center for Science and Technology	\$1,850,000
403	HB1576	for critical maintenance	\$290,000
403	HB1576	for deferred maintenance	\$390,000
403	HB1576	for repair or replacement of equipment and library holdings	\$140,140
		Sub Total	\$2,670,140
		s State University - Beebe	A4
403	HB1576	for renovations of State Hall	\$1,375,000

403	HB1576	for renovations of Owen Center	\$2,000,000
403	HB1576	for critical maintenance	\$120,000
403	HB1576	for deferred maintenance	\$1,050,000
403	HB1576	for repair or replacement of equipment and library holdings	\$412,685
		Sub Total	\$4,957,685
Inst.	- Arkansas	State University - Jonesboro	
351	SB417	for construction, renovation, maintenance, equipment, personal services and operating expenses of the various institutions and entities of the Arkansas State University System	\$15,000,000
351	SB417	for information technology infrastructure upgrades and security	\$3,193,448
351	SB417	for costs of construction of a College of Engineering building	\$1,093,847
351	SB417	for College of Education and Communications restrooms renovation	\$1,090,000
351	SB417	for Library HVAC system renovation and modernization	\$2,822,705
351	SB417	for critical maintenance	\$670,000
351	SB417	for deferred maintenance	\$2,720,000
351	SB417	for the purchase, replacement, and renewal of equipment and library holdings	\$2,962,756
351	SB417	for maintenance of the facilities of the Arkansas State University System	\$15,000,000
		Sub Total	\$44,552,756
Inst.	- Arkansas	State University - Mid-South	
403	HB1576	for upgrade and replacement of Classroom Instructional Technology Equipment	\$100,000
403	HB1576	for critical maintenance	\$180,000
403	HB1576	for deferred maintenance	\$470,000
403	HB1576	for repair or replacement of equipment and library holdings	\$140,250
		Sub Total	\$890,250
Inst.	- Arkansas	State University - Mountain Home	
403	HB1576	for replacing critical maintenance equipment	\$1,000,000
403	HB1576	for acquisition and renovation of an Occupational Technical Center	\$1,000,000
403	HB1576	for construction, renovation, maintenance, critical maintenance, equipment, security enhancements, technology upgrades/equipment and library resources of a Health and Wellness Center	\$850,000
403	HB1576	for deferred maintenance	\$260,000
403	HB1576	for repair or replacement of equipment and library holdings	\$147,040
		Sub Total	\$3,257,040
Inst.	- Arkansas	State University - Newport	
403	HB1576	for construction, renovation, maintenance, critical maintenance, equipment, security enhancements, technology upgrades/equipment and library resources of a	\$1,000,000
403	HB1576	Classroom/Student Services Building on the Jonesboro Campus for construction, renovation, maintenance, critical maintenance, equipment, security enhancements, technology upgrades/equipment and library resources of an Administration Building on the Newport Campus	\$1,000,000
403	HB1576	for renovation and remodel of the Main Building on the Jonesboro Campus	\$850,000

403	HB1576	for deferred maintenance	\$350,000
403	HB1576	for repair or replacement of equipment and library holdings	\$279,520
		Sub Total	\$3,479,520
Inst.	- Arkansas	Tech University	
351	SB417	for construction, renovation, maintenance, equipment, personal services and operating expenses of the various institutions and entities of the Arkansas Tech University	\$15,000,000.00
351	SB417	for costs of construction of a Student Union	\$3,500,000
351	SB417	for costs of construction of an O Street and Campus Entrance	\$1,928,302
351	SB417	for renovation for Brown building academic utilization	\$1,180,438
351	SB417	for costs of land purchase	\$555,600
351	SB417	for renovation of campus signage to be ADA compliant	\$1,035,660
351	SB417	for critical maintenance	\$1,150,000
351	SB417	for deferred maintenance	\$2,460,000
351	SB417	for the purchase, replacement, and renewal of equipment and library holdings	\$1,394,203
351	SB417	for reroofing the Allied Health Building on the Ozark Campus	\$118,510
351	SB417	for critical maintenance for the Ozark Campus	\$10,000
351	SB417	for the purchase, replacement, and renewal of equipment and library holdings at the Ozark Campus	\$69,290
		Sub Total	\$
			28,402,003.00
Inst.	- Black Riv	er Technical College	
403	HB1576	for the renovation of the "A" and "B" Buildings	\$157,500
403	HB1576	for the construction of a storage building for Fire Science Program truck and equipment	\$157,500
403	HB1576	for equipment replacement in the Academic Complex/Library	\$54,000
403	HB1576	for construction of a storage building for Grounds Maintenance tractors and equipment	\$90,000
403	HB1576	for construction, renovation, maintenance, critical maintenance, equipment, security enhancements, technology upgrades/equipment and library resources of a Technical Education Building	\$2,319,000
403	HB1576	for heating, ventilation, and air conditioning replacement in the "B" Building	\$72,000
403	HB1576	for critical maintenance	\$20,000
403	HB1576	for deferred maintenance	\$400,000
403	HB1576	for repair or replacement of equipment and library holdings	\$184,330
		Sub Total	\$3,454,330
	0-11	falls Constitute	
	_	f the Ouachitas	Ć4 050 000
403	HB1576	for construction, renovation, maintenance, critical maintenance, equipment, security enhancements, technology upgrades/equipment and library resources of the Health/Science Technology Building	\$1,850,000
403	HB1576	for construction, renovation, maintenance, critical maintenance, equipment, security enhancements, technology upgrades/equipment and library resources of the Conference and Student Center	\$1,000,000

403	HB1576	for deferred maintenance	\$210,000
403	HB1576	for repair or replacement of equipment and library holdings	\$117,495
		Sub Total	\$3,177,495
Inst.	- Cossatot	Community College of the University of Arkansas	
403	HB1576	for upgrades to network technology infrastructure	\$600,000
403	HB1576	for disaster recovery/business continuity technology infrastructure	\$60,000
403	HB1576	for generator/backup power source technology infrastructure	\$40,000
403	HB1576	for maintenance related to heating, ventilation, and air conditioning for building system failure	\$60,000
403	HB1576	for critical maintenance	\$50,000
403	HB1576	for deferred maintenance	\$300,000
403	HB1576	for repair or replacement of equipment and library holdings	\$136,975
		Sub Total	\$1,246,975
Inst.	- East Arka	ansas Community College	
403	HB1576	for renovation of technology infrastructure and systems	\$363,500
403	HB1576	for renovation and expansion of the Maintenance Building	\$280,950
403	HB1576	for construction, renovation, maintenance, critical maintenance, equipment, security enhancements, technology upgrades/equipment and library resources of the Student Center	\$1,250,000
403	HB1576	for renovation of Classroom Building 3	\$455,550
403	HB1576	for deferred maintenance	\$430,000
403	HB1576	for repair or replacement of equipment and library holdings	\$97,355
		Sub Total	\$2,877,355
Inst.	- Henders	on State University	
351	SB417	for technology infrastructure upgrades	\$476,000
351	SB417	for renovation of the Russell Fine Arts Building	\$6,610,000
351	SB417	for renovation of Mooney Hall	\$114,000
351	SB417	for critical maintenance	\$260,000
351	SB417	for deferred maintenance	\$1,810,000
351	SB417	for the purchase, replacement, and renewal of equipment and library holdings	\$540,646
		Sub Total	\$9,810,646
Inst.	- National	Park College	
403	HB1576	for classroom technology upgrades	\$734,400
403	HB1576	for upgrades to technology infrastructure	\$1,591,000
403	HB1576	for renovation of the Gerald Fisher Center	\$1,049,600
403	HB1576	for critical maintenance	\$110,000
403	HB1576	for deferred maintenance	\$470,000
403	HB1576	for repair or replacement of equipment and library holdings	\$275,650
		Sub Total	\$4,230,650

Inst.	- North Ar	kansas College	
403	HB1576	for renovation and replacement of sliding glass doors	\$100,000
403	HB1576	for renovation of tiered classrooms to comply with the Americans with Disabilities Act	\$75,000
403	HB1576	for public address system technology	\$60,000
403	HB1576	for renovation of Center Campus windows	\$75,000
403	HB1576	for renovation of heating, ventilation, and air conditioning in the Science Building	\$262,437
403	HB1576	for renovation of the South Campus Library	\$1,403,000
403	HB1576	for critical maintenance	\$90,000
403	HB1576	for deferred maintenance	\$470,000
403	HB1576	for repair or replacement of equipment and library holdings	\$200,875
		Sub Total	\$2,736,312
Inst.	- Northwe	st Arkansas Community College	
403	HB1576	for construction, renovation, maintenance, critical maintenance, equipment, security enhancements, technology upgrades/equipment and library resources of the Washington County Center	\$1,000,000
403	HB1576	for construction, renovation, maintenance, critical maintenance, equipment, security enhancements, technology upgrades/equipment and library resources of the new Physical Plant facility	\$1,000,000
403	HB1576	for purchase of the former railroad property	\$621,000
403	HB1576	for the construction of storm drainage, leveling and replanting for the grounds covered by the railroad spur after removal	\$190,000
403	HB1576	for construction, renovation, maintenance, critical maintenance, equipment, security enhancements, and technology upgrades/equipment of the NCPTC Generator	\$148,000
403	HB1576	for deferred maintenance	\$530,000
403	HB1576	for repair or replacement of equipment and library holdings	\$750,145
		Sub Total	\$4,239,145
		st Technical Institute	
402	HB1575	for roof replacement on the main campus building	\$138,585
402	HB1575	for transfers of or refund to expenditures for capital balances for construction, renovation, major maintenance, and purchase of equipment for various capital projects or facility improvements	\$1,000,000
		Sub Total	\$1,138,585
Inst.	- Ozarka C	ollege	
403	HB1576	for construction, renovation, maintenance, critical maintenance, equipment, security enhancements, technology upgrades/equipment and library resources of a Workforce Training Center	\$1,850,000
403	HB1576	for construction, renovation, maintenance, critical maintenance, equipment, security enhancements, technology upgrades/equipment and library resources of an Information Technology Center	\$1,000,000
403	HB1576	for critical maintenance	\$10,000

403	HB1576	for deferred maintenance	\$250,000
403	HB1576	for repair or replacement of equipment and library holdings	\$120,615
		Sub Total	\$3,230,615
Inst. ·	- Phillips C	Community College of the University of Arkansas	
403	HB1576	for campus security upgrades	\$100,000
403	HB1576	for Americans with Disabilities Act improvements to various buildings on the Helena-West Helena Campus	\$280,000
403	HB1576	for roof repair or roof replacement for four (4) buildings on the Helena-West Helena Campus and the Training Center - Dewitt Campus	\$1,000,000
403	HB1576	for renovation of the gymnasium on the Helena-West Helena Campus,	\$250,000
403	HB1576	for critical maintenance	\$140,000
403	HB1576	for deferred maintenance	\$900,000
403	HB1576	for repair or replacement of equipment and library holdings	\$142,430
		Sub Total	\$2,812,430
Inst.	- Riverside	e Vocational Technical School	
404	HB1577	for transfers of or refund to expenditures for capital balances for construction, renovation, major maintenance, and purchase of equipment for various capital projects or facility improvements	\$1,000,000
Inst.	- SAU - Ted	ch	
403	HB1576	for renovation of the Administration/Business Building	\$1,605,000
403	HB1576	for technology infrastructure upgrades	\$700,000
403	HB1576	for upgrades and replacement of heating, ventilation, and air conditioning equipment	\$422,047
403	HB1576	for critical maintenance	\$280,000
403	HB1576	for deferred maintenance	\$950,000
403	HB1576	for repair or replacement of equipment and library holdings	\$133,025
		Sub Total	\$4,090,072
Inst	- SAU - Ted	ch - Arkansas Fire Training Academy	
403	HB1576	for construction, renovation, maintenance, critical maintenance, equipment, security enhancements, technology upgrades/equipment and library resources of a dormitory at the Camden site	\$5,000,000
403	HB1576	for construction, renovation, maintenance, critical maintenance, equipment, security enhancements, technology upgrades/equipment and library resources of a Arkansas Fire Training Academy Driving Course	\$500,000
403	HB1576	for deferred maintenance	\$60,000
		Sub Total	\$5,560,000
Inst.	- SAU - Ted	ch - Environmental Training Academy	
403	HB1576	for instructional equipment	\$25,000
403	HB1576	for deferred maintenance	\$10,000
		Sub Total	\$35,000

Inst.	- South Ar	kansas Community College	
403	HB1576	for renovation of the Computer Technology Building	\$1,202,842
403	HB1576	for renovation of the Career Technical Education Building	\$450,000
403	HB1576	for technology infrastructure upgrades	\$425,000
403	HB1576	for an addition to the Health and Natural Sciences Building	\$772,158
403	HB1576	for critical maintenance	\$50,000
403	HB1576	for deferred maintenance	\$450,000
403	HB1576	for repair or replacement of equipment and library holdings	\$153,745
		Sub Total	\$3,503,745
Inst	- Southea	st Arkansas College	
403	HB1576	for replacement of the General Studies North-South Sewer	\$790,000
403	HB1576	for replacement of the College Hall North Roof	\$35,000
403	HB1576	for replacement of transformers at General Studies South	\$25,000
403	HB1576	for replacement of the McGeorge Hall boiler	\$25,000
403	HB1576	for replacement of the Founders Hall boiler	\$25,000
403	HB1576	for replacement of the Core Server Switch for the entire campus	\$82,169
403	HB1576	for replacement of damaged brick on the Library	\$25,000
403	HB1576	for upgrades, repair and replacement of classroom projectors	\$105,000
403	HB1576	for construction, renovation, maintenance, critical maintenance, equipment, security enhancements, technology upgrades/equipment and library resources for a Classroom Learning Complex	\$1,737,831
403	HB1576	for critical maintenance	\$90,000
403	HB1576	for deferred maintenance	\$340,000
403	HB1576	for repair or replacement of equipment and library holdings	\$135,125
		Sub Total	\$3,415,125
Inst.	- Southerr	Arkansas University	
351	SB417	for costs of HVAC replacement and upgrades	\$3,783,000
351	SB417	for technology infrastructure improvements and upgrades	\$3,000,000
351	SB417	for renovation of Childs Hall and ADA upgrades to create the Science, Technology, Engineering and Mathematics Training Center	\$277,000
351	SB417	for costs of construction of a bridge to a pump station	\$75,000
351	SB417	for costs of upgrading the campus sanitary sewer line	\$65,000
351	SB417	for critical maintenance	\$490,000
351	SB417	for deferred maintenance	\$1,810,000
351	SB417	for the purchase, replacement, and renewal of equipment and library holdings	\$821,638
		Sub Total	\$10,321,638
Inst.	- Universit	ty of Arkansas	
351	SB417	for construction, renovation, maintenance, equipment, personal services and operating expenses of the various institutions and entities of the University of Arkansas System	\$15,000,000
351	SB417	for technology and equipment upgrades at the Clinton School	\$25,000

351	SB417	for costs of construction of the Student Success Center and demolition of the School of Social Work building	\$5,000,000
351	SB417	for costs of construction of the Research Laboratory Office Building and demolition of the Agriculture Annex	\$3,000,000
351	SB417	for renovation and restoration of the Fine Arts Center	\$1,200,000
351	SB417	for critical maintenance for the U of A - Fayetteville	\$5,330,000
351	SB417	for upgrades and renovations to the Agricultural Research and Extension Centers and Stations of the Division of Agriculture	\$1,100,000
351	SB417	for costs of replacing the Altheimer Laboratory Building	\$2,000,000
351	SB417	for costs of construction of the Rice Innovation Center of the Division of Agriculture	\$1,000,000
351	SB417	for broadband expansion and rural fiber deployment for research stations, the National Center for Toxicological Research, and member branch campuses	\$525,000
351	SB417	for broadband expansion and rural fiber deployment in Mena, De Queen, and West Helena	\$500,000
351	SB417	for costs of campus ADA accessibility improvements for the Arkansas School for Mathematics, Sciences, and the Arts (ASMSA)	\$250,000
351	SB417	for upgrades to the ASMSA STEM Research Lab	\$220,000
351	SB417	for costs of construction of a Multi-Purpose Building for the ASMSA	\$555,000
351	SB417	for construction costs for the expansion of office and storage space at the U of A - System Office	\$1,025,000
351	SB417	for maintenance of facilities of the U of A - System	\$15,000,000
351	SB417	for critical maintenance of the U of A - Division of Agriculture	\$70,000
351	SB417	for critical maintenance for the U of A - System	\$10,000
351	SB417	for deferred maintenance for the U of A - Fayetteville	\$9,220,000
351	SB417	for deferred maintenance for the U of A - Division of Agriculture	\$1,560,000
351	SB417	for deferred maintenance for the U of A - System	\$40,000
351	SB417	for the purchase, replacement, and renewal of equipment and library holdings for the U of A - Fayetteville	\$5,048,062
		Sub Total	\$67,678,062
Inst.	- U of A - I	Fort Smith	
351	SB417	for costs of construction and renovation for the UAFS Center for Workforce	\$6,522,500
552	02.12	Development	Ψο,σ==,σσσ
351	SB417	for critical maintenance	\$530,000
351	SB417	for deferred maintenance	\$1,550,000
351	SB417	for the purchase, replacement, and renewal of equipment and library holdings	\$794,691
		Sub Total	\$9,397,191
Inst.	- <b>U of A</b> - I	Little Rock	
351	SB417	for costs of replacing building infrastructure and performing critical maintenance	\$1,000,000
351	SB417	for construction costs to complete the Nanotechnology Center	\$3,200,000
351	SB417	for improvements to technology infrastructure	\$4,000,000
351	SB417	for critical maintenance,	\$6,130,000
351	SB417	for deferred maintenance	\$5,280,000
351	SB417	for the purchase, replacement, and renewal of equipment and library holdings	\$1,977,309
		Sub Total	\$21,587,309

Inst.	- U of A - I	Medical Sciences	
351	SB417	for information technology infrastructure and cybersecurity with classroom technology upgrade	\$5,455,000
351	SB417	for costs of construction of Pine and Cedar Street modification and enhancement	\$2,745,000
351	SB417	for critical maintenance,	\$6,710,000
351	SB417	for deferred maintenance	\$10,820,000
351	SB417	for the purchase, replacement, and renewal of equipment and library holdings	\$2,018,873
		Sub Total	\$27,748,873
Inst.	- U of A - I	Monticello	
351	SB417	for costs of construction of a Math and Science Center	\$4,950,000
351	SB417	for renovation of the Fine Arts Center	\$500,000
351	SB417	for renovation of the Music Building	\$750,000
351	SB417	for costs of construction of the Workforce/Collegiate Center on the Crossett campus	\$1,050,000
351	SB417	for costs of construction of a General Education Building on the McGehee campus	\$1,050,000
351	SB417	for deferred maintenance	\$2,260,000
351	SB417	for deferred maintenance at the Crossett campus	\$110,000
351	SB417	for deferred maintenance at the McGehee campus	\$140,000
351	SB417	for the purchase, replacement, and renewal of equipment and library holdings	\$462,646
351	SB417	for the purchase, replacement, and renewal of equipment and library holdings at the Crossett campus	\$14,015
351	SB417	for the purchase, replacement, and renewal of equipment and library holdings at the McGehee campus	\$14,000
		Sub Total	\$11,300,661
		Sub Total	\$11,300,661
Inst.	- U of A - I		\$11,300,661
Inst. 351	- <b>U of A</b> - <b>I</b> SB417		\$11,300,661 \$3,000,000
		Pine Bluff	
351	SB417	Pine Bluff for costs of campus renovations and repair	\$3,000,000
351 351	SB417 SB417	Pine Bluff for costs of campus renovations and repair for costs of construction of a Nanotechnology/Biotechnology Center	\$3,000,000 \$2,000,000
351 351 351	SB417 SB417 SB417	Pine Bluff  for costs of campus renovations and repair  for costs of construction of a Nanotechnology/Biotechnology Center  for costs of construction of a Life Sciences facility	\$3,000,000 \$2,000,000 \$1,200,000
351 351 351 351	SB417 SB417 SB417 SB417	Pine Bluff for costs of campus renovations and repair for costs of construction of a Nanotechnology/Biotechnology Center for costs of construction of a Life Sciences facility for critical maintenance	\$3,000,000 \$2,000,000 \$1,200,000 \$460,000
351 351 351 351 351	SB417 SB417 SB417 SB417 SB417	Pine Bluff  for costs of campus renovations and repair  for costs of construction of a Nanotechnology/Biotechnology Center  for costs of construction of a Life Sciences facility  for critical maintenance  for deferred maintenance	\$3,000,000 \$2,000,000 \$1,200,000 \$460,000 \$1,520,000
351 351 351 351 351	SB417 SB417 SB417 SB417 SB417	for costs of campus renovations and repair for costs of construction of a Nanotechnology/Biotechnology Center for costs of construction of a Life Sciences facility for critical maintenance for deferred maintenance for the purchase, replacement, and renewal of equipment and library holdings	\$3,000,000 \$2,000,000 \$1,200,000 \$460,000 \$1,520,000 \$396,590
351 351 351 351 351 351	SB417 SB417 SB417 SB417 SB417 SB417	for costs of campus renovations and repair for costs of construction of a Nanotechnology/Biotechnology Center for costs of construction of a Life Sciences facility for critical maintenance for deferred maintenance for the purchase, replacement, and renewal of equipment and library holdings	\$3,000,000 \$2,000,000 \$1,200,000 \$460,000 \$1,520,000 \$396,590
351 351 351 351 351 351	SB417 SB417 SB417 SB417 SB417 SB417	for costs of campus renovations and repair for costs of construction of a Nanotechnology/Biotechnology Center for costs of construction of a Life Sciences facility for critical maintenance for deferred maintenance for the purchase, replacement, and renewal of equipment and library holdings  Sub Total	\$3,000,000 \$2,000,000 \$1,200,000 \$460,000 \$1,520,000 \$396,590
351 351 351 351 351 351 351	SB417 SB417 SB417 SB417 SB417 SB417	Pine Bluff for costs of campus renovations and repair for costs of construction of a Nanotechnology/Biotechnology Center for costs of construction of a Life Sciences facility for critical maintenance for deferred maintenance for the purchase, replacement, and renewal of equipment and library holdings  Sub Total  Pulaski Technical College	\$3,000,000 \$2,000,000 \$1,200,000 \$460,000 \$1,520,000 \$396,590 \$8,576,590
351 351 351 351 351 351 351 403	SB417 SB417 SB417 SB417 SB417 SB417	Pine Bluff for costs of campus renovations and repair for costs of construction of a Nanotechnology/Biotechnology Center for costs of construction of a Life Sciences facility for critical maintenance for deferred maintenance for the purchase, replacement, and renewal of equipment and library holdings  Sub Total  Pulaski Technical College for the sealing of windows and brick for the CCB, IT/BTC and Science Library Buildings	\$3,000,000 \$2,000,000 \$1,200,000 \$460,000 \$1,520,000 \$396,590 \$8,576,590
351 351 351 351 351 351 351 403	SB417 SB417 SB417 SB417 SB417 SB417 - U of A - F HB1576 HB1576	Pine Bluff for costs of campus renovations and repair for costs of construction of a Nanotechnology/Biotechnology Center for costs of construction of a Life Sciences facility for critical maintenance for deferred maintenance for the purchase, replacement, and renewal of equipment and library holdings  Sub Total  Pulaski Technical College for the sealing of windows and brick for the CCB, IT/BTC and Science Library Buildings for parking lot maintenance for the Main and South campuses	\$3,000,000 \$2,000,000 \$1,200,000 \$460,000 \$1,520,000 \$396,590 \$8,576,590 \$330,000 \$120,000
351 351 351 351 351 351 403 403 403	SB417 SB417 SB417 SB417 SB417 SB417 - U of A - I HB1576 HB1576 HB1576	Pine Bluff  for costs of campus renovations and repair  for costs of construction of a Nanotechnology/Biotechnology Center  for costs of construction of a Life Sciences facility  for critical maintenance  for deferred maintenance  for the purchase, replacement, and renewal of equipment and library holdings  Sub Total  Pulaski Technical College  for the sealing of windows and brick for the CCB, IT/BTC and Science Library Buildings  for parking lot maintenance for the Main and South campuses  for roof replacement and repair for the Administration Building	\$3,000,000 \$2,000,000 \$1,200,000 \$460,000 \$1,520,000 \$396,590 \$8,576,590 \$330,000 \$120,000 \$200,000
351 351 351 351 351 351 351 403 403 403	SB417 SB417 SB417 SB417 SB417 SB417 - U of A - F HB1576 HB1576 HB1576 HB1576	Pine Bluff for costs of campus renovations and repair for costs of construction of a Nanotechnology/Biotechnology Center for costs of construction of a Life Sciences facility for critical maintenance for deferred maintenance for the purchase, replacement, and renewal of equipment and library holdings  Sub Total  Pulaski Technical College for the sealing of windows and brick for the CCB, IT/BTC and Science Library Buildings for parking lot maintenance for the Main and South campuses for roof replacement and repair for the Administration Building for critical maintenance,	\$3,000,000 \$2,000,000 \$1,200,000 \$460,000 \$1,520,000 \$396,590 \$8,576,590 \$330,000 \$120,000 \$200,000 \$60,000
351 351 351 351 351 351 403 403 403 403	SB417 SB417 SB417 SB417 SB417 SB417 - U of A - I HB1576 HB1576 HB1576 HB1576 HB1576	Pine Bluff  for costs of campus renovations and repair  for costs of construction of a Nanotechnology/Biotechnology Center  for costs of construction of a Life Sciences facility  for critical maintenance  for deferred maintenance  for the purchase, replacement, and renewal of equipment and library holdings  Sub Total  Pulaski Technical College  for the sealing of windows and brick for the CCB, IT/BTC and Science Library Buildings  for parking lot maintenance for the Main and South campuses  for roof replacement and repair for the Administration Building  for critical maintenance,  for deferred maintenance	\$3,000,000 \$2,000,000 \$1,200,000 \$460,000 \$1,520,000 \$396,590 \$8,576,590 \$330,000 \$120,000 \$200,000 \$60,000 \$550,000
351 351 351 351 351 351 351 403 403 403 403 403	SB417 SB417 SB417 SB417 SB417 SB417 - U of A - I HB1576 HB1576 HB1576 HB1576 HB1576	Pine Bluff for costs of campus renovations and repair for costs of construction of a Nanotechnology/Biotechnology Center for costs of construction of a Life Sciences facility for critical maintenance for deferred maintenance for the purchase, replacement, and renewal of equipment and library holdings  Sub Total  Pulaski Technical College for the sealing of windows and brick for the CCB, IT/BTC and Science Library Buildings for parking lot maintenance for the Main and South campuses for roof replacement and repair for the Administration Building for critical maintenance, for deferred maintenance for repair or replacement of equipment and library holdings,  Sub Total	\$3,000,000 \$2,000,000 \$1,200,000 \$460,000 \$1,520,000 \$396,590 \$8,576,590 \$330,000 \$120,000 \$200,000 \$60,000 \$550,000 \$622,055
351 351 351 351 351 351 351 403 403 403 403 403	SB417 SB417 SB417 SB417 SB417 SB417 - U of A - I HB1576 HB1576 HB1576 HB1576 HB1576	Fine Bluff  for costs of campus renovations and repair  for costs of construction of a Nanotechnology/Biotechnology Center  for costs of construction of a Life Sciences facility  for critical maintenance  for deferred maintenance  for the purchase, replacement, and renewal of equipment and library holdings  Sub Total  Pulaski Technical College  for the sealing of windows and brick for the CCB, IT/BTC and Science Library Buildings  for parking lot maintenance for the Main and South campuses  for roof replacement and repair for the Administration Building  for critical maintenance,  for deferred maintenance  for repair or replacement of equipment and library holdings,	\$3,000,000 \$2,000,000 \$1,200,000 \$460,000 \$1,520,000 \$396,590 \$8,576,590 \$330,000 \$120,000 \$200,000 \$60,000 \$550,000 \$622,055

403	HB1576	for renovation of the Main Classroom Building	\$850,000		
403	HB1576	for maintenance and stabilization of the vehicular bridge near the center of campus	\$500,000		
403	HB1576	for land acquisition,	\$750,000		
403	HB1576	for critical maintenance	\$40,000		
403	HB1576	for deferred maintenance	\$180,000		
403	HB1576	for repair or replacement of equipment and library holdings	\$131,425		
		Sub Total	\$3,201,425		
Inst.	- Universit	cy of Arkansas Community College at Hope-Texarkana			
403	HB1576	for construction, renovation, maintenance, critical maintenance, equipment, security enhancements, technology upgrades/equipment and library resources of a Texarkana Classroom Building	\$1,745,000		
403	HB1576	for upgrades and replacement of instructional technology	\$420,000		
403	HB1576	for construction, renovation, maintenance, critical maintenance, equipment, security enhancements, technology upgrades/equipment and library resources of a Testing Center			
403	HB1576	for critical maintenance	\$20,000		
403	HB1576	for deferred maintenance	\$260,000		
403	HB1576	for repair or replacement of equipment and library holdings	\$155,920		
		Sub Total	\$3,285,920		
Inst.	- Universit	ty of Arkansas Community College at Morrilton			
403	HB1576	for construction, renovation, maintenance, critical maintenance, equipment, security enhancements, technology upgrades/equipment and library resources of an Allied Health/Health Sciences Building	\$1,500,000		
403	HB1576	for construction, renovation, maintenance, critical maintenance, equipment, security enhancements, technology upgrades/equipment and library resources to expand Technology Building III	\$1,000,000		
403	HB1576	for construction, renovation, maintenance, critical maintenance, equipment, security enhancements, technology upgrades/equipment and library resources to expand Technology Building II	\$350,000		
403	HB1576	for critical maintenance	\$10,000		
403	HB1576	for deferred maintenance	\$390,000		
403	HB1576	for repair or replacement of equipment and library holdings	\$224,255		
		Sub Total	\$3,474,255		
Inst.	- Universit	ty of Arkansas Community College at Rich Mountain			
403	HB1576	for the technology upgrades and renovations of science labs	\$620,500		
403	HB1576	for the technology upgrades and renovations of the lecture hall	\$590,500		
403	HB1576	for clinical/instructional equipment for Allied Health Programs	\$200,500		
403	HB1576	for construction, renovation, maintenance, critical maintenance, equipment, security enhancements, technology upgrades/equipment and library resources for the Fine Arts Performance Center	\$438,500		
403	HB1576	for critical maintenance	\$40,000		
403	HB1576	for deferred maintenance	\$90,000		
			. ,		

403	HB1576	for repair or replacement of equipment and library holdings	\$81,240				
		Sub Total	\$2,061,240				
Inst.	- Universit	y of Central Arkansas					
351	SB417	for costs of construction of a College of Fine Arts and Communication building	\$2,100,000				
351	SB417	for costs of construction of a Health Sciences building	\$2,100,000				
351	SB417						
351	SB417	for critical maintenance	\$1,000,000				
351	SB417	for deferred maintenance	\$3,620,000				
351	SB417	for the purchase, replacement, and renewal of equipment and library holdings	\$2,051,543				
		Sub Total	\$14,871,543				
Law	Enforceme	ent Standards & Training Commission					
415	HB1606	for various maintenance, renovation, equipping, construction, acquisition, improvement, upgrade, and repair of real property and facilities department-wide	\$5,000,000				
415	HB1606	for renovation of Heat/AC at North Dorm	\$700,000				
415	HB1606	for professional services, maintenance, equipment, security enhancements, technology/equipment and internet connectivity expenses	\$236,000				
415	HB1606	for various maintenance, renovation, equipping, construction, acquisition, improvement, and upgrades to facilities	\$1,127,000				
415	HB1606	for construction, maintenance, renovation, and equipping of a general purpose building at Springdale Academy	\$250,000				
415	HB1606	for equipment upgrades and construction to meet training needs	\$68,000				
		Sub Total	\$7,381,000				
Natu	ıral Resour	ces					
659	HB1675	for expenses associated with a Navigational Feasibility Study for the Red River of the Arkansas Natural Resources Commission for the fiscal year ending June 30, 2020	\$1,000,000				
Park	s & Tourisi	m, Department of					
405	HB1578	for development of the Delta Heritage Trail State Park	\$3,316,719				
405	HB1578	for development of the Delta Heritage Trail State Park	\$7,722,513				
405	HB1578	for maintenance, acquisition, replacement, repair, expansion, construction, equipping, renovation, purchase, improvement and upgrade of real property and facilities of the War Memorial Stadium	\$5,000,000				
		Sub Total	\$16,039,232				
Publi	ic Defende	r Commission					
361	SB428	for expenses related to the resentencing of juveniles sentenced to mandatory life without parole by the Arkansas Public Defender Commission for the fiscal year ending June 30, 2020	\$2,000,000				
Secre	etary of Sta	ate, Office of the					
362	SB430	for replacement of voting machine equipment - statewide	\$15,000,000				

		Jub (Jua)	<del>7</del> 3,404,303
408	HB1581	for replacement of equipment at the Arkansas State Veterans' Cemetery in Birdeye, Arkansas  Sub Total	\$14,719 <b>\$5,464,969</b>
400	1104504	equipping, construction, acquisition, improvement, upgrade and repair of real property and facilities	ć14.710
408	HB1581	for various maintenance, personal services, operating expenses, renovation,	\$5,000,000
408	HB1581	for construction of a maintenance/storage facility and parking lot at the North Little Rock State Veterans' Home	\$450,250
Vete	rans' Affai	rs, Department of	
		Capitol building for the fiscal year ending June 30, 2020	
410		for restoration and rehabilitation 23 of public spaces in Treasurer's Suite in the State	\$996,770
Treas	surer, Offic	ce of the State	
		Sub Total	\$19,150,000
412	HB1602	for building and tower remediation of the Arkansas Wireless Information System	\$1,500,000
412	HB1602	for the replacement of microwave radio equipment installed on the Arkansas Wireless Information Network	\$12,900,000
412	HB1602	for software and hardware to implement an online reporting system for Crimes  Against Children Division mandated reporters	\$750,000
412	HB1602	for construction of a driving track at Camp Robinson	\$4,000,000
		epartment of	4
		Sub Total	\$30,592,485
362	SB430	for stone restoration, cleaning and repointing on the East Side of the State Capitol building	\$3,500,000
302	35430	ventilation system cleaning, energy efficiency improvements and assessment, analysis and consulting services, recycling programs and/or related construction, renovation and equipping of and/or conversion to or purchase of Compressed Natural Gas vehicles and equipment including installation of a refueling station	\$1,300,000
362 362	SB430 SB430	for expenses for State Capitol as-built drawings for "Green" Initiatives for the State Capitol building, facilities and grounds including	\$250,000 \$1,500,000
362	SB430	for electrical panel replacement in the State Capitol building	\$212,980
362	SB430	for interior plumbing and sump pump replacement for the State Capitol building	\$108,393
362	SB430	for drains and storm water system renovations of the State Capitol Grounds	\$483,000
362	SB430	for asphalt resurfacing, replacement of damaged sidewalks and curbs, addition of lighting to unlit or dark areas, an upgrade of the irrigation system, and landscaping and plantings for the North Entry Promenade I & II of the State Capitol Grounds	\$538,112
362	SB430	for roof and window repair of the State Capitol building	\$2,500,000
362	SB430	for HVAC upgrade to North End of State Capitol building	\$6,500,000

Gov Ltr Number	Agency	2019 Act	Governors Letter	Change in # of Position
GL1	Office of the Governor Supplemental	<u>Act 56</u>	Provides appropriation for FY19 Session expenses and 10 Legislative Liaison part time session positions for the Office of the Governor	10 Part Time Session Pos.
GL2	Various Reappropriations	29 Different Acts	Provides reappropriation which allow agencies and institutions to expend existing funds to complete unfinished projects	None
GL3	Various Supplementals	24 Different Acts	Provides supplemental appropriation or additional spending authority to that already authorized for various agencies for FY2019  4 Supplemental Acts were provided funding through transfers from surplus.	None
		Funded: Act 569 Act 570 Act 731 Act 572	surplus:  1. Community Corrections - County Jail Reimbursement - \$300K  2. Correction Dept County Jail Reimbursement \$700K  3. DFA - ABC- Enforcements - Med. Marijuana - \$25K  4. DFA - Racing - Casino Expenses - \$300K	None None None None
GL4	Various Capital Improvement Projects	35 Different Acts	Provides appropriation for Capital Projects for state agencies, institutions and constitutional offices mostly for infrastructure projects and mostly payable out of the Development and Enhancement Fund, which can be funded through Rainy Day Fund transfers	None
GL5	Insurance Department	<u>Act 722</u>	Provides appropriation for the Insurance Department to pay for expenses of the Arkansas Health Insurance Marketplace (AHIM)	None
GL6	Treasurer of State - Counties and Municipalities Turnback	Act 747	Provides additional special revenue appropriation for funds distributed to cities and counties	None
GL7	Department of Veterans Affairs	Act 718	Reallocates positions and titles and provides appropriation for personal services, operating expenses and maintenance expenses for Veterans Homes	None
GL8	Department of Arkansas Heritage	Act 902	Reallocates positions and titles to align with current job duties	-1
GL9	Dept. of Emergency Management	Act 899	Creates and provides appropriation for Immediate Disaster Response Fund	None
GL10	Economic Development	<u>Act 876</u>	In the AEDC appropriation act, the Science and Technology Authority Division and the Rural Services Division appropriation sections are amended to change the funding from the Miscellaneous Agencies Fund Account to the general revenue fund allocation. There is no change level in general revenue funding	None
GL11	Various DHS Appropriation Act Reallocations	8 Different DHS Acts	Reallocates appropriation within different DHS Divisions with no net appropriation change level. Provides for one additional positions (DHS Deputy Director) in <a href="Act 901"><u>Act 901</u></a> DHS Directors Office	1
GL12	DFA - Building Authority Division	Act 711	Provides additional appropriation to Building Maintenance appropriation section to provide spending authority for recent acquisitions of new facilities and maintenance needs	None
GL13	Education Public School Fund	<u>Act 877</u>	Provides \$1M in appropriation for the Early Identification Day Treatment Program (EIDT) to provide for the payment of special education day treatment services to school districts, that were previously provided by DHS	None

Gov Ltr Number	Agency	2019 Act	Governors Letter (Continued)	Change in # of Position
GL14	Department of Emergency Management	Act 899	Provides appropriation for Public Safety Trust Fund for refunds, investments and transfers for \$75M, Public Safety Trust Fund Administration Expenses for \$180,000 related to passage of Act 660 of 2019, and appropriation for Arkansas Wireless Information Network (AWIN) Expenses for \$10M	None
GL15	Aeronautics Department	Act 713	The Federal Grants appropriation purpose was amended to include airport grants and related expenses	None
GL16	DFA - ABC Enforcement	Act 712	\$25K appropriation added to Conference and Travel line item to allow officers to attend training on Medical Marijuana/Narcotics and ABC related enforcement requirements	None
GL17	DFA - Racing Division	<u>Act 895</u>	Provides additional positions, position title changes with additional appropriation and \$5M in appropriation for the "Purses and Awards Transfers" appropriation for Oaklawn and Southland	2
GL18	DFA - Management Services Division	Act 896	Adds positions and appropriation to move the Office of Hearings and Appeals from DFA-Revenue to DFA-Management Services.  Provides changes in the purpose of the appropriation and in special language to allow Drug Task Force operations to be funded out of Miscellaneous Agencies Fund when necessary	3
GL19	DFA - Revenue Services Division	Act 1005	Additional positions and appropriation for Casino Gaming, \$1.5M for Online Insurance Verification System (Act 869 of 2019), additional \$100M appropriation for increased individual income tax refunds, additional \$12M appropriation for 911 service charges (Public Safety Act of 2019 - Act 660). The \$10M appropriation for the Bad Debt Collection Pilot Program contract was withdrawn.	51
GL20	DFA - Disbursing Officer	Act 1006	Creates new "Arkansas Agricultural Marketing Grants Program" fund and appropriation for \$1M (Act 1050 of 2019)	None
GL21	Department of State Police	Act 1007	Deleted Special Language dealing with AWIN due to the transfer of AWIN to Emergency Management and to allow driver license revenues to remain with the State Police.	None

### Act 981 of 2019: State Agencies Uniform Classification and Compensation Act

- Act 981 made no changes to the current pay plan structure that was put in place in FY18. The
  majority of changes revolve around the movement of the Office of Personnel Management
  (OPM) from the Department of Finance and Administration to the Department of Transformation
  and Shared Services based on the Transformation and Efficiencies Act of 2019 (Act 910).
- OPM reports to the Secretary of the Department of Shared Services. The Secretary of the Department of Shared Services will work in conjunction with the Chief Fiscal Officer to determine the available funding for Annual Career Service Recognition Payments.
- Act 981 eliminated language in A.C.A 21-5-211 which provided for the pay plan implementation.
   This language dictated the amounts employees received in FY18 when the new pay plan was introduced.
- There is no Cost of Living Adjustment authorized in <u>Act 981</u>. However, employees are eligible for salary increases through A.C.A 21-5-1101 based on performance evaluations and the merit increase pay system.

**FY2020 State Agency Pay Grades** 

General Salary Pay Grid (GS)						
Grade		Min		Mid	Max	
MW	\$	17,680	\$	19,760	\$ 21,840	
GS1	\$	22,000	\$	26,950	\$ 31,900	
GS2	\$	23,335	\$	28,585	\$ 33,835	
GS3	\$	26,034	\$	31,892	\$ 37,749	
GS4	\$	29,046	\$	35,581	\$ 42,116	
GS5	\$	32,405	\$	39,696	\$ 46,987	
GS6	\$	36,155	\$	44,290	\$ 52,424	
GS7	\$	40,340	\$	49,417	\$ 58,493	
GS8	\$	45,010	\$	55,137	\$ 65,264	
GS9	\$	50,222	\$	61,522	\$ 72,821	
GS10	\$	56,039	\$	68,648	\$ 81,256	
GS11	\$	62,531	\$	76,600	\$ 90,669	
GS12	\$	69,776	\$	85,476	\$ 101,175	
GS13	\$	77,862	\$	95,381	\$ 112,899	
GS14	\$	86,887	\$	106,437	\$ 125,986	
GS15	\$	96,960	\$	118,776	\$ 140,592	
Jobs wi	Jobs with College Degrees Start at GS6					

Senior Executive Pay Grid (SE)					
Grade	Min	Max			
SE1	\$ 108,110	\$ 147,200			
SE2	\$ 120,543	\$ 157,100			
SE3	\$ 134,406	\$ 167,000			
SE4	\$ 149,862	\$ 181,500			
SE5	\$ 167,096	\$ 201,700			

Pay can be affixed anywhere within range.

Governor can approved up to 50% over Maximum.

Information Technology Pay Grid (IT)						
Grade		Min		Mid		Max
IT1	\$	33,403	\$	40,918	\$	48,434
IT2	\$	37,266	\$	45,650	\$	54,035
IT3	\$	41,578	\$	50,933	\$	60,288
IT4	\$	46,391	\$	56,829	\$	67,266
IT5	\$	51,762	\$	63,408	\$	75,054
IT6	\$	57,755	\$	70,750	\$	83,745
IT7	\$	64,445	\$	78,945	\$	93,445
IT8	\$	71,704	\$	87,837	\$	103,970
IT9	\$	80,242	\$	98,297	\$	116,351
IT10	\$	89,541	\$	109,688	\$	129,834
IT11	\$	99,920	\$	122,402	\$	144,884
IT12	\$	111,504	\$	136,592	\$	161,680
Informa	ation	Technology	Spec	ific Position	s Only	<u> </u>

	MEDICAL PROFESSIONAL (MP)						
Grade	Min	Mid	Max				
MP1	\$63,830	\$75,958	\$88,058				
MP2	\$71,403	\$85,683	\$99,964				
MP3	\$79,879	\$96,654	\$113,428				
MP4	\$89,368	\$109,029	\$128,690				
MP5	\$99,991	\$122,989	\$145,987				
MP6	\$111,884	\$138,736	\$165,588				
MP7	\$125,200	\$156,500	\$187,800				
MP8	\$140,109	\$176,537	\$212,966				
MP9	\$156,804	\$199,140	\$241,478				
MP10	\$175,620	\$224,033	\$270,455				
a. D D D							

Nurses, Physicians, Pharmacists, Dentist, Medical Specialist

### Act 763 of 2019: Institutions of Higher Education Uniform Classification and Compensation Act

- Act 763 implemented a new pay plan structure for the institutions of higher education. The
  minimum salary levels were adjusted for each pay grade due to the new minimum wage
  standards. The salary maximums are adjusted for grades based on the new entry with 55%
  variation between the minimum and maximum of the grade. A 4% adjustment is established
  between the grades.
- To implement the new pay plan structure, the rate of compensation a classified employee will receive on July 1, 2019 is a one percent (1%) increase above the employee's current salary. This salary may allow an employee's compensation to exceed the maximum pay level amount set out for the position.
- In addition to the 1% compensation increase to the maximum annual salary on July 1, 2019, the salary may be increased by up to two percent (2%) with written approval by the Director of the Department of Higher Education; or more than two percent (2%) only with written approval of the director after review by the Legislative Council or, if the General Assembly is in session, the Joint Budget Committee. The salary increase may be established as an increase to the employee's salary or as a lump sum.
- With the approval of the Legislative Council or, if the General Assembly is in session, the Joint Budget Committee, salaries may exceed the maximum pay level for the grade assigned by the classification by no more than twenty-five percent (25%) for no more than ten percent (10%) of the positions authorized in the institution's appropriation act.

**Higher Education Institutions Career Service Pay Plan Schedule** 

righer Education institutions career Service Pay Plan Schedul					
Grade	Minimum	15% Above Minimum	Midpoint	30% Above Minimum	Maximum
C101	\$20,800	\$23,920	\$26,520	\$27,040	\$32,240
C102	\$21,127	\$24,295	\$27,328	\$27,464	\$33,530
C103	\$21,453	\$24,671	\$28,162	\$27,889	\$34,871
C104	\$21,780	\$25,046	\$29,023	\$28,313	\$36,266
C105	\$22,106	\$25,422	\$29,911	\$28,738	\$37,716
C106	\$22,433	\$25,797	\$30,829	\$29,162	\$39,225
C107	\$22,759	\$26,173	\$31,776	\$29,587	\$40,794
C108	\$23,086	\$26,548	\$32,756	\$30,011	\$42,426
C109	\$23,412	\$26,924	\$33,767	\$30,436	\$44,123
C110	\$23,739	\$27,299	\$34,813	\$30,860	\$45,888
C111	\$24,065	\$27,675	\$35,894	\$31,285	\$47,723
C112	\$25,268	\$29,058	\$37,450	\$32,848	\$49,632
C113	\$26,531	\$30,511	\$39,074	\$34,490	\$51,617
C114	\$27,858	\$32,037	\$40,770	\$36,215	\$53,682
C115	\$29,251	\$33,639	\$42,540	\$38,026	\$55,829
C116	\$30,713	\$35,320	\$44,388	\$39,927	\$58,062
C117	\$32,249	\$37,086	\$46,317	\$41,924	\$60,385
C118	\$33,861	\$38,940	\$48,331	\$44,019	\$62,800
C119	\$35,554	\$40,887	\$50,433	\$46,220	\$65,312
C120	\$37,332	\$42,932	\$52,628	\$48,532	\$67,925
C121	\$39,199	\$45,079	\$54,920	\$50,959	\$70,642

Grade	Minimum	15% Above Minimum	Midpoint	30% Above Minimum	Maximum
C122	\$41,159	\$47,333	\$57,313	\$53,507	\$73,467
C123	\$43,217	\$49,700	\$59,812	\$56,182	\$76,406
C124	\$45,377	\$52,184	\$62,420	\$58,990	\$79,462
C125	\$47,646	\$54,793	\$65,143	\$61,940	\$82,641
C126	\$50,029	\$57,533	\$67,988	\$65,038	\$85,947
C127	\$52,530	\$60,410	\$70,957	\$68,289	\$89,384
C128	\$55,156	\$63,429	\$74,058	\$71,703	\$92,960
C129	\$57,914	\$66,601	\$77,296	\$75,288	\$96,678
C130	\$60,810	\$69,932	\$80,678	\$79,053	\$100,545

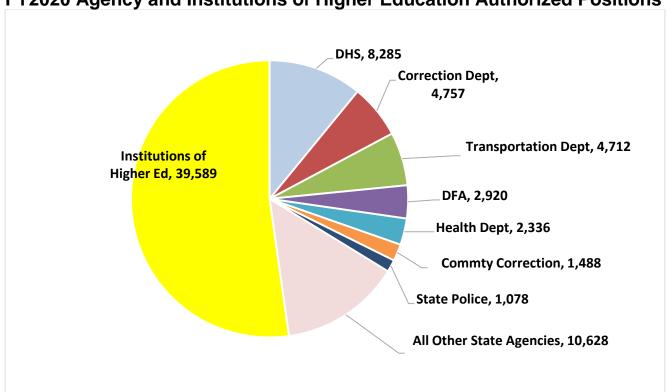
### **CAREER SERVICE RECOGNITION PAYMENTS**

Act 914 (House Bill 1706)

- Arkansas Code 21-5-106 and 21-5-1406 establish the annual career service recognition
  program for state employees, as well as non-faculty and classified employees at institutions of
  higher education. The program provides yearly lump sum payments to employees with 10
  years or more of service. The amount of the payments are increased as employees reach
  increased service milestones.
- Act 914 increases these career service payments for both state employees and employees of the institutions of higher education. The increases are:

Years of Service	Annual Payment
10 through 14 years of service	<del>\$600</del> \$800
15 through 19 years of service	<del>\$700</del> \$1,000
20 through 24 years of service	<del>\$800</del> \$1,200
25 or more years of service	<del>\$900</del> \$1,500

FY2020 Agency and Institutions of Higher Education Authorized Positions



Authorized Positions		
Total Higher Education Institutions		
Total State Agencies		
<b>Grand Total Authorized Positions</b>		

FY2019
Authorized
Positions
39,878
36,516
76,394

FY2020 Authorized Positions	Change Compared to Previous Year
39,589	-289
36,204	-312
75,793	-601

#### ACT 910 - AN ACT TO CREATE THE TRANSFORMATION AND EFFICIENCIES ACT OF 2019

- Establishes a Secretary position for each cabinet-level department with no added revenue.
- Maintains the authority of the boards and commissions
- No changes were made to agency appropriation bills or to special revenue sources for state agencies, boards, or commissions and those special revenues will remain in the control of the state entity not the cabinet-level department
- The cabinet-level departments will be allowed greater flexibility to combine services across different divisions

#### 15 New Cabinet-Level Departments

Department of Agriculture Department of Commerce Department of Corrections

Department of Education

Department of Energy and Environment
Department of Finance and Administration

Department of Health

Department of Human Services
Department of Inspector General
Department of Labor and Licensing

Department of the Military

Department of Parks, Heritage, and Tourism

Department of Public Safety

Department of Transformation and Shared Services

**Department of Veterans Affairs** 

# **Entities Not Part of Transformation and Efficiencies Act of 2019:**

All Institutions of Higher Education Game and Fish Commission

**Department of Transportation** 

Retirement:

**Public Employee Retirement** 

Teacher Retirement Judicial Retirement Plan State Police Retirement

Highway Employee Retirement

Local Police and Fire Retirement System

**Promotion Boards:** 

**Beef Council** 

**Catfish Promotion Board** 

Corn and Grain Sorghum Promotion Board

Rice Research & Promotion Board

Soybean Promotion Board Wheat Promotion Board Administrative Office of the Courts Arkansas Educational TV (AETN)

Attorney General

Auditor of State - Operations Bureau of Legislative Research

Claims Commission Court of Appeals

**Disability Determination** 

**Election Commissioners Board** 

Ethics Commission Governor's Mansion

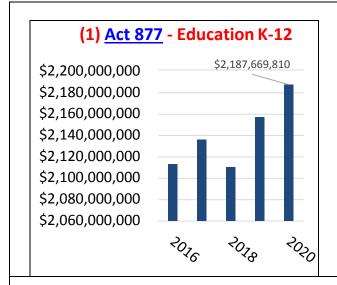
Judicial Discipline and Disability Commission

Land Department
Legislative Audit
Lieutenant Governor
Office of the Governor

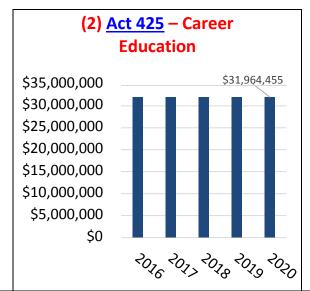
Prosecutor Coordinator's Office Public Defender Commission Public Service Commission

Secretary of State Supreme Court Treasurer of State

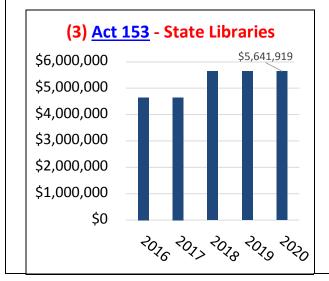
# Public School Fund – General Revenue



(1) Act 877 - The Department of Education Public School Fund provides the primary State financial assistance to Arkansas' public elementary and secondary schools.



(2) Act 425 - Vocational start up grants are awarded to schools to purchase capital equipment, nonconsumable supplies, and program software to start newly approved vocational programs of the occupational program areas, support the minimum required equipment to meet program standards, and support short-term adult skills training classes.



(3) Act 153 - Since 1937, the legislature has regularly appropriated funds for Aid to Public Libraries. These funds supplement local libraries resources. The purpose of Aid to Public Libraries is to encourage local library support, promote resource sharing, and improve local library resources. Aid to Public Libraries is funded by the State Library Public School Fund.

# Institutions of Higher Education State Funding

		FISCAL YEAR 2018-19 Estimated			FISCAL YEAR 2019-20 Estimated				
ACT		REV. STAB.	EDUC EXC TRUST FUND	WORK FORCE 2000 FUND	TOTAL	REV. STAB. LAW TOTAL	EDUC EXC TRUST FUND	WORK FORCE 2000 FUND	TOTAL
196	ARKANSAS STATE UNIV.(& System)	59,090,991	6,853,744		65,944,735	58,876,246	7,078,627		65,954,873
	ARKANSAS TECH UNIV.	32,910,223	2,297,421	772,188		32,809,863	2,372,804	764,003	35,946,670
129	HENDERSON STATE UNIVERSITY	18,971,741	2,376,574	,	21,348,315	19,047,721	2,454,554	-	21,502,275
491	SOUTHERN ARK. UNIVERSITY	16,072,947			17,478,029	17,542,719			18,993,905
339	UA-FAYETTEVILLE/SYST/DIVISIONS	195,160,866			212,168,110	195,990,812			213,556,093
305	U OF A - FORT SMITH	20,594,615	3,482,348		24,076,963	20,574,769			24,171,379
304	UA-LITTLE ROCK	60,755,097	6,035,325		66,790,422	60,444,730			66,678,085
986	UA-MEDICAL SCIENCES & PROGRAMS	95,204,430			105,854,661	96,918,110			107,917,794
723	UA-MONTICELLO (Crossett/McGehee)	15,946,042	1,212,631	1,324,852	18,483,525	15,786,582	1,252,419	1,310,817	18,349,818
259	UA-PINE BLUFF	25,567,663	2,105,101		27,672,764	25,847,585	2,174,173		28,021,758
724	UNIVERSITY OF CENTRAL ARKANSAS	53,710,747	5,230,412		58,941,159	54,301,814	5,402,031		59,703,845
TOTAL	-FOUR YEAR INSTITUTIONS	303,620,066	58,656,113	2,097,040	654,738,515	402,150,139	60,580,724	2,074,820	660,796,495
126	ARKANSAS NORTHEASTERN COLLEGE	8,577,052	819,713	710,435	10,107,200	8,491,281	846,609	702,909	10,040,799
143	ASU-BEEBE (& Searcy & Heber Spgs.)	12,901,624	1,635,176	779,432	15,316,232	11,929,786	1,688,829	771,172	14,389,787
123	ASU. MID-SOUTH/TRG/CONSM.	5,438,447		2,129,409	7,567,856	5,472,500		2,106,851	7,579,351
130	ARK. STATE UNIVMOUNTAIN HOME	3,741,956		800,799	4,542,755	3,840,826		792,313	4,633,139
142	ASU-NEWPORT(& Marked Tree)	6,721,164		1,377,831	8,098,995	6,973,622		1,363,235	8,336,857
124	BLACK RIVER TECHNICAL COLLEGE	6,113,516		2,182,180	8,295,696	6,052,381		2,159,055	8,211,436
726	COLLEGE OF THE OUACHITAS	3,559,326		1,123,923	4,683,249	3,523,733		1,112,012	4,635,745
302	COSSATOT COMM. COLL. OF U OF A	3,716,038		1,312,430	5,028,468	3,612,602		1,298,530	4,911,132
217	EAST ARKANSAS CC	5,788,058	855,728		6,643,786	8,348,134	883,806	753,164	9,985,104
125	NATIONAL PARK COLLEGE	9,046,489	1,279,862	649,268	10,975,619	8,956,024	1,321,857	642,393	10,920,274
155	NORTH ARKANSAS COLLEGE	8,006,028	505,383	559,030	9,070,441	7,925,968	521,966	553,114	9,001,048
156	NORTHWEST ARK. CC	10,619,202	1,131,068		11,750,270	11,406,258	1,168,181		12,574,439
128	OZARKA COLLEGE	3,126,475		1,236,137	4,362,612	3,095,210		1,223,034	4,318,244
307	PHILLIPS CC/UofA (DeWitt/Stuttgart)	9,063,088	833,364	514,981	10,411,433	8,972,457	860,708	509,525	10,342,690
725	SOUTHEAST ARK. COLLEGE	5,636,798		1,919,750	7,556,548	5,580,430		1,899,407	7,479,837
197	S. ARK. UNIVTECH & ACADEMY'S	7,725,136	366,853		8,091,989	7,704,434	378,890		8,083,324
144	SOUTH ARK. COMMUNITY COLLEGE	6,034,307	585,257	448,437	7,068,001	6,252,791	604,460	443,688	7,300,939
260	U OF A COMM. COLL. AT BATESVILLE	4,131,061		842,427	4,973,488	4,195,173		833,500	5,028,673
562	U OF A CC AT HOPE-TEXARKANA	4,555,914		1,903,954	6,459,868	5,012,860		1,883,787	6,896,647
261	U OF A COMM. COLL. AT MORRILTON	5,022,155		1,254,939	6,277,094	4,985,709		1,241,648	6,227,357
306	U OF A - PULASKI TECH	15,137,437		2,209,941	17,347,378	14,986,063		2,186,521	17,172,584
303	U OF A RICH MOUNTAIN	3,206,869	225,881		3,432,750	3,174,800	233,293		3,408,093
TOTAL	-TWO YEAR INSTITUTIONS	134,704,557	8,238,285	21,955,303	178,061,728	150,493,042	8,508,599	22,475,858	181,477,499
338	OTHER:UA-Math,Sci.& Art School	1,113,015	8,116,074		9,229,089	1,133,049	8,382,381		9,515,430
TOT	AL-INSTITUTIONS OF HIGHER ED	439,437,638	75,010,472	24,052,343	842,029,332	553,776,230	77,471,704	24,550,678	851,789,424

# EDUCATIONAL EXCELLENCE TRUST FUND FISCAL YEAR 2020 - INITIAL FORECAST

FUND ACCOUNT	FY 19 FORECAST
DEPT. OF EDUCATION PUBLIC SCHOOL FUND:	\$222,454,32 <u>5</u>
DEPT. OF CAREER EDUCATION PUBLIC SCHOOL FUND:	\$13,596,974
DEPARTMENT OF EDUCATION FUND ACCOUNT:	\$1,089,836
DEPT. OF CAREER EDUCATION FUND:	<u>\$4,080,716</u>
HIGHER EDUCATION GRANTS FUND ACCT:	\$14,999,378
SCHOOL FOR MATH, SCIENCE AND ARTS FUND:	<u>\$8,116,074</u>
INSTITUTIONS OF HIGHER EDUCATION:	
Four Year Institutions:	
Arkansas State University	\$6,853,744
Arkansas Tech University	2,297,421
Henderson State University	2,376,574
Southern Arkansas University	1,405,082
UA - Fayetteville	17,007,244
UA - Little Rock	6,035,325
UA Medical Center	10,391,647
UAMS - Indigent Care	258,584
UA - Monticello	1,212,631
UA - Pine Bluff	2,105,101
UA - Fort Smith	3,482,348
University of Central Arkansas	5,230,412
Two Year Institutions:	
Arkansas Northeastern College	819,713
ASU - Beebe	1,635,176
East Arkansas Community College	855,728
National Park Community College	1,279,862
North Arkansas College	505,383
Northwest Arkansas Community College	1,131,068
Phillips Community College - U of A	833,364
Rich Mountain Community College	225,881
SAU - Tech	366,853
South Arkansas Community College	585,257
TOTAL INSTITUTIONS OF HIGHER EDUCATION	\$ 66,894,399
GRAND TOTAL	\$ 331,231,702

4/30/2019 DFA-Office of Budget

Note: Source of funds for the Educational Excellence Trust Fund until 2001-2002 come from the additional one-half cent sales and use tax, and the used car tax as authorized by <u>Act 3</u> of 1991. Since 2001-2002 the source is 14.4% of previous year's sales and use tax collection.

# **WORK FORCE 2000 DEVELOPMENT FUND DISTRIBUTION**

FY2020 Estimated - Based on 11-14-2018 Official Forecast

INSTITUTIONS OF HIGHER EDUCATION:	<u>FY2020</u>			
Four Year Institutions:				
Arkansas Tech University	\$764,003			
U of A - Monticello	1,310,817			
Two Year Institutions:				
Arkansas Northeastern College	\$702,909			
ASU - Beebe	771,172			
ASU Mountain Home	792,313			
ASU Newport	1,363,235			
Black River Technical College	2,159,055			
Cossatot Community College of U of A	1,298,530			
ASU Mid-South	2,106,851			
East Arkansas Community College	753,164			
National Park College	642,393			
North Arkansas College	553,114			
College of the Ouachitas	1,112,012			
Ozarka College	1,223,034			
Phillips Community College of U of A	509,525			
South Arkansas Community College	443,688			
Southeast Arkansas College	1,899,407			
U of A Community College at Batesville	833,500			
U of A Community College at Hope	1,883,787			
U of A Community College at Morrilton	1,241,648			
U of A - Pulaski Technical College	2,186,521			
TOTAL INSTITUTIONS	\$24,550,678			
TECHNICAL INSTITUTES:				
Northwest Tech Institute	\$849,322			
Skills Development Fund	\$0			
TOTAL WORK FORCE 2000	\$25,400,000			

**Workforce 2000** funding is 6.78% of Previous Year's Corporate Income Tax Collections and is capped at the Fiscal Year 2014 level of \$24.7 million for distributions to Institutions of Higher Education.

# **ABSTRACTER'S BOARD, ARKANSAS**

Act 42 (HB1063)

• The Agency has a total authorized appropriation of \$52,542 in FY2020 with (1) authorized position and is funded with special revenues collected for fees charged for licenses, examinations, and transfers.

# **ACCOUNTANCY, ARKANSAS STATE BOARD OF PUBLIC**

Act 87 (HB1077)

• The Board has a total authorized appropriation of \$1,154,733 in FY2020 with (9) authorized positions and is funded with cash funds generated from exam fees, licenses, and penalties.

# **ACUPUNCTURE AND RELATED TECHNIQUES, ARKANSAS STATE BOARD OF**

Act 4 (SB18)

• The Board has a total authorized appropriation of \$11,000 in FY2020 with no authorized positions and is funded with cash funds generated from licensing fees.

# **ADMINISTRATIVE OFFICE OF THE COURTS**

Act 872 (SB68)

- The Administrative Office of the Courts (AOC) has a total authorized appropriation of \$25,153,102 in FY2020 with (131) authorized positions and is funded from the State Central Services Fund, Administration of Justice Fund, Federal Funds, and Special Revenues from a court technology fee and Cash funds from grants.
- Amendment transferred the Commission for Parent Counsel from the Administrative Office of the Courts to Arkansas Public Defender Commission and reallocated \$20,000 from the Operations (Federal Grants Matching) to the Arkansas Public Defender Commission -Commission for Parent Counsel appropriation. Special Language regarding Contracting with State Attorneys was also transferred to Arkansas Public Defender Commission.

# Act 716 (SB67)

- The Trial Court Administrator's (TCA's) have a total authorized appropriation of \$8,125,641 in FY2020 with (122) authorized positions and is funded from the Administration of Justice Fund.
- The Court Reporters have a total authorized appropriation of \$10,213,266 in FY2020 with (122) authorized positions and is funded from the Administration of Justice Fund and Real Estate Transfer Tax.
- The Juvenile Probation and Intake Officers have a total authorized appropriation of \$4,333,990 in FY2020 to provide reimbursements payable from the State Central Services Fund, for these county employees, for payments to the counties for a portion of the costs to employ Juvenile Probation and Intake Officers and for (13) Drug Court Intake Officers, who are state employees funded from the State Central Services Fund.

# **AERONAUTICS, ARKANSAS DEPARTMENT OF**

Act 713 (SB45)

- The Agency has a total authorized appropriation of \$27,624,031 in FY2020 with (5) authorized positions and is funded with special revenues from a tax on the sale of aviation fuels and aviation related products sold in the state, and federal funds.
- Per Governor's letter, the Federal Grants appropriation purpose was changed to include airport grants and related expenses.

# **AGRICULTURE DEPARTMENT, ARKANSAS**

# Act 544 (SB162)

- The Agency has a total authorized appropriation of \$65,627,924 in FY2020 with (574) authorized positions and is funded with Special Revenue from fees, General Revenue and Federal Funds.
- Amendment adds a Farm School Coordinator position with Salary and Match appropriation totaling \$98,048.

# Act 161 (HB1363)

 Provides appropriation for the State Plant Board of \$30,000 for Industrial Hemp Research Program for FY2019.

# Act 162 (HB1372)

• Provides appropriation for the State Plant Board of \$300,000 for Industrial Hemp Research Program for FY2020.

#### ALCOHOLISM AND DRUG ABUSE COUNSELORS BOARD

Act 44 (HB1066)

• The Agency has a total authorized appropriation of \$31,966 in FY2020 with no authorized positions and is funded with cash funds paid for licensure and certification and fund balances.

# **APPRAISER LICENSING & CERTIFICATION BOARD, ARKANSAS**

Act 18 (SB33)

• The Agency has a total authorized appropriation of \$421,566 in FY2020 with (4) authorized positions and is funded with cash generated from the receipt of application fees and annual license renewals.

# ARCHITECTS, LANDSCAPE ARCHITECTS, AND INTERIOR DESIGNERS, ARKANSAS STATE BOARD OF Act 35 (HB1051)

• The Agency has a total authorized appropriation of \$416,621 in FY2020 with (3) authorized positions and is funded with cash funds paid for licensure and certification and fund balances.

# ASSESSMENT COORDINATION DEPARTMENT

Act 71 (SB41)

The Agency has a total authorized appropriation of \$19,390,042 in FY2020 with (36) authorized positions and is funded with fund transfers to the Real Property Reappraisal Fund from the Public School, Municipal Aid, and County Aid Funds, fund balances, Ad Valorem Taxes, general revenue, funds from the County Assessors Continuing Education Fund, and cash funds.

#### **ATHLETIC TRAINING, ARKANSAS STATE BOARD OF**

Act 28 (HB1044)

• The Agency has a total authorized appropriation of \$20,517 in FY2020 with no authorized positions and is funded with cash funds from fees for licenses, renewals, and penalties.

# **ATTORNEY GENERAL, OFFICE OF THE**

# Act 897 (HB1120)

- The Office of the Attorney General has a total authorized appropriation of \$23,237,059 in FY2020 with (177) authorized positions and is funded from the State Central Services Fund, Administration of Justice Fund and Federal Funds.
- Amendment reclassified the Network Administrator to Chief Information Officer at a
  maximum annual salary of \$115,000 and added a Chief Operating Officer with a maximum
  annual salary of \$105,000 while deleting the Fiscal Specialist I position. Amendment also
  revised Special language regarding the transfer of cash settlement funds to the State Central
  Services Fund.
- Amendment added new special language that amends Arkansas Code §20-77-912 to entitle
  the Attorney General or prosecuting attorney to recover reasonable and necessary expenses
  incurred during Medical Fraud investigations and prosecutions and how it is to disbursed.

#### **AUCTIONEER'S LICENSING BOARD**

# Act 43 (HB1064)

• The Agency has a total authorized appropriation of \$157,325 in FY2020 with (1) authorized positions and is funded with cash funds derived from the receipt of fees generated by examinations, licensing fees, renewals, and penalties.

# **AUDITOR OF STATE**

# Act 1 (HB1037)

• The General Appropriation Act has a total authorized appropriation of \$1,363,000 in FY2020 with no authorized positions and is funded from the Constitutional Officers Fund for the payment of Judicial Expenses and Interim Expenses of the House and Senate.

# Act 330 (SB63)

- The Auditor of State Operations and Unclaimed Property Program has a total authorized appropriation of \$32,133,202 in FY2020 with (31) authorized positions and is funded from the State Central Services Fund and Cash funds from property claims.
- Amendment increased the Unclaimed Property Program Operating Expenses from \$488,000 to \$713,000 for a software management system.

#### Act 23 (SB64)

 The Auditor acts as the disbursing officer for Continuing Education program appropriations of \$75,000 each in FY2020 for County Treasurers, County Collectors, Circuit Clerks and County Coroners.

# Act 715 (SB62)

- The Deputy Prosecuting Attorneys have a total authorized appropriation of \$24,868,441 in FY2020 with (258) authorized positions and is funded from the State Central Services Fund.
- Amendment added two positions with salary and match for a total increase of \$192,000.

#### **BAIL BONDSMAN LICENSING BOARD, PROFESSIONAL**

Act 745 (HB1052)

• The Agency has a total authorized appropriation of \$1,762,984 in FY2020 with (4) authorized positions and is funded from the collection of administrative and regulatory fees, license renewal fees, and penalties.

#### **BANK DEPARTMENT, STATE**

Act 46 (HB1112)

• The Agency has a total authorized appropriation of \$10,277,720 in FY2020 with (72) authorized positions and is funded with special revenues generated by semi-annual assessments of all financial institutions under the supervisory authority of the Department.

# **BARBER EXAMINERS, STATE BOARD OF**

Act 24 (HB1038)

• The Board has a total authorized appropriation of \$275,215 in FY2020 with (4) authorized positions and is funded by the collection of fees from licenses and exams.

#### **BEEF COUNCIL**

Act 14 (SB29)

• The Agency has a total authorized appropriation of \$1,067,076 in FY2020 with no authorized positions and is funded with special revenues comprised of a \$1 per head assessment on beef cattle on the purchaser at the point of sale and fund balances.

#### BLIND, ARKANSAS SCHOOL FOR THE

Act 98 (HB1123)

• The Agency has a total authorized appropriation of \$8,676,558 in FY2020 with (105) authorized positions and is funded with general revenue, fund balances, federal funds and cash funds.

# **CAPITOL ZONING COMMISSION**

Act 74 (SB47)

• The Agency has a total authorized appropriation of \$252,357 in FY2020 with (3) authorized positions and is funded with general revenue.

# **CAREER EDUCATION DEPARTMENT - REHABILITATION SERVICES**

Act 121 (HB1149)

• The Agency has a total authorized appropriation of \$60,429,268 in FY2020 with (478) authorized positions and is funded with federal revenue, general revenue, fund balances, special revenue, cash funds and program income (cafeteria fees, contributions, reimbursements, interest income, and institutional services).

# CAREER EDUCATION, DEPARTMENT OF & CAREER ED – PUBLIC SCHOOL FUND

Act 425 (HB1158)

• The Agency has a total authorized appropriation of \$106,025,167 in FY2020 with (91) authorized positions and is funded with Career Education - Public School Fund revenue, fund balances, federal revenue, Educational Excellence Trust Fund revenue, general revenue, interagency fund transfers, special revenue, cash revenue, and other funding.

 An amendment included special language which transferred the balance of the Housing Construction Program (\$329,613) to the Department of Career Education Public School Fund -Vocational Start-up Grants appropriation. The Appropriation for the Start-Up grants is also increased to provide for the transfer and the Housing Construction Program appropriation is deleted from the Act.

#### **CATFISH PROMOTION BOARD**

Act 15 (SB30)

• The Agency has a total authorized appropriation of \$120,000 in FY2020 with no authorized positions and is funded with special revenues comprised of a \$1 per ton assessment on catfish feed on the seller at the point of sale and fund balances.

# **CHIROPRACTIC EXAMINERS BOARD**

Act 86 (HB1065)

• The Agency has a total authorized appropriation of \$187,977 in FY2020 with (2) authorized positions and is funded with cash funds paid for licensure and certification and fund balances.

# **CLAIMS COMMISSION, ARKANSAS STATE**

Act 746 (HB1082)

 The Claims Commission has a total authorized appropriation of \$2,841,867 in FY2020 with (10) authorized positions and is funded from the State Central Services Fund and Miscellaneous Revolving Fund.

# Act 432 (HB1582)

• Provides supplemental appropriation of \$500,000 for FY2019 for Claims due to an increase in the amount of awarded claims.

#### **COLLECTION AGENCIES, STATE BOARD OF**

Act 489 (HB1053)

- The Agency has a total authorized appropriation of \$1,829,676 in FY2020 with (4) authorized
  positions and is funded with the receipt of licensing fees received from collection agencies
  and imposed fines.
- Amendment increased total appropriation by \$150,000: \$100,000 to Arkansas Tech
  University and \$50,000 to Northwest Arkansas Community College to be used exclusively for
  nursing programs.

# **COMMUNITY CORRECTION, DEPARTMENT OF**

Act 119 (HB1141)

- The Department of Community Correction has a total authorized appropriation of \$126,120,079 in FY2020 with (1,488) authorized positions and is funded from General Revenues, special revenues from fees, cash funds from commissary sales and telephone program and federal funds
- The County Jail Reimbursement appropriation totals \$3,000,000 for FY2020.

# Act 569 (HB1583)

• Supplemental appropriation for FY2019 totaling \$300,000 for County Jail Reimbursement including special language for a fund transfer from the General Revenue Allotment Reserve Fund.

# **CONTRACTORS LICENSING BOARD**

# Act 13 (SB28)

The Board has a total authorized appropriation of \$1,806,024 in FY2020 with (18) authorized
positions and is funded from the receipt of fees charged for the examination, issuance, and
renewal of commercial and residential contractor licenses and penalties associated with
violations of regulations.

# **CORN AND GRAIN SORGHUM PROMOTION BOARD**

# Act 39 (HB1057)

The Agency has a total authorized appropriation of \$2,000,000 in FY2020 with no authorized
positions and is funded with special revenues comprised of a 1¢ per bushel assessment on
corn or grain sorghum at the first point of sale or when it enters the USDA loan program and
fund balances.

# **CORRECTION, DEPARTMENT OF**

# Act 120 (HB1142)

- The Department of Correction has a total authorized appropriation of \$459,404,319 in FY2020 with (4,757) authorized positions and is funded from General Revenues, special revenues from product sales, cash funds from commissary sales, work release programs and farm operations, federal funds and available fund balances.
- The County Jail Reimbursement appropriation totals \$17,453,607 for FY2020.

#### Act 570 (HB1584)

• Supplemental appropriation for FY2019 totaling \$700,000 for County Jail Reimbursement including special language for a fund transfer from the General Revenue Allotment Reserve Fund.

# **COUNSELING, ARKANSAS BOARD OF EXAMINERS IN**

#### Act 60 (HB1097)

• The Agency has a total authorized appropriation of \$424,705 in FY2020 with (4) authorized positions and is funded with cash funds derived from fees collected from initial licensure and biannual renewal of licenses.

#### **COURT OF APPEALS, ARKANSAS**

#### Act 88 (HB1080)

• The Court of Appeals has a total authorized appropriation of \$4,802.311 in FY2020 with (49) authorized positions and is funded from the State Central Services Fund.

# **CRIME INFORMATION CENTER, ARKANSAS**

Act 97 (HB1111)

• The Agency has a total authorized appropriation of \$7,645,474 in FY2020 with (74) authorized positions and is funded with General Revenue, special revenues, Federal funds, agency transfers, and other funds.

# **CRIME LABORATORY, STATE**

Act 214 (HB1113)

 The Agency has a total authorized appropriation of \$16,882,003 in FY2020 with (153) authorized positions and is funded with General Revenue, special revenues, and Federal funds.

# **DEAF, ARKANSAS SCHOOL FOR THE**

Act 94 (HB1088)

• The Agency has a total authorized appropriation of \$11,975,637 in FY2020 with (160) authorized positions and is funded with general revenue, federal funds, fund balances, cash funds, and daycare lease payments.

#### **DENTAL EXAMINERS, ARKANSAS STATE BOARD OF**

Act 16 (SB31)

• The Agency has a total authorized appropriation of \$416,467 in FY2020 with (3) authorized positions and is funded with cash funds paid for licensure and certification and fund balances.

#### **DEVELOPMENT FINANCE AUTHORITY**

Act 122 (HB1170)

• The Agency has a total authorized appropriation of \$55,905,653 in FY2020 with (65) authorized positions and is funded with federal funds, cash funds from bond proceeds and funds generated by ADFA programs.

# **DIETETICS LICENSING BOARD, ARKANSAS**

Act 25 (HB1039)

• The Board has a total authorized appropriation of \$38,733 in FY2020 with (1) authorized position and is funded through the collection of application and license renewal fees.

# <u>DISABILITY DETERMINATION, STATE DEPARTMENT FOR SOCIAL SECURITY ADMINISTRATION</u> <u>Act 45</u> (HB1096)

• The Agency has a total authorized appropriation of \$53,037,024 in FY2020 with (429) authorized positions and is funded with federal funds provided by the Social Security Administration.

# **DISABLED VETERANS' SERVICE OFFICE**

Act 91 (HB1085)

• The Agency has a total authorized appropriation of \$39,277 in FY2020 with (1) authorized position and is funded with General Revenue.

#### **ECONOMIC DEVELOPMENT COMMISSION, ARKANSAS**

Act 876 (SB110)

- The Agency has a total authorized appropriation of \$385,694,666 in FY2020 with (108) authorized positions and is funded with bond proceeds, federal revenues, one time or surplus funds for the Quick Action Closing Fund, fund balances, general revenue, and cash funds generated from various energy companies operating within the State for the Quick Start Statewide Energy Efficiency Program.
- Amendment increased total appropriation by \$500,000 for Rural Fire Protection Grants.
- Amendment increased total appropriation by \$5,000,000 for grants to law enforcement agencies and associations.
- Economic Development Incentive Quick Action Closing Fund total appropriation of \$75,000,000 in miscellaneous funds for investment incentives to compete with other states to attract new business and economic development to the State or retain existing business.

#### **EDUCATION, DEPARTMENT OF**

Act 727 (SB138)

- The Agency has a total authorized appropriation of \$830,827,377 in FY2020 with (361) authorized positions and is funded with federal revenue, fund balances, cash revenue, general revenue, Educational Adequacy Funding, Educational Excellence Trust Fund Revenue, a Rainy Day Fund transfer, and others.
- An amendment increased the Succeed Scholarship Program appropriation to \$3 Million, from \$1.5 Million to provide for greater demand and eligibility for the program.
- An amendment provided a \$2 Million appropriation for a grant for the Save the Children Program which provides after school literacy, nutrition, home visiting and early childhood programs in the state.

# **EDUCATION, DEPARTMENT OF - GRANTS AND AID (PUBLIC SCHOOL FUND)**

Act 877 (SB136)

- The Agency has a total authorized appropriation of \$3,030,015,261 in FY2020 with (55) authorized positions and is funded with Department of Education Public School Fund revenue, Educational Adequacy Fund, Educational Excellence Trust Fund, Fund Balances, E-Rate Credit funding and Rainy Day Funding.
- During the 2018 Pre-Session Budget Hearings an appropriation of \$60,000,000 was added by Governor's Letter to provide for grants and aid for the Educator Compensation Reform Program.
- An additional \$1,000,000 in appropriation was added by Governor's letter also during the budget hearings for the NSL Matching Grant Program. During the Regular Session, the amount for this appropriation was also modified in the corresponding special language to reflect the new appropriated total amount of \$5,300,000.
- Per Governor's Letter, a new appropriation of \$1,000,000 is added by amendment for "EIDT Special Education Services" to provide for the payment of special education day treatment services to school districts. These services were previously provided by DHS.
- Amendment added new Special Language added to change any references to "National Student Lunch Funding" to "Enhanced Student Achievement Funding" to be used for the same purposes as set out in law due to the passage of <u>Act 1083</u> of 2019.

#### **EDUCATIONAL TELEVISION COMMISSION, ARKANSAS**

# Act 117 (HB1098)

• The Agency has a total authorized appropriation of \$14,168,113 in FY2020 (102) authorized positions and is funded with cash funds, general revenue, fund balances and proceeds from Marketing &Redistribution sales.

#### **ELECTION COMMISSIONERS, STATE BOARD OF**

# Act 89 (HB1081)

• The Election Commissioners Board has a total authorized appropriation of \$8,561,127 in FY2020 with (7) authorized positions and is funded from general revenue through Miscellaneous Agencies Fund Account and election filing fees.

#### **EMERGENCY MANAGEMENT**

# Act 899 (HB1122)

- The Agency has a total authorized appropriation of \$212,732,994 in FY2020 with (101) authorized positions and is funded with Federal Revenue, Special Revenue from fees and General Revenue Funds.
- Per Governor's letter, added \$200,000 appropriation for immediate expenses related to disaster response request and special language code amendment to create Immediate Disaster Response Fund.
- Per Governor's letter, added appropriation for Arkansas Public Safety Trust Fund Refunds, Investments or Transfers for \$75,000 and Public Safety Trust Fund Administration Expenses for \$180,000 related to passage of <u>Act 660</u> of 2019. Also added appropriation for Arkansas Wireless Information Network (AWIN) Expenses for \$10,000,000.

# Act 344 (SB391)

 Appropriation for \$5,000 for FY2020 for expense reimbursements of the Arkansas Fire Protection Services Board.

#### Act 433 (HB1585)

 Supplemental Appropriation for FY2019 for \$450,000 for operating expenses of the Federal Surplus Property Program.

#### **ENVIRONMENTAL QUALITY, ARKANSAS DEPARTMENT OF**

#### Act 903 (HB1213)

- The Agency has a total authorized appropriation of \$148,669,676 in FY2020 with (418) authorized positions and is funded with special revenue from various fees and penalties; federal revenue from grants from the Environmental Protection Agency and US Department of the Interior; and general revenue.
- Amendment to Hazardous Waste Cleanup appropriation increased \$20,000,000 and a new special language section added that authorizes a \$10,000,000 loan from the Budget Stabilization Trust Fund for cleanup efforts at the Trafalgar site in Bella, Vista, AR.

# Act 345 (SB406)

Supplemental appropriation for FY2019 totaling \$20,000,000 for the Hazardous Waste
 Cleanup appropriation and a new special language section authorizing a \$10,000,000 loan

from the Budget Stabilization Trust Fund for cleanup efforts at the Trafalgar site in Bella, Vista, AR.

#### **ETHICS COMMISSION, ARKANSAS**

Act 191 (SB49)

- The Agency has a total authorized appropriation of \$991,319 in FY2020 with (11) authorized positions and is funded with general revenue.
- Amendment added two positions, an Attorney Specialist and an Ethics Commission Compliance Specialist, and increased Operations appropriation section by \$186,213.

#### **FAIR HOUSING COMMISSION**

Act 768 (SB61))

• The Agency has a total authorized appropriation of \$1,352,743 in FY2020 with (12) authorized positions and is funded with General Revenue, Federal reimbursements from HUD and Trust Funds from assessed penalties.

# FINANCE AND ADMINISTRATION - ALCOHOLIC BEVERAGE CONTROL

Act 900 (HB1140)

• The Agency has a total authorized appropriation of \$6,962,095 in FY2020 with (14) authorized positions and is funded with General Revenue and special revenues from registration fees paid to the agency.

# <u>FINANCE AND ADMINISTRATION - ALCOHOLIC BEVERAGE CONTROL/ENFORCEMENT DIVISION</u> <u>Act 712</u> (SB39)

- The Agency has a total authorized appropriation of \$1,914,092 in FY2020 with (27) authorized positions and is funded with General Revenue.
- Per Governor's letter, \$25,000 in appropriation added in State Operations appropriation to allow officers to attend training on Medical Marijuana/Narcotics and ABC-related enforcement requirements.

#### Act 731 (SB431)

 Supplemental appropriation for FY2019 totaling \$25,000 for conference and travel expenses including special language for a fund transfer from the General Revenue Allotment Reserve Fund.

#### FINANCE AND ADMINISTRATION – BUILDING AUTHORITY DIVISION

Act 711 (SB38)

- The Agency has a total authorized appropriation of \$45,065,050 in FY2020 with (72) authorized positions and is funded with fund balances, rent and reimbursements, and transfers from the State Administration of Justice Fund and the State Central Services Fund.
- Amended to remove special language section relating to agency ability to make rules and regulations for Sustainable Building Design Revolving Loan Fund.
- Per Governor's letter, \$3,000,000 in appropriation added to Building Maintenance appropriation to provide spending authority for recent acquisitions of new facilities and maintenance needs for the agency's portfolio.

# Act 479 (SB433)

• Supplemental appropriation for FY2019 totaling \$2,011,219 for operating expenses and debt service in the Building Maintenance appropriation section.

# FINANCE AND ADMINISTRATION- CHILD SUPPORT ENFORCEMENT

Act 115 (HB1091)

• The Agency has a total authorized appropriation of \$66,561,713 in FY2020 with (808) authorized positions and is funded with Federal funds, General Revenue, federal incentive payments, and state share of Temporary Assistance for Needy Families (TANF) collections.

# FINANCE AND ADMINISTRATION- DISBURSING OFFICER

Act 1006 (HB1109)

- The Agency has a total authorized appropriation of \$2,485,071,902 in FY2020 with no authorized positions and is funded with Special Revenue, State Administration of Justice funds, General Revenue, Budget Stabilization Trust funds, trust funds, M&R proceeds, fees, Workforce 2000 funds, transfers from state agencies, and other miscellaneous sources.
- Miscellaneous Grants and Expenses appropriation includes increases of \$100,000 in appropriation for grants to various entities.
- Amendment deleted the US Olympic Committee appropriation due to lack of funding.
- "Various Temporary Appropriation for State Agencies and Institutions" special language amended to require all requests for additional appropriation come before ALC/JBC before approval.
- Code Amendment adds five additional years of \$887,908 annual payments to the Arkansas State Fair and Livestock Show Association from the City-County Tourist Facilities Aid Fund that runs from FY2021 to FY2025.
- Per Governor's letter, creates new "Arkansas Agricultural Marketing Grants Program" appropriation section that provides \$1 million in appropriation for the Arkansas Agricultural Marketing Grants Program.

#### Act 443 (HB1596)

• Supplemental appropriation for FY2019 totaling \$10,000,000 for Disaster Assistance Grants.

# **FINANCE AND ADMINISTRATION- DIVISION OF RACING**

Act 895 (HB1090)

- The Agency has a total authorized appropriation of \$7,211,647 in FY2020 with (15) authorized positions and is funded with General Revenue and cash funds.
- Per Governor's Letter Amendment adds \$300,000 in appropriation to provide for (2) additional administrative positions due to expanded agency responsibilities and hourly pay increases for returning seasonal extra help at Oaklawn and Southland.
- Per Governor's letter, new "Purses and Awards Transfers" appropriation totaling \$5,000,000 added that will allow the agency to meet requirements of the Arkansas Casino Gaming Amendment that relates to payment of larger purses and awards.

# Act 572 (HB1597)

 Supplemental appropriation for FY2019 totaling \$300,000 for casino licensing and oversight expenses including special language for a fund transfer from the General Revenue Allotment Reserve Fund.

# FINANCE AND ADMINISTRATION- MANAGEMENT SERVICES DIVISION

Act 896 (HB1105)

- The Agency has a total authorized appropriation of \$114,683,845 in FY2020 with (456) authorized positions and is funded with State Central Services Fund, Federal funds, cash funds, fund balances, non-revenue receipts, inter-agency transfers and General Revenue.
- Per Governor's letter, three additional positions added with an accompanying \$246,930 increase in appropriation to State Operations appropriation section, changes language to Department of Justice Non-Victim Assistance Grants State appropriation special language.

#### FINANCE AND ADMINISTRATION- OFFICE OF THE ARKANSAS LOTTERY

Acts 605 and 606 of 2009 created the Arkansas Lottery Commission. A.C.A. 23-115-201 states
that the Commission is a self-supporting and revenue-raising agency of the state. Therefore,
no funds are appropriated for the Lottery Commission. <u>Act 218</u> of 2015 abolished the Lottery
Commission and established the Office of the Arkansas Lottery within the Department of
Finance and Administration to administer the Lottery.

#### FINANCE AND ADMINISTRATION- REVENUE SERVICES DIVISION

Act 1005 (HB1106)

- The Agency has a total authorized appropriation of \$1,400,471,761 in FY2020 with (1,528) authorized positions and is funded with tax refunds, State Central Services Fund, cash funds, and special revenues.
- Per Governor's letter, \$4,500,000 in appropriation added to provide for (51) additional positions due to expanded agency responsibilities, \$100,000,000 added in new appropriation for increased Individual Income tax refunds, and \$12,000,000 in new appropriation added to allow for the increase in 911 service charges that was passed in <a href="Act 660">Act 660</a> of 2019.

#### FINANCE, STATE BOARD OF

• The State Board of Finance appropriation is no longer needed due to a change in investment strategies.

# FIRE PROTECTION LICENSING BOARD, ARKANSAS

Act 8 (SB23)

• The Agency has a total authorized appropriation of \$236,369 in FY2020 with (3) authorized positions and is funded with cash funds from fees for examination, licensure, renewal, and penalties.

#### FORESTERS, ARKANSAS STATE BOARD OF REGISTRATION OF

Act 26 (HB1042)

 The Agency has a total authorized appropriation of \$20,026 in FY2020 with no authorized positions and is funded with Cash revenue from the receipt and renewal collected from Registered Foresters.

# **GAME AND FISH COMMISSION, ARKANSAS STATE**

Act 717 (SB69)

• The Agency has a total authorized appropriation of \$142,122,887 in FY2020 with (630) authorized positions and is funded with special revenue from Conservation Sales Tax, license

fees, and permits; federal revenue from reimbursements and grants; and non-revenue receipts such as timbers sales.

#### **GEOGRAPHIC INFORMATION SYSTEMS OFFICE, ARKANSAS**

Act 80 (SB92)

• The Agency has a total authorized appropriation of \$2,200,623 in FY2020 with (12) authorized positions and is funded with general revenue; trust funds from payments/transfers from local governments and state agencies; and federal revenue.

# **GEOLOGICAL SURVEY**

Act 471 (SB57)

• The Agency has a total authorized appropriation of \$2,637,243 in FY2020 with (30) authorized positions and is funded with General Revenue, Federal and Special Revenue Funds.

# **GOVERNOR, OFFICE OF THE**

Act 53 (SB40)

- The Office of the Governor has a total authorized appropriation of \$6,333,914 in FY2020 with (60) authorized positions and is funded from the State Central Services Fund and the Miscellaneous Revolving Fund.
- The Governor's Emergency Proclamation has a total authorized appropriation in FY2020 of \$500,000.

# Act 56 (SB154)

 Provides appropriation of \$226,250 for FY2019 funded from the Constitutional Officers Fund for expenses of the Governor's Office during the 2019 Regular Session.

#### **GOVERNOR'S MANSION COMMISSION, ARKANSAS**

Act 64 (HB1078)

• The Governor's Mansion Commission has a total authorized appropriation of \$1,930,002 in FY2020 with (10) authorized positions and is funded from the State Central Services Fund and Cash funds.

#### **HEALTH, DEPARTMENT OF**

Act 752 (HB1168)

- The Agency has a total authorized appropriation of \$363,890,172 in FY2020 with (2,336 including Trauma System and TPCP) authorized positions and is funded with federal funds, general revenue, third party reimbursements, fund balances, special revenues derived from fees and fines, Tobacco Settlement fund and other various revenues.
- Trauma System total appropriation of \$26,075,432 in FY2020 to ensure grant funds reach hospitals and EMS providers, creates and maintains a communications system used by hospitals and EMS providers and provides a Trauma Call Center.

#### Act 50 (HB1169)

 Tobacco Prevention and Cessation Programs (TPCP) total authorized appropriation of \$14,674,420 in FY2020 with (34) authorized positions and is funded with proceeds from the Master Tobacco Settlement Fund.

#### **HEALTH SERVICES PERMIT AGENCY**

# Act 95 (HB1095)

• The Agency has a total authorized appropriation of \$507,540 in FY2020 with (5) authorized positions and is funded with general revenue, fund balances and fees from certificate of need applications as authorized by Arkansas Code § 20-8-108.

#### HEARING INSTRUMENT DISPENSERS, ARKANSAS BOARD OF

# Act 17 (SB32)

 The Agency has a total authorized appropriation of \$50,678 in FY2020 with no authorized positions and is funded with receipts generated from examination fees, license fees, and renewal fees.

#### HERITAGE, DEPARTMENT OF ARKANSAS

# Act 902 (HB1210)

- The Agency has a total authorized appropriation of \$53,819,633 in FY2020 with (168) authorized positions and is funded with general revenue, special revenue derived from 45% of the 1/8 cent Conservation Tax, 80% of net Real Estate Transfer Tax collections, fund balances, federal funds, cash funds from Museum, gift shop and Cultural Center proceeds.
- Per Governor's Letter, amends personnel section of bill for a net decrease of 1 position.

# HIGHER EDUCATION, DEPARTMENT OF

# Act 873 (SB93)

- The agency has a total authorized appropriation of \$98,616,273 in FY2020 with (45)
  authorized positions and is funded with General Revenue, Educational Excellence Trust funds,
  federal funds, and cash funds from donations/grants and certification fees.
- Amended to allow \$295,000 to use for the promotion of scholarship programs, including new special language requiring a minimum of half for the Arkansas Futures Grant Program.
- Amended to increase the Washington Center Scholarship line item to \$150,000.
- Amended to include the newly created Osteopathic Rural Medical Practice Student Loan and Scholarship Program (Act 857) appropriation of \$400,000.

# Act 755 (HB1509)

Lowered the threshold of the Private Career School Student Protection Trust Fund and allows
ADHE to use excess funds for scholarships, with priority given for funding veterinary medicine
student loans at Mississippi State University.

#### <u>ARKANSAS STATE UNIVERSITY – BEEBE</u>

# Act 143 (SB132)

• The Institution has a total authorized appropriation of \$54,423,726 in FY2020 with (541) authorized positions and is funded with cash funds from tuition and fees, Federal funds, General Revenue, Educational Excellence Trust funds, and Workforce 2000 funds.

#### Act 478 (SB432)

• Supplemental appropriation for FY2019 totaling \$41,374 for operating expenses.

#### **ARKANSAS STATE UNIVERSITY - JONESBORO**

Act 196 (SB123) State Operations

• The Institution has a total authorized appropriation of \$282,890,733 in FY2020 with (2,244) authorized positions and is funded with cash funds from tuition/fees and sales, General Revenue, federal funds, and Educational Excellence Trust funds.

# Act 157 (HB1201) Biosciences Institute

• The Institute has a total authorized appropriation of \$5,643,838 in FY2020 with (38) authorized positions and is funded with Tobacco Settlement funds.

# **ARKANSAS STATE UNIVERSITY – MOUNTAIN HOME**

Act 130 (HB1202)

• The Institution has a total authorized appropriation of \$16,469,717 in FY2020 with (198) authorized positions and is funded with cash funds from tuition and fees, General Revenue, and Workforce 2000 funds.

#### **ARKANSAS STATE UNIVERSITY - NEWPORT**

Act 142 (SB130)

• The Institution has a total authorized appropriation of \$34,125,898 in FY2020 with (341) authorized positions and is funded with cash funds from tuition and fees, Federal funds, General Revenue, and Workforce 2000 funds.

# **ARKANSAS STATE UNIVERSITY MID-SOUTH**

Act 123 (HB1183)

• The Institution has a total authorized appropriation of \$32,758,052 in FY2020 with (306) authorized positions and is funded with cash funds from tuition and fees, Federal funds, General Revenue, and Workforce 2000 funds.

#### ARKANSAS TECH UNIVERSITY

Act 1008 (HB1197)

• The institution has a total authorized appropriation of \$199,037,584 in FY2020 with (1,670) authorized positions and is funded with cash funds from tuition/fees and sales, General Revenue, federal funds, Educational Excellence Trust funds, and Work Force 2000 funds.

#### Act 434 (HB1587)

• Supplemental appropriation for FY2019 totaling \$63,281 for operating expenses.

#### **BLACK RIVER TECHNICAL COLLEGE**

Act 124 (HB1185)

• The Institution has a total authorized appropriation of \$51,359,355 in FY2020 with (252) authorized positions and is funded with cash funds from tuition and fees, Federal funds, General Revenue, and Workforce 2000 funds.

# **COLLEGE OF THE OUACHITAS**

Act 726 (SB131)

• The Institution has a total authorized appropriation of \$12,682,380 in FY2020 with (225) authorized positions and is funded with cash funds from tuition and fees, Federal funds, General Revenue, and Workforce 2000 funds.

# **COSSATOT COMMUNITY COLLEGE OF THE UNIVERSITY OF ARKANSAS**

Act 302 (HB1186)

• The Institution has a total authorized appropriation of \$17,244,885 in FY2020 with (200) authorized positions and is funded with cash funds from tuition, fees and Federal funds, General Revenue, and Workforce 2000 funds.

# **EAST ARKANSAS COMMUNITY COLLEGE**

Act 217 (HB1190)

- The Institution has a total authorized appropriation of \$38,363,517 in FY2020 with (346) authorized positions and is funded with cash funds from tuition, fees and Federal funds, General Revenue, and Educational Excellence Trust funds.
- Amendment reduced the total number of positions by (23) to correctly align authorized positions with actual number of positions.

# **HENDERSON STATE UNIVERSITY**

Act 129 (HB1196)

• The institution has a total authorized appropriation of \$74,758,980 in FY2020 with (630) authorized positions and is funded with cash funds from tuition/fees and sales, General Revenue, Educational Excellence Trust funds, and federal funds.

#### Act 435 (HB1586)

• Supplemental appropriation for FY2019 totaling \$74,816 for operating expenses.

#### **NATIONAL PARK COLLEGE**

Act 125 (HB1188)

• The Institution has a total authorized appropriation of \$27,786,277 in FY2020 with (376) authorized positions and is funded with cash funds from tuition, fees and Federal funds, General Revenue, Educational Excellence Trust funds, and Workforce 2000 funds.

#### Act 439 (HB1592)

• Supplemental appropriation for FY2019 totaling \$31,759 for operating expenses.

#### **NORTH ARKANSAS COLLEGE**

Act 155 (HB1184)

• The Institution has a total authorized appropriation of \$58,564,284 in FY2020 with (400) authorized positions and is funded with cash funds from tuition and fees, Federal funds, General Revenue, Educational Excellence Trust funds and Workforce 2000 funds.

# Act 440 (HB1593)

Supplemental appropriation for FY2019 totaling \$7,713 for operating expenses.

# **NORTHEASTERN COLLEGE, ARKANSAS**

#### Act 126 (HB1191)

• The Institution has a total authorized appropriation of \$36,661,416 in FY2020 with (299) authorized positions and is funded with cash funds from tuition and fees, Federal funds, General Revenue, Educational Excellence Trust funds and Workforce 2000 funds.

# Act 437 (HB1589)

• Supplemental appropriation for FY2019 totaling \$15,642 for operating expenses.

# **NORTHWEST ARKANSAS COMMUNITY COLLEGE**

# Act 156 (HB1195)

• The Institution has a total authorized appropriation of \$59,150,261 in FY2020 with (1,104) authorized positions and is funded with cash funds from tuition and fees, Federal funds, General Revenue, and Educational Excellence Trust funds.

# Act 438 (HB1591)

• Supplemental appropriation for FY2019 totaling \$37,219 for personal services.

#### **OZARKA COLLEGE**

# Act 128 (HB1194)

The Institution has a total authorized appropriation of \$13,564,086 in FY2020 with (219) authorized positions and is funded with cash funds from tuition and fees, Federal funds, General Revenue, and Workforce 2000 funds.

# PHILLIPS COMMUNITY COLLEGE OF THE UNIVERSITY OF ARKANSAS

# Act 307 (HB1204)

• The Institution has a total authorized appropriation of \$43,015,597 in FY2020 with (325) authorized positions and is funded with cash funds from tuition and fees, Federal funds, General Revenue, Educational Excellence Trust funds, and Workforce 2000 funds. This includes the Helena Campus with a total authorized appropriation of \$28,108,260, the Dewitt Campus with a total authorized appropriation of \$6,776,998 in FY2020, and the Stuttgart Campus with a total authorized appropriation of \$8,130,239 in FY2020.

#### Act 441 (H1594)

• Supplemental appropriation for FY2019 totaling \$19,208 for operating expenses.

# **SOUTH ARKANSAS COMMUNITY COLLEGE**

# Act 144 (SB133)

• The Institution has a total authorized appropriation of \$24,099,268 in FY2020 with (327) authorized positions and is funded with cash funds from tuition and fees, Federal funds, General Revenue, Educational Excellence Trust funds, and Workforce 2000 funds.

#### **SOUTHEAST ARKANSAS COLLEGE**

#### Act 725 (SB129)

• The Institution has a total authorized appropriation of \$18,081,417 in FY2020 with (360) authorized positions and is funded with cash funds from tuition and fees, Federal funds, General Revenue and Workforce 2000 funds.

# **SOUTHERN ARKANSAS UNIVERSITY**

Act 491 (HB1199)

• The institution has a total authorized appropriation of \$73,776,757 in FY2020 with (529) authorized positions and is funded with cash funds from tuition/fees and sales, General Revenue, and Educational Excellence Trust funds.

#### **SOUTHERN ARKANSAS UNIVERSITY – TECH**

Act 197 (SB134)

• The Institution has a total authorized appropriation of \$20,631,630 in FY2020 with (332) authorized positions and is funded with General Revenue, Educational Excellence Trust funds, Federal funds and cash funds from tuition and fees. This includes the SAU – Tech campus with a total authorized appropriation of \$16,470,556, the Arkansas Fire Training Academy with a total authorized appropriation of \$3,150,271, and the Arkansas Environmental Training Academy with a total authorized appropriation of \$1,010,803.

# Act 480 (SB434)

• Supplemental appropriation for FY2019 totaling \$7,592 for operating expenses.

#### **UNIVERSITY OF ARKANSAS**

Act 339 (SB125) Fayetteville

• The institution has a total authorized appropriation of \$1,096,131,286 in FY2020 with (5,466) authorized positions and is funded with cash funds from tuition/fees and sales, General Revenue, federal funds, and Educational Excellence Trust funds.

# Act 481 (SB435) Fayetteville

Supplemental appropriation for FY2019 totaling \$209,841 for regular salaries.

#### Act 338 (SB120) U of A System and Various Divisions

- The institutions have a total authorized appropriation of \$364,663,842 in FY2020 with (2,259) authorized positions and are funded with General Revenue, cash funds from grants, contracts, county funds, and seed sales, federal funds, Educational Excellence Trust funds, and tuition/fees.
- The Division of Agriculture state treasury allocation was increased \$3,000,000 for FY2020.

#### Act 127 (HB1192) Biosciences Institutes

• The two U of A Biosciences Institutes have a combined total authorized appropriation of \$4,790,995 in FY2020 and are funded from Tobacco Settlement funds.

#### **UNIVERSITY OF ARKANSAS - FORT SMITH**

Act 305 (HB1198)

The institution has a total authorized appropriation of \$139,763,260 in FY2020 with (1,119) authorized positions and is funded with cash funds from tuition/fees and sales, General Revenue, federal funds, and Educational Excellence Trust funds.

#### Act 436 (HB1588)

• Supplemental appropriation for FY2019 totaling \$314,589 for regular salaries.

# **UNIVERSITY OF ARKANSAS - LITTLE ROCK**

Act 304 (HB1189)

• The institution has a total authorized appropriation of \$234,262,626 in FY2020 with (2,280) authorized positions and is funded with cash funds from tuition/fees and sales, General Revenue, Educational Excellence Trust funds, and federal funds.

# **UNIVERSITY OF ARKANSAS - MONTICELLO**

Act 723 (SB121)

- The institution has a total authorized appropriation of \$49,318,442 in FY2020 with (661) authorized positions and is funded with General Revenue, federal funds, cash funds from tuition/fees and sales, Work Force 2000 funds, Educational Excellence Trust funds, and timber severance taxes.
- Amended to include an appropriation section of \$731,531 for the Center for Forest Business.

#### **UNIVERSITY OF ARKANSAS - PINE BLUFF**

Act 259 (SB124)

• The institution has a total authorized appropriation of \$97,686,540 in FY2020 with (883) authorized positions and is funded from General Revenue, cash funds from tuition/fees and sales, federal funds, and Educational Excellence Trust funds.

# <u>UNIVERSITY OF ARKANSAS – PULASKI TECHNICAL COLLEGE</u>

Act 306 (HB1203)

• The Institution has a total authorized appropriation of \$73,710,879 in FY2020 with (898) authorized positions and is funded with cash funds from tuition, fees and Federal funds, General Revenue and Workforce 2000 funds.

#### UNIVERSITY OF ARKANSAS COMMUNITY COLLEGE AT BATESVILLE

Act 260 (SB127)

• The Institution has a total authorized appropriation of \$18,073,058 in FY2020 with (272) authorized positions and is funded with cash funds from tuition and fees, General Revenue and Workforce 2000 funds.

#### UNIVERSITY OF ARKANSAS COMMUNITY COLLEGE AT HOPE-TEXARKANA

Act 562 (HB1193)

- The Institution has a total authorized appropriation of \$18,444,003 in FY2020 with (207) authorized positions and is funded with cash funds from tuition, fees and Federal funds, General Revenue and Workforce 2000 funds.
- Amendment increased Cash Fund appropriation by \$100,000 for a new bladesmithing school.

#### Act 204 (SB228)

• Institution and fund center names changed to "University of Arkansas Community College at Hope-Texarkana".

# **UNIVERSITY OF ARKANSAS COMMUNITY COLLEGE AT MORRILTON**

Act 261 (SB128)

• The Institution has a total authorized appropriation of \$35,385,878 in FY2020 with (292) authorized positions and is funded with cash funds from tuition, fees and Federal funds, General Revenue, and Workforce 2000 funds.

# UNIVERSITY OF ARKANSAS COMMUNITY COLLEGE AT RICH MOUNTAIN

Act 303 (HB1187)

• The Institution has a total authorized appropriation of \$12,728,812 in FY2020 with (144) authorized positions and is funded with cash funds from tuition, fees and federal funds, General Revenue, and Educational Excellence Trust funds.

# Act 442 (HB1595)

• Supplemental appropriation for FY2019 totaling \$7,547 for operating expenses.

# UNIVERSITY OF ARKANSAS FOR MEDICAL SCIENCES, CENTER ON AGING, COLLEGE OF PUBLIC HEALTH, BIOSCIENCES INSTITUTE AND ARKANSAS HEALTH EDUCATION CENTER - HELENA Act 986 (SB122) UAMS Operations

- The institution has a total authorized appropriation of \$2,178,284,350 in FY2020 with (11,445) authorized positions and is funded with cash funds from predominantly hospital/clinic fees, General Revenue, federal funds, Educational Excellence Trust funds, and special revenue from the cigarette tax, marriage license fees, the mixed drink tax, and the Komen license plate fee.
- Amended to include an appropriation section of \$20,000,000 for the Winthrop P. Rockefeller Cancer Institute in efforts to attain the National Cancer Institute designation.

Act 1009 (HB1200) Center on Aging, College of Public Health, Biosciences Institute, and Arkansas Health Education Center - Helena

• The institutions have a total authorized appropriation of \$13,933,264 in FY2020 with (113) authorized positions and are funded with Tobacco Settlement funds.

# Act 181 (SB151) National Cancer Institute Designation Trust Fund

• Created the National Cancer Institute Designation Trust Fund which accompanies the \$20,000,000 appropriation section referenced above. Also, places a semi-annual reporting requirement on the Cancer Institute regarding its balances, costs, and revenue.

# **UNIVERSITY OF CENTRAL ARKANSAS**

Act 724 (SB126)

• The institution has a total authorized appropriation of \$191,394,064 in FY2020 with (2,288) authorized positions and is funded from General Revenue, Educational Excellence Trust funds, and cash funds from tuition/fees and sales.

# Act 482 (SB436)

• Supplemental appropriation for FY2019 totaling \$172,111 for regular salaries.

#### **HOME INSPECTOR REGISTRATION BOARD, ARKANSAS**

#### Act 21 (SB44)

• The Agency has a total authorized appropriation of \$82,739 in FY2020 with (1) authorized position and is funded with Home Inspector License fees, fines and fees charged to review and certify educational programs of commercial providers.

# **HOUSE OF REPRESENTATIVES, ARKANSAS**

# Act 163 (HB1387)

• The House of Representatives has a total authorized appropriation of \$6,045,255 in FY2020 with (48) authorized positions and is funded from State Central Services Fund and Constitutional Officers Fund.

# Act 2 (HB1001)

• Provides appropriation of \$1,975,160 for FY2019 funded from the Constitutional Officers Fund to cover expenses of the 2019 Regular Session.

#### **HUMAN SERVICES, DEPARTMENT OF**

• The Agency has a total authorized appropriation of \$9,459,163,488 in FY2020 with (8,284) authorized positions and is funded with federal funds, general revenues, and other state funding sources.

#### **DHS - Director's Office**

# Act 901 (HB1156)

- The division has a total authorized appropriation of \$81,034,995 in FY2020 with (702) authorized positions and is funded with federal funds, general revenues, various program support, and fund balances.
- Per Governor's Letter, added one additional DHS Deputy Director position.

# DHS-Division of Aging, Adult, and Behavioral Health Services

#### Act 875 (SB102)

- The division has a total authorized appropriation of \$223,721,346 in FY2020 with (1,193) authorized positions and is funded with general revenues, federal funds, and various program support.
- Increase of \$3 million, for a line item total of \$8 million, to the Senior Citizen Center line item and Aging and Adult Operations appropriation total to better align with possible funding increases. Also amendment added Special Language allowing any unobligated general revenues, up to \$500,000, left in the named funds or funds accounts at the end of the fiscal year that would normally be transferred into the General Revenue Allotment Reserve Fund (GAD) to be transferred to the Division of Aging, Adult, and Behavioral Health Services to be disbursed to the Senior Citizen Centers as distributed by the Older Americans Act.
- Per Governor's Letter, changes the paying fund for the Senior Olympics appropriation from the Aging and Adult Services Fund Account to the Behavioral Health Services Fund Account to ensure timely payment.
- Per Governor's Letter, adds two pieces of Special Language, one for the current fiscal year (FY2019) and one for subsequent fiscal years (FY2020) that allows any general revenues left in the Community Based Crisis Intervention appropriation to be carried forward to the following year to be used for the same purpose.

 Community Mental Health Centers are funded primarily from the Mental Health Grants appropriation and have a dedicated appropriation total of \$7,508,791. An amendment to Arkansas Code requires reporting for Community Mental Health Centers and lists the required reporting information.

# **DHS-Division of Child Care and Early Childhood Education**

Act 720 (SB103)

- The division has a total authorized appropriation of \$169,496,756 in FY2020 with (198) authorized positions and is funded with federal funds, general revenues and various program support.
- Per Governor's Letter, decrease of \$5 million to the Child Care Grants appropriation, with appropriation reallocated to the DHS Division of Youth Services.
- Amendment adds a \$2 million appropriation section for a grant for statewide programs for low income, at-risk children to be administered by Save the Children.

# **DHS-Division of Children and Family Services**

Act 911 (SB104)

- The division has a total authorized appropriation of \$253,314,672 in FY2020 with (1,281) authorized positions and is funded with federal funds, general revenues, and fund balances.
- Amendment adds a \$50,000 appropriation from the Safe Harbor Fund for Sexually Exploited Children for grants to children's advocacy centers statewide for services and treatment for sexually exploited children.
- Amendment adds a \$2.5 million federally funded appropriation for the Commission for Parent Counsel.

# **DHS-Division of County Operations**

Act 749 (HB1153)

- The division has a total authorized appropriation of \$184,217,320 in FY2020 with (1,820) authorized positions and is funded with federal funds, general revenues, and various program support.
- Per Governor's Letter, increased the Operations appropriation total by \$2.5 million to accommodate increased need for information technology services and expenses.

#### Act 751 (HB1155) – Medicaid Expansion

• The division has a total authorized appropriation of \$2,256,110 in FY2020 with (40) authorized positions and is funded with federal funds and tobacco settlement funds.

# **DHS-Division of Developmental Disabilities Services**

Act 874 (SB101)

- The division has a total authorized appropriation of \$184,288,049 in FY2020 with (2,579) authorized positions and is funded with various program support, general revenues and federal funding.
- Amendment changes special language section entitled Developmental Disabilities Grants to Community Based Providers to expand the specific appropriations which are used exclusively to pay for community based services and outlines the conditions that must be established and maintained in order for a provider to receive these funds.

Amendment adds special language section entitled Elimination of Autism Waiver Services
Waiting List requiring the division to budget, allocate, and expend up to \$1 million for the
elimination of the Autism Waiver Services Program waiting list.

# **DHS-Division of Medical Services**

# Act 719 (SB99)

- The division has a total authorized appropriation of \$8,157,161,905 in FY2020 (112) authorized positions and is funded with federal funds, general revenues, and other state funding sources (including Medicaid Trust funds, provider fees, insurance premium tax, and drug rebates).
- Per Governor's Letter, decreased the Hospital and Medical Services line item and Grants appropriation total by (\$83,417,828) in order to transfer appropriation to the item of the same name within the Tobacco Settlement funded appropriation for adjustments to beneficiary categories (Act 751).
- Per Governor's Letter, increased the Nursing Home Closure Costs appropriation by \$950,000 and the Nursing Home Quality Grants appropriation by \$3,000,000.

# Act 751 (HB1155) – Medicaid Expansion

- The division has a total authorized appropriation of \$108,088,208 in FY2020 with (1) authorized position and is funded with federal funds and tobacco settlement revenues.
- Per Governor's Letter, increased the Hospital and Medical Services line item and Medical Services – Medicaid Expansion Program Grants appropriation total by \$83,417,828 for adjustments to beneficiary categories.

#### **DHS-Division of Provider Services and Quality Assurance**

# Act 750 (HB1154)

- The division has a total authorized appropriation of \$19,015,637 in FY2020 with (197) authorized positions and is funded with general revenues, federal funds, and various program support.
- Per Governor's Letter, establishes a \$400,000 appropriation for Provider Services Grants in order for the division to continue to utilize appropriation and funding granted during the interim.

# Act 751 (HB1155) – Medicaid Expansion

• The division has a total authorized appropriation of \$1,117,050 in FY2020 with (20) authorized positions and is funded with federal funds and tobacco settlement funds.

# **DHS-Division of Services for the Blind**

# Act 770 (SB105)

• The division has a total authorized appropriation of \$10,926,692 in FY2020 with (78) authorized positions and is funded with federal funds and general revenues.

# **DHS-Division of Youth Services**

# Act 769 (SB100)

• The division has a total authorized appropriation of \$64,524,748 in FY2020 with (64) authorized positions and is funded with general revenues, various program support, and federal funds.

- Per Governor's Letter, increase of \$2 million in Operations appropriation total to enhance data reporting and information system needs.
- Per Governor's Letter, increase of \$850,000 in the Community Services appropriation to enhance diversion, family/community evaluations, and treatment monitoring.
- Per Governor's Letter, increase of \$2.15 million in the Residential Services appropriation to enhance PASSE care coordination, quality of behavioral health clinicians, and expand certain group home services.

# **INFORMATION SYSTEMS, DEPARTMENT OF**

Act 102 (HB1160)

• The Agency has a total authorized appropriation of \$103,924,622 in FY2020 with (235) authorized positions and is funded with non-revenue receipts from service contracts with state agencies and local governments.

# **INSURANCE DEPARTMENT**

Act 722 (SB117)

- The Agency has a total authorized appropriation of \$94,779,741 in FY2020 with (189) authorized positions and is funded with existing fund balances, trust funds (interest income, earnings, adjustments, grants, refunds, gifts), employer workers' compensation benefits contributions (revolving funds), special revenue (fees, premiums collected), federal funds, and cash.
- Per Governor's letter, increased total appropriation by \$500,000 to pay for expenses of the Arkansas Health Information Marketplace, which was transferred into the Department by <u>Act</u> <u>107</u> of 2019.
- Language added requiring the Department to conduct research and outreach activities to
  educate consumers about the Marketplace. Language restricts the Department from
  advertising, promoting, or engaging in activities designed to promote or encourage
  enrollment in the Arkansas Works Program and restricts the Department from applying for or
  accepting federal funds. Also requires reporting to Legislative Council regarding the use of
  navigators, guides, certified application counselors, and certified licensed producers under
  Arkansas Code § 23-64-601 et. seq.

#### JUDICIAL DISCIPLINE AND DISABILITY COMMISSION, ARKANSAS

Act 73 (SB46)

• The Commission has a total authorized appropriation of \$699,647 in FY2020 with (6) authorized positions and is funded with General Revenue through the Miscellaneous Agencies Fund.

# **LABOR, ARKANSAS DEPARTMENT OF**

Act 96 (HB1099)

• The Agency has a total authorized appropriation of \$7,559,820 in FY2020 with (94) authorized positions and is funded with general revenue, fund balances, special revenue, federal revenue, transfers from other agencies and cash funds.

# LANDS, ARKANSAS COMMISSIONER OF STATE

Act 424 (HB1110)

• The Commissioner of State Lands has a total authorized appropriation of \$41,009,007 in FY2020 with (45) authorized positions and is funded from the State Central Services Fund and Cash funds which are received through the collection of delinquent taxes or through the sale of tax delinquent lands.

# LAW ENFORCEMENT STANDARDS AND TRAINING, ARKANSAS COMMISSION ON

Act 78 (SB65)

• The Agency has a total authorized appropriation of \$4,636,434 in FY2020 with (55) authorized positions and is funded with General Revenue, Cash and Special Revenue.

# Act 735 (SB489)

 Appropriation for \$300,000 for FY2020 for Law Enforcement Training Expenses due to passage of <u>Act 372</u> of 2019.

#### **LEGISLATIVE AUDIT, ARKANSAS**

Act 99 (HB1138)

Legislative Audit has a total authorized appropriation of \$41,277,795 in FY2020 with (292) authorized positions and is funded from State Central Services Fund, Ad Valorem Taxes, Federal Audit reimbursements and Lottery Proceeds.

# LEGISLATIVE RESEARCH AND THE LEGISLATIVE COUNCIL, BUREAU OF

Act 79 (SB73)

- The Bureau of Legislative Research has a total authorized appropriation of \$17,299,781 in FY2020 with (130) authorized positions and is funded from the State Central Services Fund.
- Amendment authorized six additional positions with no additional salary and match appropriation.

# **LEGISLATIVE RESEARCH DISBURSING OFFICER, BUREAU OF**

Act 79 (SB73)

 The Bureau of Legislative Research Disbursing Officer's has a total authorized appropriation of \$2,033,262 in FY2020 and is funded from the State Central Services Fund for the payment of interim committee study expenses, payment of legislative per diem, mileage and expenses for attendance at interim committee meetings and payment of the state's contributions to the Energy Council.

# **LIEUTENANT GOVERNOR, OFFICE OF THE**

Act 51 (SB35)

• The Office of the Lieutenant Governor has a total authorized appropriation of \$336,394 in FY2020 with (3) authorized positions and is funded from the State Central Services Fund.

# **LIQUEFIED PETROLEUM GAS BOARD**

Act 7 (SB22)

• The Agency has a total authorized appropriation of \$674,266 in FY2020 with (6) authorized positions and is funded with special revenues from license, permit, and inspection fees.

# **MANUFACTURED HOME COMMISSION, ARKANSAS**

Act 27 (HB1043)

• The Agency has a total authorized appropriation of \$449,190 in FY2020 with (3) authorized positions and is funded with special revenue from fees charged to dealers, manufacturers, and installers; and federal revenue from grants from the U.S. Department of Housing and Urban Development.

# **MARTIN LUTHER KING, JR. COMMISSION**

Act 90 (HB1084)

• The Agency has a total authorized appropriation of \$394,789 in FY2020 with (4) authorized positions and is funded with General Revenue and Cash funds.

#### MEDICAID INSPECTOR GENERAL, OFFICE OF

Act 76 (SB58)

• The Agency has a total authorized appropriation of \$7,900,046 in FY2020 with (39) authorized positions and is funded with federal funds, general revenues, and funding transfer.

# MEDICAL BOARD, ARKANSAS STATE

Act 6 (SB21)

• The Agency has a total authorized appropriation of \$3,831,501 in FY2020 with (41) authorized positions and is funded with cash funds from fees for examinations and licensure, annual renewals, credentialing requests, issuance of certificates, and permits

#### **MILITARY DEPARTMENT, STATE**

Act 748 (HB1144)

- The Agency has a total authorized appropriation of \$79,316,327 in FY2020 with (589) authorized positions and is funded with Federal and General Revenue Funds.
- Amendment reallocated expenses of the Civil Air Patrol and to a new line item for \$75,000.
- Amendment added Special Language to allow the Agency to Carry Forward funds remaining in the State Military Department Fund Account each year for construction, maintenance and operating expenses or future construction projects of the Military.
- Amendment added \$1,000,000 appropriation increase the Youth Challenge Program.

# **MINORITY HEALTH COMMISSION, ARKANSAS**

Act 77 (SB59)

• The Agency has a total authorized appropriation of \$245,050 in FY2020 with (3) authorized positions and is funded with General Revenue and Cash Funds.

#### Act 22 (SB60)

• The Agency Minority Health Initiative of the Targeted State Needs Program has a total authorized appropriation of \$1,650,775 in FY2020 with (5) authorized positions and is funded with Tobacco Settlement Funds.

#### Act 483 (SB437)

• Supplemental appropriation for FY2019 for \$300,000 from Tobacco Settlement Funds for operating expenses for the Minority Health Initiative.

# **MOTOR VEHICLE COMMISSION, ARKANSAS**

Act 41 (HB1062)

• The Agency has a total authorized appropriation of \$716,893 in FY2020 with (7) authorized positions and is funded with special revenue derived from license fees, fines and penalties paid by automobile salesmen, dealers, distributors, manufacturers and manufacturers' representatives, sales personnel and motor vehicle lessors.

# **NATURAL RESOURCES COMMISSION, ARKANSAS**

Act 103 (HB1148)

 The Agency has a total authorized appropriation of \$124,812,982 in FY2020 with (86) authorized positions and is funded with General Revenue, Loan Repayments, Federal and Cash Funds.

# Act 732 (SB459)

• Appropriation for \$3,000,000 for FY2020 for expenses associated with the eradication efforts to eliminate feral hogs due to passage of <u>Act 991</u> of 2019.

# **NORTHWEST TECHNICAL INSTITUTE**

Act 116 (HB1092)

• The Institution has a total authorized appropriation of \$8,923,782 in FY2020 with (75) authorized positions and is funded with General Revenue, cash funds, Federal funds, Career Education Grants and Workforce 2000 funds.

#### **NURSING BOARD**

Act 70 (SB20)

• The Agency has a total authorized appropriation of \$3,713,215 in FY2020 with (30) authorized positions and is funded with Special Revenue from license fees, donations and registration fees.

#### **OIL AND GAS COMMISSION**

Act 490 (HB1061)

- The Agency has a total authorized appropriation of \$7,570,638 in FY2020 with (40) authorized positions and is funded with special revenue from oil and gas assessments, permit and application fees, and brine taxes.
- Amendment to special language regarding fund transfers from the Oil and Gas Commission fund to the Abandoned and Orphaned Well Plugging Fund removed review requirement and replaced with a reporting requirement.

#### **OPTICIANS, ARKANSAS BOARD OF DISPENSING**

Act 34 (HB1050)

• The Agency has a total authorized appropriation of \$48,881 in FY2020 with (1) authorized position and is funded with special revenue from license and permit fees.

#### **OPTOMETRY, STATE BOARD OF**

Act 9 (SB24)

• The Agency has a total authorized appropriation of \$177,294 in FY2020 with (2) authorized positions and is funded with cash funds from license fees.

# **PARKS & TOURISM, DEPARTMENT OF**

Act 721 (SB111)

- The Agency has a total authorized appropriation of \$152,183,629 in FY2020 with (804) authorized positions and is funded with Special Revenue from Conservation Tax, Cash Funds from sales and rentals, General Revenue and Federal Funds.
- Amendment added \$1,250,000 appropriation in Tourism Promotion for Arkansas Wine Center Expenses and added a Code Amendment to expand the purpose of how the funds from the Arkansas Wine Grants Fund could be used.

# Act 485 (SB439)

• Supplemental appropriation for FY2019 for \$25,000 in the Retirement and Relocation Promotion Program for Advertising Expenses.

#### **PAROLE BOARD**

Act 714 (SB48)

• The Agency has a total authorized appropriation of \$2,409,301 in FY2020 with (27) authorized positions and is funded with general revenue.

# **PHARMACY, STATE BOARD OF**

Act 33 (HB1049)

• The Agency has a total authorized appropriation of \$2,021,717 in FY2020 with (11) authorized positions and is funded with cash funds from license and exam fees and penalties.

# PHYSICAL THERAPY, ARKANSAS STATE BOARD OF

Act 12 (SB27)

• The Agency has a total authorized appropriation of \$225,719 in FY2020 with (2) authorized positions and is funded with cash funds paid for licensure and certification and fund balances.

#### PODIATRIC MEDICINE, ARKANSAS BOARD OF

Act 32 (HB1048)

• The Agency has a total authorized appropriation of \$6,240 in FY2020 with no authorized positions and is funded with cash funds from license fees, renewals, and penalties.

# PROFESSIONAL ENGINEERS & PROFESSIONAL SURVEYORS, STATE BOARD OF LICENSURE Act 36 (HB1054)

 The Board has a total authorized appropriation of \$617,988 in FY2020 with (6) authorized positions and is funded from the receipt of application fees, examination and renewal fees, and disciplinary civil penalties.

#### PROSECUTOR COORDINATOR, OFFICE OF THE

Act 52 (SB37)

• The Office of the Prosecutor Coordinator has a total authorized appropriation of \$1,214,065 in FY2020 with (12) authorized positions and is funded from the State Central Services Fund and Administration of Justice Funds.

# **PSYCHOLOGY BOARD, ARKANSAS**

Act 5 (SB19)

• The Board has a total authorized appropriation of \$183,817 in FY2020 with (2) authorized positions and is funded by fees collected from licenses and examinations.

# **PUBLIC DEFENDER COMMISSION, ARKANSAS**

Act 871 (SB36)

- The Public Defender Commission has a total authorized appropriation of \$30,452,927 in FY2020 with (276) authorized positions and is funded from the State Central Services Fund, Administration of Justice Funds, User/Attorney Fees and Bail Bond Fees.
- Amendment added two positions with salary and match for a total increase of \$192,000.
- Amendment transferred appropriation totaling \$3,142,156 and special language relating to the Commission for Parent Counsel from the Administrative Office of the Courts to the Arkansas Public Defender Commission. Amendment also added fourteen new extra help positions for the Commission for Parent Counsel.

#### **PUBLIC EMPLOYEES RETIREMENT SYSTEM, ARKANSAS**

Act 101 (HB1159)

 The Agency has a total authorized appropriation of \$1,059,139,699 in FY2020 with (82) authorized positions and is funded with trust funds from investment earnings and employer and employee contributions.

# PUBLIC SCHOOL ACADEMIC FACILITIES AND TRANSPORTATION, DEPARTMENT OF EDUCATION DIVISION OF

Act 145 (SB137)

• The Agency has a total authorized appropriation of \$217,958,227 in FY2020 with (31) authorized positions and is funded with fund balances, a transfer from the rainy day fund, transfers from the ADE Public School Fund, Educational Facilities Partnership funding, and the Division of Academic Facilities and Transportation Fund.

#### **PUBLIC SERVICE COMMISSION**

Act 65 (HB1093)

• The Agency has a total authorized appropriation of \$13,858,117 in FY2020 with (114) authorized positions and is funded with special revenue, fund balances and federal revenue.

#### **REAL ESTATE COMMISSION, ARKANSAS**

Act 20 (SB50)

• The Agency has a total authorized appropriation of \$1,700,889 in FY2020 with (15) authorized positions and is funded with cash funded from the receipts of licenses and license renewals for real estate brokers and educators, and time share developers.

# RICE RESEARCH AND PROMOTION BOARD

Act 40 (HB1058)

• The Agency has a total authorized appropriation of \$21,980,696 in FY2020 with no authorized positions and is funded with cash funds from tariffs, special revenues comprised of a \$1.35 per bushel assessment on rice paid by both buyer and seller at the point of sale or when it enters the USDA loan program, and fund balances.

# **RIVERSIDE TECHNICAL INSTITUTE**

Act 114 (HB1089)

• The Institution has a total authorized appropriation of \$2,457,988 in FY2020 with (36) authorized positions and is funded with General Revenue.

#### **SECRETARY OF STATE, OFFICE OF THE**

Act 898 (HB1121)

- The Secretary of State has a total authorized appropriation of \$33,715,307 in FY2020 with (152) authorized positions and is funded from the State Central Services Fund, Federal funds and Cash funds from fees.
- Added new appropriation for National Statuary Hall Collection in the amount of \$750,000.

#### **SECURITIES DEPARTMENT, STATE**

Act 100 (HB1157)

• The Agency has a total authorized appropriation of \$3,765,975 in FY2020 with (37) authorized positions and is funded with special revenues from filling fees and fines.

#### **SENATE, ARKANSAS**

Act 146 (SB293)

• The Senate has a total authorized appropriation of \$4,128,787 in FY2020 with (15) authorized positions and is funded from State Central Services Fund and Constitutional Officers Fund.

Act 3 (SB1)

• Provides appropriation of \$1,350,000 for FY2019 funded from the Constitutional Officers Fund to cover expenses of the 2019 Regular Session.

#### **SENTENCING COMMISSION, ARKANSAS**

Act 72 (SB43)

• The Agency has a total authorized appropriation of \$412,375 in FY2020 with (3) authorized positions and is funded with General Revenue.

# **SOCIAL WORK LICENSING BOARD, ARKANSAS**

Act 11 (SB26)

• The Agency has a total authorized appropriation of \$190,017 in FY2020 with (2) authorized positions and is funded with cash funds paid for licensure and certification and fund balances.

# SOIL CLASSIFIERS, ARKANSAS STATE BOARD OF REGISTRATION FOR PROFESSIONAL

Act 31 (HB147)

• The Agency has a total authorized appropriation of \$1,296 in FY2020 with no authorized positions and is funded with cash funds from various fees and licenses.

## **SOYBEAN PROMOTION BOARD, ARKANSAS**

Act 38 (HB1056)

• The Agency has a total authorized appropriation of \$8,300,000 in FY2020 with no authorized positions and is funded with special revenues comprised of a 0.25% of net market price assessment on soybeans paid by the buyer at the point of sale and deducted from the amount paid the producer and fund balances.

# **SPEECH-LANGUAGE PATHOLOGY AND AUDIOLOGY, BOARD OF EXAMINERS**

Act 30 (HB1046)

• The Agency has a total authorized appropriation of \$143,548 in FY2020 with (1) authorized position and is funded with cash funds from license renewal, application fees, and penalties.

#### SPINAL CORD COMMISSION

Act 93 (HB1087)

• The Agency has a total authorized appropriation of \$2,936,929 in FY2020 with (27) authorized positions and is funded with General Revenue, Cash and Federal Funds.

#### STATE LIBRARY, DEPARTMENT OF EDUCATION - ARKANSAS

Act 153 (HB1083)

• The Agency has a total authorized appropriation of \$13,003,508 in FY2020 with (52) authorized positions and is funded with State Library Public School Funding, general revenue, federal revenue, fund balances, and cash funds.

# **STATE POLICE, DEPARTMENT OF ARKANSAS**

Act 1007 (HB1130)

- The Agency has a total authorized appropriation of \$141,329,277 in FY2020 with (1,078) authorized positions and is funded with General Revenue, Special Revenue from fees and Federal Revenue.
- Amendment provides \$2,100,000 increase in appropriation for salary and match and special language authorizing a 5% salary increase and established a salary administration grid.
- Per Governor's letter Special Language deleted dealing with AWIN due to the transfer of AWIN to Emergency Management.

#### Act 759 (HB1637)

• Supplemental appropriation for FY2019 for \$147,444 in Operations Appropriation for operating expenses and Special Language added to allow any funds remaining from salvage auction buyer's identification cards may be used for operating expenses.

#### **SUPREME COURT, ARKANSAS**

Act 780 (HB1221)

- The Supreme Court has a total authorized appropriation of \$10,394,952 in FY2020 with (70) authorized positions and is funded from the State Central Services Fund and Cash funds from fees.
- Amendment added appropriation for the Supreme Court Bar of Arkansas in the amount of \$5,075,000.

#### **TEACHER RETIREMENT SYSTEM, ARKANSAS**

Act 81 (SB95)

• The Agency has a total authorized appropriation of \$1,753,889,224 in FY2020 with (87) authorized positions and is funded with trust funds from investment earnings and employer and employee contributions.

# **TOBACCO CONTROL BOARD, ARKANSAS**

Act 75 (SB51)

• The Agency has a total authorized appropriation of \$2,665,305 in FY2020 with (31) authorized positions and is funded with cash, general revenue, a grant from the Arkansas Department of Health using Master Tobacco Settlement monies for the sales to minors' checks and enforcement, and special revenue in the form of permit fees.

# **TOBACCO SETTLEMENT COMMISSION**

Act 19 (SB34)

• The Agency has a total authorized appropriation of \$416,627 in FY2020 with (2) authorized positions and is funded with the interest earnings on the Tobacco Settlement Program Fund and Program Accounts.

#### **TOWING AND RECOVERY BOARD, ARKANSAS**

Act 10 (SB25)

• The Agency has a total authorized appropriation of \$317,706 in FY2020 with (5) authorized positions and is funded with cash funds from fees for licensure, safety permits, and penalties.

# TRANSPORTATION, ARKANSAS DEPARTMENT OF

Act 158 (HB1214)

The Agency has a total authorized appropriation of \$2,992,679,000 in FY2020 with (4,712) authorized positions and is funded with federal revenue from grants from the U.S.
 Department of Transportation; special revenue from motor fuel taxes, half-percent sales/use tax, natural gas severance tax, vehicle licenses, and special permit fees; trust funds from employer and employee contributions; and general revenue

#### TREASURER OF STATE, OFFICE OF THE

Act 779 (HB1134)

- The Treasurer of State has a total authorized appropriation of \$6,094,852 in FY2020 with (35) authorized positions and is funded from the State Central Services Fund.
- Amendment added additional appropriation in the amount of \$830,063 funded from State Central Services for two new positions and position reclassifications and deleted the Investments – Cash appropriation.

#### Act 154 (HB1133)

• The Treasurer is the disbursing officer for the City/County Tourist Facilities Assistance appropriation which has a total authorized appropriation of \$887,908 in FY2020 and is funded from General Revenue. The Arkansas State Fair and Livestock Show Association is the last remaining participant in the City/County Tourist Facilities Assistance Program.

# Act 1006 (HB1109)

 Code Amendment adds 5 additional years of \$887,908 annual payments to the Arkansas State Fair and Livestock Show Association from the City-County Tourist Facilities Aid Fund that runs from FY2021 to FY2025.

# Act 118 (HB1136)

The Treasurer is the disbursing officer for the Amendment 74 Property Tax Distribution which
has a total authorized appropriation of \$1.5 billion in FY2020 to redistribute property tax
collections to counties.

# Act 47 (HB1131)

 The Treasurer is the disbursing officer for the General Obligation Bonds which has a total authorized appropriation of \$120 million for FY2020 including \$52 million for College and Higher Education Bonds and \$68 million for Water, Waste Disposal and Pollution Abatement to allow for the payment of the debt service on these bonds and is funded by General Revenue.

# Act 48 (HB1135)

• The Treasurer is the disbursing officer for Local Sales and use Taxes with a total appropriation of \$1.5 billion which provided an authorized appropriation of \$750 million for cities and \$750 million for counties in FY2020 to distribute their portion of collected sales and use taxes.

# Act 67 (HB1132)

 The Treasurer is the disbursing officer for the Local Law Enforcement and Emergency Medical Assistance appropriations which total \$600,000 for FY2020 with \$300,000 each for operating expenses of the Arkansas Ambulance Association and Arkansas Association of Chiefs of Police and is payable from Special Revenues derived from traffic fines.

# Act 49 (HB1137)

 The Treasurer is the disbursing officer for Animal Rescue Shelters which has a total appropriation of \$50,000 in FY2020 including \$25,000 for cities and \$25,000 for counties for operation of governmentally owned shelters and is funded from fees from special license plates.

#### TREASURER OF STATE - COUNTY AND MUNICIPAL AID

# Act 747 (HB1139)

- County Aid has a total authorized appropriation of \$550,428,616 in FY2020 to provide spending authority for the Treasurer's Office to distribute General, Special and Federal Revenues to counties. The appropriation for General Revenue distribution is \$21,428,616 for FY2020.
- Amendment added \$5 million in appropriation to Special Revenues for Counties for passthrough funds from net gaming receipts.
- Municipal Aid has a total authorized appropriation of \$221,372,099 for FY2020 to provide spending authority for the Treasurer's Office to distribute General, Special and Federal Revenues to municipalities. The appropriation for General Revenue distribution is \$29,372,099 for FY2020.
- Amendment added \$10 million in appropriation to Special Revenues for Cities for passthrough funds from net gaming receipts.

# **VETERANS AFFAIRS**

Act 718 (SB74)

- The Agency has a total authorized appropriation of \$36,212,949 in FY2020 with (290) authorized positions and is funded with Cash, Federal and General Revenue Funds.
- Per Governor's letter added appropriation totaling \$1,026,009 for personal services, operating expenses and maintenance expenses for Veterans Homes.

Act 484 (SB438)

• Supplemental appropriation for FY2019 for \$100,000 in Operations appropriation for personal services and operating expenses.

# **VETERANS' CHILD WELFARE SERVICE OFFICE, ARKANSAS**

Act 92 (HB1086)

• The Agency has a total authorized appropriation of \$154,747 in FY2020 with (2) authorized positions and is funded with General Revenue.

# **VETERINARY MEDICAL EXAMINING BOARD**

Act 29 (HB1045)

• The Agency has a total authorized appropriation of \$115,868 in FY2020 with (1) authorized position and is funded with special revenue from license and exam fees.

# **WATERWAYS COMMISSION**

Act 778 (HB1094)

- The Agency has a total authorized appropriation of \$7,309,799 in FY2020 with (3) authorized positions and is funded with fund balances, Ad Valorem Tax revenues, Inter-Agency transfers, and general revenue.
- Arkansas Waterways Commission Appropriation totals \$309,799 and includes an increase of \$50,000 to provide for anticipated Ad Valorem Tax Revenue increases as dedicated by <u>Act 561</u> of 2019.
- Arkansas River Navigation System Expenses is a new appropriation added for \$2,000,000 to provide for River Navigation System activities and maintenance. Funding is dedicated by <u>Act</u> 561 of 2019.

# **WHEAT PROMOTION BOARD**

Act 37 (HB1055)

• The Agency has a total authorized appropriation of \$444,494 in FY2020 with no authorized positions and is funded with special revenues comprised of a 1¢ per bushel assessment for wheat on the buyer at the point of sale or when it enters the USDA loan program and fund balances.

#### **WORKERS' COMPENSATION COMMISSION**

Act 54 (SB42)

• The Agency has a total authorized appropriation of \$33,596,520 in FY2020 with (115) authorized positions and is funded with fund balances, trust fund revenue and cash funds.

# **WORKFORCE SERVICES, DEPARTMENT OF**

Act 334 (SB94)

- The Agency has a total authorized appropriation of \$669,815,098 in FY2020 with (890) authorized positions and is funded with federal revenue, fund balances, stabilization tax revenues, general revenue, and advance interest funds.
- The purpose of the Excess Unemployment Benefits/Expenses Appropriation is changed by amendment to name specific programs administered by the Department of Workforce Services (DWS), including Temporary Assistance for Needy Families, Workforce Opportunity Investment Act, and other employment programs administered by DWS.