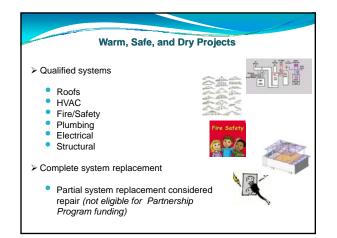



N	laster Plan/Partnersh	ip Progra	m
	Two-Year Cyc	le	
DATE	MILESTONE	DISTRICT	DIVISION
ODD YEAR			
February 1	Preliminary Master Plan		
May 1	Partnership Program Project List		\$
ing i	r artificioni pri ogram i rojour zior		_
EVEN YEAR		l	
February 1	Final Master Plan		
March 1	Partnership Program Project Applications		

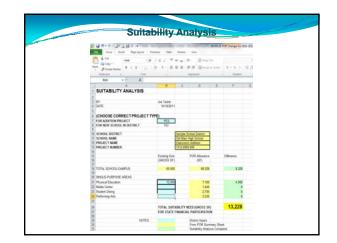
		Master Plan Ta	ibs	Master Plan Update
			Master Plan Feb 1 Even Year	Preliminary Master Plan Feb 1 <u>Odd Year</u>
>	TAB 1	District Information	x	х
>	TAB 2	School Board Resolution	x	
>	TAB 3	Public Hearing	x	
>	TAB 4	District Enrollment Projections	x	х
>	TAB 5	Community & District Profile (Optional)	x	
>	TAB 6	Narrative Analysis	x	х
>	TAB 7	Insurance	x	х
>	TAB 8	Identification of Access Issues	x	
>	TAB 9	Custodial Plan	x	х
>	TAB 10	Maintenance Plan	x	x
>	TAB 11	Preventative Maintenance Plan	x	х
>	TAB 12	Projected Replacement Schedule for Life Cycle Systems	x	x
>	TAB 13	Committed Projects	x	х
>	TAB 14	Planned New Construction Projects	x	х
>	TAB 15	Annual Expenditures for Maintenance/Repair & Capital Outlay	x	







	Iram	110	(eq	•	enc	<b>mts</b>	(PC	<u>JK</u> )	and the second se		
Prog											
C	-		-				-				_
the new part faring for	an in	haven a	-	anal a	ror charge	No. 2011-201	3 (Read-Dely)	1. sector	any second	Phonese S	
-10 -10 -10 -10	$K \in \Xi$		12	lee .			1.182	- 324			
Pady (Frank Party B. F. H. 1991)	I A B	1 1 1 1 1	× =		11.5	1 154.4		c fromat			
Chattant 1		100			-	-			Taini		
810 - 2 6											
A	6		1.1	. 1			1001	1.1		1.1	1 M
1 SCHOOL DISTRICT	Sample Schol	o Denist	1								
2 SCHOOL NAME	Old Main High	School			OCUMEN	TATION					
3 PROJECT NAME	Ownerson Ad	diturt			Aue Texter	- 11 C	1				
<ul> <li>PROJECT MANNER</li> <li>1. MANNER OF STUDENTS Even maximum</li> </ul>	11145000500			DATE	10-10-2011						
5 Codecadar	Grade 7	they of stude	2. ALTCHE			And service	ing bitchen so	All heaters	And in case		
F Grade 1	Grade 8				or YES or N	D # school	will have man	ning hitches			
8 Grade 2	Grade N										
		- 10	Warning K		NO.						
8 Grade 3	Grade 10		Warning K Full Denica		NO YES	1					
8 Grade 3 15 Grade 4	Grade 10 Grade 11		Full Denica	Kithet	YES	1					
8 Grade 3	Grade 10		Full Denics	STORY SE	YES		Fi) - Seran	State			
Gade 1     Gade 4     Gade 4     Gade 4     Gade 4	Grade 10 Grade 11 Grade 10	100	Full Denics 3. MIR.11 Saloct Rom 4. 101AL	STORY SE STORY SE SPACE E	YES DHORN chool is mult KISTING CA			Story Ortex Top			
Copie     C	Grade 11 Grade 11 Grade 12 TOTAL	a a a a a	Full Service 3. IMAR 11 Select from 4. YOFAL 54.014	STORY SE STORY SE SPACE E Spare F	YES Chool is mult KISTING CA				-		
Cover     C	Grade 11 Grade 11 Grade 13 TOTAL	and	Full Service 5. MILL Torner 8. TOTAL 54.012 8.102	STORY SE STORY SE SPACE E Spare F Spare F	YES Chool is mult NSTING CA	arus	60.000				
Outle      Outle	Grade 11 Grade 11 Grade 13 TOTAL	and	Full Service Select from 4. YOFAL 54.014 8.102 62.115	STORY SE STORY SE SPACE E Spare F	YES Chool is mult sisting ca we we	TOTAL SPI	ACES (sum)	Greek Se	lipas fr		
Cover     C	Guain 11 Guain 12 Guain 12 Guain 12 TOTAL 1 SPACE ALLO	NANCE	Full Service 3. 8606.11 Select from 4. 107.64 54.014 8.102 62.115 0.10	STORY SE STORY SE SPACE E Spare F Spare F	YES CHOOL Chool is mult KISTING CA WE WE WE	arus	ACES (sum)	Greek Se			
Control     Contro     Control     Control     Control     Control     Control     Co	Grade 11 Grade 11 Grade 12 TOTAL 1 SPACE ALLO PARE FOOTAL	NANCT 4	Full Derect 3. Mol. 11 Select from 4. TOFAL 34.012 42.115 62.115 61.010 88.225	STORE SE STORE SE SPACE E Spare 7 Square 7 Square 7	YES DRAR chool is mult statistical can well well well well	TOTAL SPI NEW SPA	ACES (sum) CES (sum) G SPACES	Greek Se	Square Fe	-	
Control     Contro     Control     Control     Control     Control     Control     Co	Guain 11 Guain 12 Guain 12 Guain 12 TOTAL 1 SPACE ALLO	NANCT 4	Full Derect 3. Mol. 11 Select from 4. TOFAL 34.012 42.115 62.115 61.010 88.225	STORE SE STORE SE SPACE E Spare 7 Square 7 Square 7	YES CHOOL Chool is mult KISTING CA WE WE WE	TOTAL SPI NEW SPA	ACES (sum) CES (sum) G SPACES eit final	Contract	Spaces	REQUER	
Control     Contro     Control     Control     Control     Control     Control     Co	Grade 11 Grade 11 Grade 12 TOTAL 1 SPACE ALLO PARE FOOTAL	MANKET A MANKET A	Full Derect 3. Mol. 11 Select from 4. TOFAL 34.012 42.115 62.115 61.010 88.225	STORY SE STORY SE SPACE E Square F Square F Square F Square F	YES DRAR chool is mult statistical can well well well well	TOTAL SPUS	ACES (sum) CES (sum) G SPACES	TOTAL	Square Fe	REQUER	ECK
Control     Contro     Control     Control     Control     Control     Control     Co	Grain 11 Grain 11 Grain 11 Grain 11 Grain 11 Grain 11 TOTAL 1 SPACE ALLO STANDARD STANDARD	NANCT 4	Full Service S. MOR, Th. Select from 8. TOTAL SLOTA 8. 102 62, 115 0, 100 88, 200 94ACES	STORY SE STORY SE SPACE E Square F Square F Square F Square F	YES DEXA chool is mult wit wit wit wit wit wit wit wit wit wi	TOTAL SPI NEW SPA	ACES (sum) CES (sum) G SPACES et final pratice)	TOTAL	SPACES	REQUISE O	ECK
Cost      C	Grain 11 Grain 11 Grain 11 Grain 11 TOTAL 1 SPACE ALLO STANDARD	MANKET A MANKET A	Full Service S. MOR, Th. Select from 8. TOTAL SLOTA 8. 102 62, 115 0, 100 88, 200 94ACES	STORY SE STORY SE SPACE E Square F Square F Square F Square F	YES DEXA chool is mult wit wit wit wit wit wit wit wit wit wi	TOTAL SPUS	ACES (sum) CES (sum) G SPACES et final pratice)	TOTAL	SPACES	REQUISE O	ECK
Course     Course	Grade 11 Grade 11 Grade 11 Grade 11 Grade 11 Grade 11 TOTAL 1 SPACE ALLO STANDARD STANDARD STANDARD STANDARD	MANKET A MANKET A	Full Service S. MOR, Th. Select from 8. TOTAL SLOTA 8. 102 62, 115 0, 100 88, 200 94ACES	STORY SE STORY SE SPACE E Square F Square F Square F Square F	YES DEXA chool is mult wit wit wit wit wit wit wit wit wit wi	TOTAL SPUS	ACES (sum) CES (sum) G SPACES et final pratice)	TOTAL	SPACES	REQUISE O	ECK
Control C	Grade 11 Grade 11 Grade 11 Grade 11 Grade 11 Fortal TOTAL SPACE ALLO SPACE ALLO STANDARD STAN	MANKET A MANKET A	Full Service S. MOR, Th. Select from 8. TOTAL SLOTA 8. 102 62, 115 0, 100 88, 200 94ACES	STORY SE STORY SE SPACE E Square F Square F Square F Square F	YES DEXA chool is mult wit wit wit wit wit wit wit wit wit wi	TOTAL SPUS	ACES (sum) CES (sum) G SPACES et final pratice)	TOTAL	SPACES	REQUISE O	
Grade     Grade     Grade     Grade     Grade     Total Information practs     Service Service Service Automatic     Total Information Practs     Total Information     Total     Total     Total     Total     Total     Total     Total Inf	Gaste 11 Gaste 11 Gaste 11 Gaste 11 TOTAL 1 SPACE ALLO STANDARD STANDARD STANDARD	MANKET A MANKET A	Full Service S. MOR, Th. Select from 8. TOTAL SLOTA 8. 102 62, 115 0, 100 88, 200 94ACES	STORY SE STORY SE SPACE E Square F Square F Square F Square F	YES DEXA chool is mult wit wit wit wit wit wit wit wit wit wi	TOTAL SPUS	ACES (sum) CES (sum) G SPACES et final pratice)	TOTAL	SPACES	REQUISE O	ECK
Control of Contro	Gaste 11 Gaste 11 Gaste 11 TOTAL I SPACE ALLO STANDARD ST	MANKET A MANKET A	Full Service S. MOR, Th. Select from 8. TOTAL SLOTA 8. 102 62, 115 0, 100 88, 200 94ACES	STORY SE STORY SE SPACE E Square F Square F Square F Square F	YES DEXA chool is mult wit wit wit wit wit wit wit wit wit wi	TOTAL SPUS	ACES (sum) CES (sum) G SPACES et final pratice)	TOTAL	SPACES	REQUISE O	ECK
Control Service Service     Control Service	Goate 11 Goate 11 Goate 11 Goate 11 Octav SPACE ALLO STANDARD STANDARD STANDARD STANDARD STANDARD STANDARD STANDARD STANDARD STANDARD	MANKET A MANKET A	Full Service 3. MAA.11 Solution Scient from Scient fr	STORY SE STORY SE SPACE E Square F Square F Square F Square F	YES DEXA chool is mult wit wit wit wit wit wit wit wit wit wi	TOTAL SPUS	ACES (sum) CES (sum) G SPACES et final pratice)	TOTAL	SPACES	REQUISE O	Alles
Control of Contro	Gaste 11 Gaste 11 Gaste 11 TOTAL I SPACE ALLO STANDARD ST	MANKET A MANKET A	Full Service S. MOR, Th. Select from 8. TOTAL SLOTA 8. 102 62, 115 0, 100 88, 200 94ACES	STORY SE STORY SE SPACE E Square F Square F Square F Square F	YES DEXA chool is mult wit wit wit wit wit wit wit wit wit wi	TOTAL SPUS	ACES (sum) CES (sum) G SPACES et final pratice)	TOTAL	SPACES	REQUISE O	ECK
Constant Constan	Grain 11 Grain 11 Grain 10 Grain 10 Grain 10 SPACE ALLO SPACE ALLO STAREARD	MANKET A MANKET A	Full Service 5. MAR.11 Solution than 5. MAR.12 5. M	STORY SE STORY SE SPACE E Square F Square F Square F Square F	YES DEXA chool is mult wit wit wit wit wit wit wit wit wit wi	TOTAL SPUS	ACES (sum) CES (sum) G SPACES et final pratice)	TOTAL	SPACES	REQUISE O	ECK AUE)
Constant Sector Se	Saves 11 Oracis 11 Oracis 12 Oracis 12 SPACE ALLO STANEDARD STANED	MANKET A MANKET A	Full Service 3. MAR.11 Solution than 54.012 54.012 62.015	STORY SE STORY SE SPACE E Square F Square F Square F Square F	YES DEXA chool is mult wit wit wit wit wit wit wit wit wit wi	TOTAL SPUS	ACES (sum) CES (sum) G SPACES et final pratice)	TOTAL	SPACES	REQUISE O	AND
Constant Constan	Grain 11 Grain 11 Grain 10 Grain 10 Grain 10 SPACE ALLO SPACE ALLO STAREARD	MANKET A MANKET A	Full Service 5. MAR.11 Solution to the Solution to the	STORY SE STORY SE SPACE E Square F Square F Square F Square F	YES DEXA chool is mult wit wit wit wit wit wit wit wit wit wi	TOTAL SPUS	ACES (sum) CES (sum) G SPACES et final pratice)	TOTAL	SPACES	REQUISE O	AUE AUE






	Educational Facilities Partnership Fund Committed Projects (In Dollars)					
Intermediate Repair	28,079,953.32					
Transitional	86,000,000.36					
Catastrophic	2,448,856.00					
Partnership 2006 - 2007 2007 - 2009 2009 - 2011 *2011 – 2013	207,002,324.77 268,502,373.34 110,267,851.47 190,260,807.00					
SUBTOTAL PARTNERSHIP	776,033,356.58					
TOTAL COMMITTED PROJECTS	892,562,166.26					

En	iding Fund B	alances (In L	<i>Dollars)</i>
PROGRAM	TOTAL REVENUE	TOTAL EXPENDITURES	ENDING FUND BALANCE
TROOMAIN .	TOTAL NETENDE	EXTENSIONED	DALANOL
FY2005	20,000,000.00	0.00	20,000,000.00
FY2006	52,442,523.95	30,614,911.76	41,827,612.19
FY2007	89,171,750.00	83,056,280.58	47,943,081.61
FY2008	501,131,925.00	104,995,660.99	444,079,345.62
FY2009	49,140,709.00	122,546,114.07	370,673,940.55
FY2010	34,495,435.60	113,361,185.47	291,808,190.68
FY2011	55,220,716.00	120,811,853.17	226,217,053.51
FY2012 EST	57,449,199.00	100,166,642.00	183,499,610.51
FY2013 EST	59,677,682.00	95,000,000.00	148,177,292.28
FY2014 EST		80,000,000.00	68,177,292.62
FY2015 EST		35,000,000.00	33,177,293.09
FY2016 EST		7,009,518.00	26,167,775.09





## **Transportation - Questions**

- Address whether the current system for distributing transportation funding to districts provides a suitable level of equity to districts given that the variance in transportation costs per ADM is 9 to 1? As a point of reference the variance in teacher salaries is approximately 2 to 1.
- State your position on the best method for addressing transportation expenditures given the demand for transportation varies significantly from district to district in the percentage of students transported. Should transportation expenditures be handled differently from other categorical funding for subsets of students with additional needs?

		As of Nov	ember 9	), 201	1		
Program	Committed Funds	Expended Funds	Remaining Funds	Number of Projects	Number of Completed Projects	Number of Rescinded Projects	Number of Projects in Progress
Partnership 0607	\$206,935,942.23	\$201,703,485.60	\$5,232,456.63	1158	637	476	45
Partnership 0709	\$266,783,739.81	\$213,727,472.37	\$53,056,267.44		162	143	73
Partnership 0911 Partnership 1113 (Year One)	\$109,360,857.71 \$149,077,624.26	\$63,012,127.28 \$2,505,096.94	\$46,348,730.43 \$146,572,527.32		99 2	29 15	116 152
TOTALS	\$732,158,164.01	\$480,948,182.19	\$251,209,981.82	1949	900	663	386
Partnership 1113 (Year Two)	\$0.00	\$0.00	\$0.00	51			

					130		
	Academic Facilities Partnership Program Project Types						
		COSTS IN	MILLIONS (II	n Dollars)			
	PARTNERSHIP PROGRAM	TOTAL STATE COMMITMENT	SPACE	WARM, SAFE & DRY			
	2006 - 2007	207.00	192.50	14.50			
	2007 - 2009	268.10	250.80	17.30			
	2009 - 2011	110.30	76.90	33.40			
	2011 - 2013 YEAR ONE	149.10	117.20	31.90			
As of S	2011 - 2013 YEAR TWO Reptember 19, 2011	31.70	19.50	12.20			


		and the second
Academic Facility	Projects	
Warm, Safe, and Dry Projects		
<ul> <li>Roofing</li> <li>HVAC</li> <li>Plumbing</li> <li>Electrical</li> <li>Fire &amp; Safety</li> <li>Combination</li> </ul>	258 154 26 148 253 131	
<ul> <li>Space</li> <li>New School</li> <li>Addition</li> <li>Conversion</li> <li>Addition &amp; Conversion</li> </ul>	78 410 27 6	

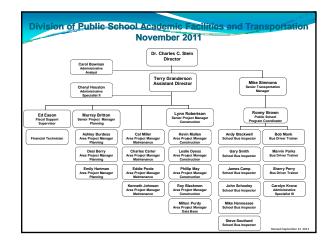






								-		-			
					Cos	st Fa	acto	rs					
Division	of Public Sch	ol Academ	c Facilities	& Transporta	tion						NEW FA	CILITIES	
Bienniun	FY2013/FY2	015 Master	Plan Budg	et Estimates									
						Date of cur version:	rent	October 31					
						VEISION.		October 31	, 2011				
NOTE: I	DISTRICTS N	AY USE TH	E FOLLON	VING COST I	NFORMA	TION FOR	MASTER F	LANNING F	URPOSES	. THE DIVI	SION WILL	USE THIS	
				TH THE ACAD								RTICIPATIO	IN
8	OR PARTNE	RSHIP PR	DJECTS FI	OR BIENNIUN	/ 2013 - 2	015 PROJE	CTS. ACT	UAL PROJE	ECT COSTS	5 MAY VAR	Υ.		
New Fac	lities Cost Es	timates inc	luding Site	work, per Proi	ect Squar	e Footage							
				idation and/or			vision.						
Additions	, Space Con	ersions and	d System R	enovations - s	see other t	abs							
		DIRECT AN	D INDIRE	CT COST OF	NEW FAC	CILITY							
					Fort		Hot						West
				Fayetteville	Smith	Harrison \$163.76						Texarkana	
K-5	200	\$161.79	\$153.31 \$148.29	\$160.89 \$155.57	\$175.00	\$163.76	\$156.19	\$175.00 \$169.77	\$175.00	\$175.00 \$171.73	\$163.16 \$157.84	\$166.78 \$161.17	\$168.64
K-5	550	\$156.50	\$143.72	\$150.72		\$153.54	\$146.44	\$164.34	\$167.02	\$166.43	\$153.00	\$156.04	\$157.92
K-5	750	\$149.03	\$141.19	\$147.98	\$161.59	\$150.86	\$143.88	\$161.18	\$164.10	\$163.51	\$150.35	\$153.10	\$155.01
K-5 K-5	750 950	\$149.03 \$147.16	\$141.19 \$139.40	\$147.98 \$146.02		\$150.86 \$148.97			\$164.10 \$162.05		\$150.35 \$148.48	\$153.10 \$150.97	\$155.01 \$152.91
K-5 6-8	950 200	\$147.16 \$173.89	\$139.40 \$164.76	\$146.02 \$172.81	\$159.51 \$175.00	\$148.97 \$175.00	\$143.88 \$142.08 \$167.87	\$161.18 \$158.88 \$175.00	\$162.05 \$175.00	\$163.51 \$161.44 \$175.00	\$148.48 \$175.00	\$150.97 \$175.00	\$152.91 \$175.00
K-5 6-8 6-8	950 200 350	\$147.16 \$173.89 \$168.02	\$139.40 \$164.76 \$159.18	\$146.02 \$172.81 \$166.91	\$159.51 \$175.00 \$175.00	\$148.97 \$175.00 \$170.08	\$143.88 \$142.08 \$167.87 \$162.21	\$161.18 \$158.88 \$175.00 \$175.00	\$162.05 \$175.00 \$175.00	\$163.51 \$161.44 \$175.00 \$175.00	\$148.48 \$175.00 \$169.49	\$150.97 \$175.00 \$171.16	\$152.91 \$175.00 \$174.86
K-5 6-8 6-8 6-8	950 200 350 550	\$147.16 \$173.89 \$168.02 \$162.86	\$139.40 \$164.76 \$159.18 \$154.28	\$146.02 \$172.81 \$166.91 \$161.71	\$159.51 \$175.00 \$175.00 \$175.00	\$148.97 \$175.00 \$170.08 \$164.86	\$143.88 \$142.08 \$167.87 \$162.21 \$157.23	\$161.18 \$158.88 \$175.00 \$175.00 \$175.00	\$162.05 \$175.00 \$175.00 \$175.00	\$163.51 \$161.44 \$175.00 \$175.00 \$175.00	\$148.48 \$175.00 \$169.49 \$164.30	\$150.97 \$175.00 \$171.16 \$165.73	\$152.91 \$175.00 \$174.86 \$169.37
K-5 6-8 6-8 6-8	950 200 350 550 750	\$147.16 \$173.89 \$168.02 \$162.86 \$157.42	\$139.40 \$164.76 \$159.18 \$154.28 \$149.12	\$146.02 \$172.81 \$166.91 \$161.71 \$156.23	\$159.51 \$175.00 \$175.00 \$175.00 \$175.00	\$148.97 \$175.00 \$170.08 \$164.86 \$159.36	\$143.88 \$142.08 \$167.87 \$162.21 \$157.23 \$151.99	\$161.18 \$158.88 \$175.00 \$175.00 \$175.00 \$169.42	\$162.05 \$175.00 \$175.00 \$175.00 \$173.36	\$163.51 \$161.44 \$175.00 \$175.00 \$175.00 \$172.12	\$148.48 \$175.00 \$169.49 \$164.30 \$158.83	\$150.97 \$175.00 \$171.16 \$165.73 \$160.02	\$152.91 \$175.00 \$174.86 \$169.37 \$163.60
K-5 6-8 6-8 6-8 6-8 6-8	950 200 350 550 750 950	\$147.16 \$173.89 \$168.02 \$162.86 \$157.42 \$154.00	\$139.40 \$164.76 \$159.18 \$154.28 \$149.12 \$145.87	\$146.02 \$172.81 \$166.91 \$161.71 \$156.23 \$152.74	\$159.51 \$175.00 \$175.00 \$175.00 \$170.59 \$166.84	\$148.97 \$175.00 \$170.08 \$164.86 \$159.36 \$155.90	\$143.88 \$142.08 \$167.87 \$162.21 \$157.23 \$151.99 \$148.70	\$161.18 \$158.88 \$175.00 \$175.00 \$175.00 \$169.42 \$165.47	\$162.05 \$175.00 \$175.00 \$175.00 \$173.36 \$169.60	\$163.51 \$161.44 \$175.00 \$175.00 \$175.00 \$172.12 \$168.37	\$148.48 \$175.00 \$169.49 \$164.30 \$158.83 \$155.41	\$150.97 \$175.00 \$171.16 \$165.73 \$160.02 \$156.35	\$152.91 \$175.00 \$174.86 \$169.37 \$163.60 \$159.91
K-5 6-8 6-8 6-8	950 200 350 550 750	\$147.16 \$173.89 \$168.02 \$162.86 \$157.42 \$154.00 \$175.00	\$139.40 \$164.76 \$159.18 \$154.28 \$149.12 \$145.87 \$167.59	\$146.02 \$172.81 \$166.91 \$161.71 \$156.23 \$152.74 \$175.00	\$159.51 \$175.00 \$175.00 \$175.00 \$175.00 \$170.59 \$166.84 \$175.00	\$148.97 \$175.00 \$170.08 \$164.86 \$159.36 \$155.90 \$175.00	\$143.88 \$142.08 \$167.87 \$162.21 \$157.23 \$151.99 \$148.70 \$170.85	\$161.18 \$158.88 \$175.00 \$175.00 \$175.00 \$169.42 \$165.47 \$175.00	\$162.05 \$175.00 \$175.00 \$175.00 \$173.36 \$169.60 \$175.00	\$163.51 \$161.44 \$175.00 \$175.00 \$175.00 \$172.12 \$168.37 \$175.00	\$148.48 \$175.00 \$169.49 \$164.30 \$158.83 \$155.41 \$175.00	\$150.97 \$175.00 \$171.16 \$165.73 \$160.02 \$156.35 \$175.00	\$152.91 \$175.00 \$174.86 \$169.37 \$163.60 \$159.91 \$175.00
K-5 6-8 6-8 6-8 6-8 6-8 9-12	950 200 350 550 750 950 250	\$147.16 \$173.89 \$168.02 \$162.86 \$157.42 \$154.00	\$139.40 \$164.76 \$159.18 \$154.28 \$149.12 \$145.87	\$146.02 \$172.81 \$166.91 \$161.71 \$156.23 \$152.74	\$159.51 \$175.00 \$175.00 \$175.00 \$170.59 \$166.84 \$175.00 \$175.00	\$148.97 \$175.00 \$170.08 \$164.86 \$159.36 \$155.90	\$143.88 \$142.08 \$167.87 \$162.21 \$157.23 \$151.99 \$148.70	\$161.18 \$158.88 \$175.00 \$175.00 \$175.00 \$169.42 \$165.47	\$162.05 \$175.00 \$175.00 \$175.00 \$173.36 \$169.60	\$163.51 \$161.44 \$175.00 \$175.00 \$175.00 \$172.12 \$168.37	\$148.48 \$175.00 \$169.49 \$164.30 \$158.83 \$155.41	\$150.97 \$175.00 \$171.16 \$165.73 \$160.02 \$156.35	\$152.91 \$175.00 \$174.86 \$169.37 \$163.60 \$159.91
K-5 6-8 6-8 6-8 6-8 9-12 9-12	950 200 350 550 750 950 250 500	\$147.16 \$173.89 \$168.02 \$162.86 \$157.42 \$154.00 \$175.00 \$166.78	\$139.40 \$164.76 \$159.18 \$154.28 \$149.12 \$145.87 \$167.59 \$157.99	\$146.02 \$172.81 \$166.91 \$161.71 \$156.23 \$152.74 \$175.00 \$165.58	\$159.51 \$175.00 \$175.00 \$175.00 \$170.59 \$166.84 \$175.00 \$175.00 \$175.00	\$148.97 \$175.00 \$170.08 \$164.86 \$159.36 \$155.90 \$175.00 \$168.82	\$143.88 \$142.08 \$167.87 \$162.21 \$157.23 \$151.99 \$148.70 \$170.85 \$161.01	\$161.18 \$158.88 \$175.00 \$175.00 \$175.00 \$169.42 \$165.47 \$175.00 \$175.00	\$162.05 \$175.00 \$175.00 \$175.00 \$173.36 \$169.60 \$175.00 \$175.00	\$163.51 \$161.44 \$175.00 \$175.00 \$175.00 \$172.12 \$168.37 \$175.00 \$175.00	\$148.48 \$175.00 \$169.49 \$164.30 \$158.83 \$155.41 \$175.00 \$168.26	\$150.97 \$175.00 \$171.16 \$165.73 \$160.02 \$156.35 \$175.00 \$169.86	\$152.91 \$175.00 \$174.86 \$169.37 \$163.60 \$159.91 \$175.00 \$173.42
K-5 6-8 6-8 6-8 6-8 9-12 9-12 9-12 9-12 9-12 9-12	950 200 350 550 750 950 250 500 1000 1500 2000	\$147.16 \$173.89 \$168.02 \$162.86 \$157.42 \$154.00 \$175.00 \$166.78 \$163.35 \$158.57 \$155.79	\$139.40 \$164.76 \$159.18 \$154.28 \$149.12 \$145.87 \$167.59 \$157.99 \$157.99 \$154.80 \$150.26 \$147.61	\$146.02 \$172.81 \$166.91 \$161.71 \$156.23 \$152.74 \$175.00 \$165.58 \$162.49 \$157.67 \$154.82	\$159.51 \$175.00 \$175.00 \$170.59 \$166.84 \$175.00 \$175.00 \$175.00 \$175.00 \$172.63 \$169.56	\$148.97 \$175.00 \$170.08 \$164.86 \$159.36 \$155.90 \$175.00 \$168.82 \$165.34 \$160.51 \$157.70	\$143.88 \$142.08 \$167.87 \$162.21 \$157.23 \$151.99 \$148.70 \$170.85 \$161.01 \$157.69 \$153.08 \$150.40	\$161.18 \$158.88 \$175.00 \$175.00 \$175.00 \$169.42 \$165.47 \$175.00 \$175.00 \$175.00 \$171.53 \$168.27	\$162.05 \$175.00 \$175.00 \$175.00 \$173.36 \$169.60 \$175.00 \$175.00 \$175.00 \$174.59 \$171.54	\$163.51 \$161.44 \$175.00 \$175.00 \$175.00 \$172.12 \$168.37 \$175.00 \$175.00 \$175.00 \$175.00 \$173.46 \$170.41	\$148.48 \$175.00 \$169.49 \$164.30 \$158.83 \$155.41 \$175.00 \$168.26 \$164.73 \$159.92 \$157.14	\$150.97 \$175.00 \$171.16 \$165.73 \$160.02 \$156.35 \$175.00 \$169.86 \$166.94 \$161.91 \$158.89	\$152.91 \$175.00 \$174.86 \$169.37 \$163.60 \$159.91 \$175.00 \$173.42 \$170.33 \$165.26 \$162.22
K-5 6-8 6-8 6-8 6-8 9-12 9-12 9-12 9-12 9-12 9-12	950 200 350 550 750 950 250 500 1000 1500 2000 2500	\$147.16 \$173.89 \$168.02 \$162.86 \$157.42 \$154.00 \$156.78 \$163.35 \$158.57 \$155.79 \$155.79	\$139.40 \$164.76 \$159.18 \$154.28 \$149.12 \$145.87 \$167.59 \$157.99 \$157.99 \$154.80 \$150.26 \$147.61 \$145.18	\$146.02 \$172.81 \$166.91 \$156.23 \$152.74 \$175.00 \$165.58 \$162.49 \$157.67 \$154.82 \$152.19	\$159.51 \$175.00 \$175.00 \$170.59 \$166.84 \$175.00 \$175.00 \$175.00 \$175.00 \$172.63 \$169.56 \$166.74	\$148.97 \$175.00 \$170.08 \$164.86 \$159.36 \$155.90 \$168.82 \$165.34 \$160.51 \$157.70 \$155.12	\$143.88 \$142.08 \$167.87 \$162.21 \$157.23 \$151.99 \$148.70 \$170.85 \$161.01 \$157.69 \$153.08 \$150.40 \$147.95	\$161.18 \$158.88 \$175.00 \$175.00 \$175.00 \$169.42 \$165.47 \$175.00 \$175.00 \$175.00 \$175.00 \$175.00 \$171.53 \$168.27 \$165.25	\$162.05 \$175.00 \$175.00 \$175.00 \$173.36 \$169.60 \$175.00 \$175.00 \$175.00 \$174.59 \$171.54 \$168.74	\$163.51 \$161.44 \$175.00 \$175.00 \$175.00 \$175.00 \$172.12 \$168.37 \$175.00 \$175.00 \$175.00 \$175.00 \$173.46 \$170.41 \$167.61	\$148.48 \$175.00 \$169.49 \$164.30 \$158.83 \$155.41 \$175.00 \$168.26 \$164.73 \$159.92 \$157.14 \$154.59	\$150.97 \$175.00 \$171.16 \$165.73 \$160.02 \$156.35 \$175.00 \$169.86 \$166.94 \$161.91 \$158.89 \$156.09	\$152.91 \$175.00 \$174.86 \$169.37 \$163.60 \$159.91 \$175.00 \$173.42 \$170.33 \$165.26 \$162.22 \$159.43
K-5 6-8 6-8 6-8 6-8 9-12 9-12 9-12 9-12 9-12 9-12	950 200 350 550 750 950 250 500 1000 1500 2000	\$147.16 \$173.89 \$168.02 \$162.86 \$157.42 \$154.00 \$175.00 \$166.78 \$163.35 \$158.57 \$155.79	\$139.40 \$164.76 \$159.18 \$154.28 \$149.12 \$145.87 \$167.59 \$157.99 \$157.99 \$154.80 \$150.26 \$147.61	\$146.02 \$172.81 \$166.91 \$161.71 \$156.23 \$152.74 \$175.00 \$165.58 \$162.49 \$157.67 \$154.82	\$159.51 \$175.00 \$175.00 \$176.09 \$166.84 \$175.00 \$175.00 \$175.00 \$172.63 \$169.56 \$166.74 \$168.32	\$148.97 \$175.00 \$170.08 \$164.86 \$159.36 \$155.90 \$175.00 \$168.82 \$165.34 \$160.51 \$157.70	\$143.88 \$142.08 \$167.87 \$162.21 \$157.23 \$151.99 \$148.70 \$170.85 \$161.01 \$157.69 \$153.08 \$150.40	\$161.18 \$158.88 \$175.00 \$175.00 \$175.00 \$169.42 \$165.47 \$175.00 \$175.00 \$175.00 \$171.53 \$168.27	\$162.05 \$175.00 \$175.00 \$175.00 \$173.36 \$169.60 \$175.00 \$175.00 \$175.00 \$174.59 \$171.54	\$163.51 \$161.44 \$175.00 \$175.00 \$175.00 \$172.12 \$168.37 \$175.00 \$175.00 \$175.00 \$175.00 \$173.46 \$170.41	\$148.48 \$175.00 \$169.49 \$164.30 \$158.83 \$155.41 \$175.00 \$168.26 \$164.73 \$159.92 \$157.14	\$150.97 \$175.00 \$171.16 \$165.73 \$160.02 \$156.35 \$175.00 \$169.86 \$166.94 \$161.91 \$158.89	\$152.91 \$175.00 \$174.86 \$169.37 \$163.60 \$159.91 \$175.00 \$173.42 \$170.33 \$165.26 \$162.22

	Operations & Maintenance
≻ 662	Total number of buildings inspected from 7/1/10 to 6/30/11.
> 23	Special investigations (complaints, district special requests, demolition analysis, simultaneous inspections held jointly with other state agencies, etc.)









			ures (In I	rtnership	i unu
		Expendit		Donars)	
	INTERMEDIATE		ACADEMIC FACILITIES	PARTNERSHIP	
PROGRAM	REPAIR	TRANSITIONAL	CATASTROPHIC	TOTALS	TOTAL EXPENDITURES
FY2005					
FY2006	14.823.794	15.791.117			30.614.912
FY2007	11.389.313	54,035,149		17,631,819	83.056.281
FY2008	1,866,846	12,532,629	135,326	90,460,859	104,995,661
FY2009		3,641,105	216,327	118,688,682	122,546,114
FY2010			1,853,136	111,508,049	113,361,185
FY2011			77,425	120,734,428	120,811,853
FY2012 EST			166,642	100,000,000	100,166,642
FY2013 EST				95,000,000	95,000,000
FY2014 EST				80,000,000	80,000,000
FY2015 EST				35,000,000	35,000,000
FY2016 EST				7,009,518	7,009,518
TOTAL	28,079,953	86,000,000	2,448,856	776,033,357	892,562,166

Edu	Educational Facilities Partnership Fund								
	Revenue (In Dollars)								
	FUND TRANSFERS								
PROGRAM	GENERAL REVENUE	BONDED DEBT ASSISTANCE (JAA)	TOTAL OTHER						
FY2005			20,000,000	20,000,000					
FY2006			52,442,524	52,442,524					
FY2007	35,000,000	5,211,326	48,960,424	89,171,750					
FY2008	35,000,000	9,634,873	456,497,052	501,131,925					
FY2009	35,000,000	14,140,709	-	49,140,709					
FY2010	33,633,641	18,163,282	(17,301,487)	34,495,436					
FY2011	34,828,951	20,391,765	-	55,220,716					
FY2012 EST	34,828,951	22,620,248	-	57,449,199					
FY2013 EST FY2014 EST	4,828,951	24,848,731	-	59,677,682					
FY2015 EST FY2016 EST									
TOTAL	243,120,494	115,010,934	560,598,513	918,729,941					
s of July 12, 2011									

